

Hong Kong Public Opinion Program of Hong Kong Public Opinion Research Institute

PopPanel Research Report No. 22 cum Community Democracy Project Research Report No. 19 cum Community Health Project Research Report No. 15

Survey Date: 12 to 18 May 2020

Release Date: 19 May 2020

Copyright of this report was generated by the Hong Kong Public Opinion Program (HKPOP) and opened to the world. HKPOP proactively promotes open data, open technology and the free flow of ideas, knowledge and information. The predecessor of HKPOP was the Public Opinion Programme at The University of Hong Kong (HKUPOP). "POP" in this publication may refer to HKPOP or HKUPOP as the case may be.

Research Background

Initiated by the Hong Kong Public Opinion Research Institute (HKPORI), the "Community Integration through Cooperation and Democracy, CICD" Project (or the "Community Democracy Project") aims to provide a means for Hongkongers to re-integrate ourselves through mutual respect, rational deliberations, civilized discussions, personal empathy, social integration, and when needed, resolution of conflicts through democratic means. It is the rebuilding of our Hong Kong society starting from the community level following the spirit of science and democracy. For details, please visit: https://www.pori.hk/cicd.

The surveys of Community Democracy (CD) Project officially started on 3 January 2020, targeting members of "HKPOP Panel" established by HKPORI in July 2019, including "Hong Kong People Representative Panel" (Probability-based Panel) and "Hong Kong People Volunteer Panel" (Non-probability-based Panel). This report also represents Report No. 22 under HKPOP Panel survey series, as well as Report No. 19 under the CD Project survey series. Since CD Project aims to gauge the opinions of members in different communities, HKPORI needs to continuously recruit new panel members and map their profile with their respective constituency areas to form "HKPOP Community Panel" including "Community Representative Panel" and "Community Volunteer Panel" first, and then conduct the research.

In view of the outbreak of Novel Coronavirus (also known as "Wuhan Pneumonia") in late January 2020, HKPOP kick-started the "Community Democracy Project: Community Health Module" or "Community Health Project" using a PopPanel survey design to study the public's views on the epidemic and the Government's relevant polices using small communities such as housing estates as the unit of analysis. The survey covers people's views on their perceived chance of contracting pneumonia, appraisal on the government's handling of the disease, impacts of the border closure, calls for strike by frontline medical staff, community outbreak, work-from-home arrangement, immigration controls, general use of face masks as well as the government's implementation of relevant policies. This is the Report No. 15 under the Community Health Project survey series. The special feature of the Community Health Project is the lowering of respondents' age bracket to 12 years old, in order to obtain more comprehensive samples.

HKPOP sent out emails to all panel members at the beginning of the survey, inviting them to fill in the questionnaire at the designated online platform. Members were allowed to make repeated submissions, while only the last submission of each individual member would be used for analysis.

Contact Information

Herewith the contact information of this Community Health survey:

Table 1: Detailed Contact Information

Survey method	Online survey	
Target population	HKPOP Panel samples, namely	Hong Kong People Representative
	Panel (Probability-based Panel)	and Hong Kong People Volunteer
	Panel (Non-probability-based Pan	el)
Weighting method	The figures are rim-weighted acco	ording to 1) gender-age distribution of
	Hong Kong population and by	District Councils population figures
	from Census and Statistics Depa	rtment; 2) Voting results of District
		tion and Electoral Office; 3) rating
	distribution of Chief Executive from	om regular tracking surveys.
Date of survey	May 12, 3pm – May 18, 3pm	
Total sample size	Probability-based Panel: 858	Non-probability-based Panel: 8,770
Response rate	Probability-based Panel: 10.9%	Non-probability-based Panel: 13.2%
Sampling error [1]	Sampling error of percentages at	Sampling error of percentages at
	+/-3% at 95% confidence level	+/-1% at 95% confidence level

^[1] All error figures in this release are calculated at 95% confidence level. "95% confidence level" means that if we were to repeat a certain survey 100 times with different random samples, we would expect 95 times having the population parameter within the respective error margins calculated. Because of sampling errors, when quoting percentages, journalists should refrain from reporting decimal places, whereas one decimal place can be used when quoting rating figures.

PopPanel Composition

Regarding data collection, survey data from both the Hong Kong People Representative Panel and Hong Kong People Volunteer Panel were collected in the form of online questionnaire.

Among them, the Hong Kong People Representative Panel comes from members of the "HKPOP Panel" recruited in regular random telephone surveys. HKPOP uses "HKPOP Panel" as a framework for conducting surveys for different research projects, any eligible family member in the household may be invited to participate in a specific research.

Meanwhile, members of the Hong Kong People Volunteer Panel are recruited online. Citizens only need to self-register in HKPORI website to participate in online questionnaires.

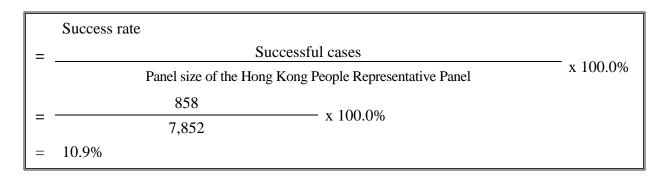
All panel data collected will be adjusted using rim-weighting, to minimize the effects of self-selection bias or participation bias. Details are documented in the Weighting Procedure section.

Response Rate

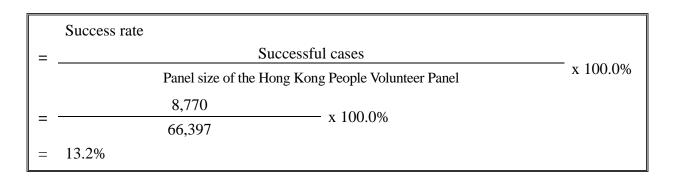
HKPOP adopts a set of contact definition in compliance with most international standards. Historically, the social research community in Hong Kong has developed its own set of contact rates, cooperation rates, response rates, and so on. HKPOP normally reports the "success rate" for online surveys.

The calculation of the success rates in this study refers to the following tables.

<u>Table 2: Calculation of success rate of the Hong Kong People Representative Panel (by HKPOP definition)</u>



<u>Table 3: Calculation of success rate of the Hong Kong People Volunteer Panel (by HKPOP definition)</u>



4

Weighting Procedure

HKPOP has continuously adopted and enhanced its weighting method over the past few decades. For this survey, HKPOP adopts a "18 by 3 by 10" weighting procedure involving three one-way variables, namely, district (18 cells), voting record (3 cells) and rating of Chief Executive (13 cells). Basically, the raw data of practically all random telephone surveys conducted by HKPOP are rim-weighted by the figures obtained from the Hong Kong Census and Statistics Department and/or Registration and Electoral Office so that the marginal distribution of the sample in terms of district and voting record would match with that of the general population. The marginal distribution of the sample in terms of "rating of Chief Executive" would match that of the general population in HKPOP's regular tracking surveys. This rim-weighting method (sometimes called raking) is found to be the most practicable method in processing HKPOP's survey data.

Specifically, the districts used for weighting are as follows:

- Central and Western
- Wan Chai
- Eastern
- Southern
- Yau Tsim Mong
- Sham Shui Po
- Kowloon City
- Wong Tai Sin
- Kwun Tong
- Tsuen Wan
- Tuen Mun
- Yuen Long
- North
- Tai Po
- Sai Kung
- Sha Tin
- Kwai Tsing
- Islands

The voting records used for weighting are as follows:

- Candidates of pro-democracy camp
- Candidates of non-pro-democracy camp
- Did not vote / blank/void vote

The "rating of Chief Executive" groupings used for weighting are as follows:

- 0 mark
- 1-9 mark(s)
- 10-19 marks
- 20-29 marks
- 30-39 marks
- 40-49 marks
- 50 marks
- 51-60 marks
- 61-70 marks
- 71-80 marks
- 81-90 marks
- 91-99 marks
- 100 marks

Quantitative Analysis Results

Results of the quantitative analyses of this Community Health survey are as follows:

Table 4: Q1 Survey results, by panel type; Survey period: 12–18/5/2020

	Hong Kong Peop	le Representative	Panel (Base=857)	Hong Kong People Volunteer Panel (Base=8,729)			
Opinion Question*	Don't know / hard to say	Try to predict	Average	Don't know / hard to say	Try to predict	Average	
Q1 What do you think is your chance of being infected with novel coronavirus pneumonia, also known as Wuhan pneumonia, in the coming one month?	28%	72%	16%	21%	79%	16%	

^{*} Answer options included: 0-10 rating scale, others and don't know / hard to say

Chart 1: Q1 Combined charts, by panel type

People appraisal of chance of being infected with novel coronavirus pneumonia

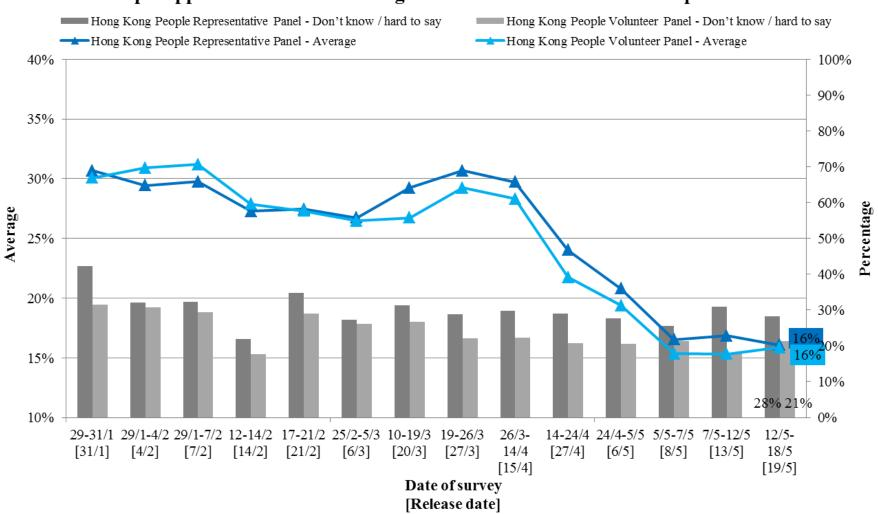


Table 5: Q2 Survey results, by panel type; Survey period: 12–18/5/2020

Oninian Overtion*	Hong Kong	People Repres	sentative Panel	(Base=856)	Hong Kong People Volunteer Panel (Base=8,762)			
Opinion Question*	Satisfied	Half-half	Dissatisfied	Mean	Satisfied	Half-half	Dissatisfied	Mean
Q2 How satisfied or dissatisfied are you with the government's performance in handling novel coronavirus pneumonia?	41%	8%	50%	2.6	31%	9%	60%	2.4

^{*} Answer options included: very much satisfied, somewhat satisfied, half-half, somewhat dissatisfied, very much dissatisfied and don't know / hard to say

Chart 2: Q2 Combined charts, by panel type

People appraisal of Government's performance in handling novel coronavirus pneumonia

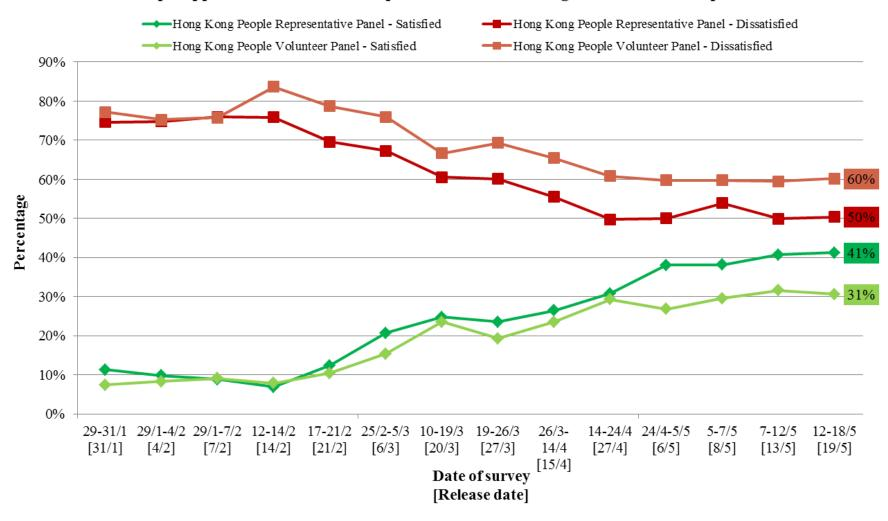


Table 6: Q3 Survey results, by panel type; Survey period: 12–18/5/2020

	Hong Kong	People Repres	sentative Panel	(Base=858)	Hong Kong People Volunteer Panel (Base=8,767)				
Opinion Question*	Confident	Half-half	Not confident	Mean	Confident	Half-half	Not confident	Mean	
Q3 The government has just announced the distribution of reusable CuMask, but it immediately led to many queries. Overall speaking, how confident are you in the effectiveness of CuMask?	39%	13%	46%	2.6	30%	9%	58%	2.3	

^{*} Answer options included: very confident, quite confident, half-half, not quite confident, not confident at all and don't know / hard to say

Appendix

Appendix 1: Demographic profile of respondents

Gender: Hong Kong People Representative Panel

Hong Kong People Volunteer Panel

	Ra	w sample	Weig	Weighted sample		Raw sample		ted sample
	Freq	%	Freq	%	Freq	%	Freq	%
Male	497	57.9%	404	47.1%	3,793	43.2%	4,136	47.2%
Female	361	42.1%	454	52.9%	4,977	56.8%	4,634	52.8%
Total	858	100.0%	858	100.0%	8,770	100.0%	8,770	100.0%

Age:

	Raw sample		Weig	Weighted sample		sample	Weighted sample	
	Freq	%	Freq	%	Freq	%	Freq	%
12 - 29	87	10.2%	172	20.2%	1,287	14.7%	1,765	20.2%
30 - 39	171	20.0%	133	15.6%	2,265	25.9%	1,367	15.6%
40 - 49	181	21.2%	140	16.3%	2,427	27.8%	1,429	16.3%
50 - 59	237	27.8%	159	18.6%	1,931	22.1%	1,627	18.6%
60 or above	178	20.8%	250	29.2%	834	9.5%	2,557	29.2%
Total	854	100.0%	854	100.0%	8,744	100.0%	8,744	100.0%
Missing case(s)	0	0%	0	0%	26		26	

Education attainment:

	Raw sample		Weig	Weighted sample		Raw sample		ted sample
	Freq	%	Freq	%	Freq	%	Freq	%
Primary or below	3	0.3%	7	0.8%	14	0.2%	6	0.1%
Secondary	210	24.5%	216	25.2%	1,336	15.2%	1,408	16.1%
Tertiary or above	645	75.2%	635	74.0%	7,413	84.6%	7,339	83.8%
Total	858	100.0%	858	100.0%	8,763	100.0%	8,753	100.0%
Missing case(s)	0	0%	0	0%	7		17	

Occupation:

	Raw sample		Weigl	Weighted sample		sample	Weighted sample	
	Freq	%	Freq	%	Freq	%	Freq	%
Administrators and professionals	322	37.7%	252	30.1%	3,676	42.0%	3,254	37.2%
Clerks and service workers	199	23.3%	198	23.7%	2,468	28.2%	1,809	20.7%
Workers	22	2.6%	18	2.1%	147	1.7%	161	1.8%
Students	21	2.5%	54	6.5%	313	3.6%	774	8.8%
Home-makers / housewives	56	6.6%	43	5.2%	492	5.6%	304	3.5%
Others	234	27.4%	271	32.4%	1,648	18.8%	2,442	27.9%
Total	854	100.0%	835	100.0%	8,744	100.0%	8,744	100.0%
Missing case(s)	4		23		26		26	

District:

	Ra	w sample	Weigl	nted sample	Raw	sample	Weigh	ted sample
	Freq	%	Freq	%	Freq	%	Freq	%
Central & Western	24	2.8%	28	3.3%	310	3.5%	288	3.3%
Wan Chai	18	2.1%	21	2.5%	219	2.5%	215	2.5%
Eastern	97	11.3%	63	7.4%	791	9.0%	646	7.4%
Southern	31	3.6%	31	3.6%	339	3.9%	312	3.6%
Yau Tsim Mong	32	3.7%	38	4.4%	344	3.9%	387	4.4%
Sham Shui Po	37	4.3%	48	5.5%	442	5.0%	486	5.5%
Kowloon City	57	6.6%	48	5.6%	465	5.3%	494	5.6%
Wong Tai Sin	38	4.4%	49	5.7%	439	5.0%	497	5.7%
Kwun Tong	71	8.3%	80	9.3%	632	7.2%	827	9.4%
Tsuen Wan	40	4.7%	58	6.8%	439	5.0%	595	6.8%
Tuen Mun	52	6.1%	36	4.2%	584	6.7%	368	4.2%
Yuen Long	74	8.6%	57	6.7%	609	6.9%	585	6.7%
North	18	2.1%	74	8.6%	304	3.5%	755	8.6%
Tai Po	45	5.2%	36	4.2%	431	4.9%	366	4.2%
Sai Kung	64	7.5%	35	4.1%	754	8.6%	363	4.1%
Sha Tin	96	11.2%	80	9.3%	992	11.3%	813	9.3%
Kwai Tsing	50	5.8%	55	6.4%	500	5.7%	558	6.4%
Islands	14	1.6%	21	2.5%	176	2.0%	216	2.5%
Total	858	100.0%	858	100.0%	8,770	100.0%	8,770	100.0%

(Only for respondents aged 18 or above or refuse to answer age) Are you a registered voter:

	Ra	w sample	Weig	Weighted sample		Raw sample		ted sample
	Freq	%	Freq	%	Freq	%	Freq	%
Yes	838	97.8%	765	89.3%	8,614	98.6%	7,653	87.6%
No	19	2.2%	92	10.7%	126	1.4%	1,087	12.4%
Total	857	100.0%	857	100.0%	8,740	100.0%	8,740	100.0%

(Only for respondents aged 18 or above or refuse to answer age) Political inclination:

	Rav	w sample	Weig	hted sample	Raw	sample	Weigh	ted sample
	Freq	%	Freq	%	Freq	%	Freq	%
Pro-democracy camp	406	47.4%	235	27.4%	4,573	52.4%	2,273	26.1%
Pro-establishment camp	27	3.2%	72	8.3%	40	0.5%	643	7.4%
Localist	202	23.6%	90	10.5%	3,086	35.4%	1,466	16.8%
Centrist	63	7.4%	89	10.4%	257	2.9%	1,199	13.8%
Others	7	0.8%	4	0.5%	90	1.0%	119	1.4%
No political inclination /								
politically neutral / don't belong	137	16.0%	329	38.3%	539	6.2%	2,674	30.7%
to any camp								
Don't know / hard to say	15	1.8%	39	4.6%	139	1.6%	345	4.0%
Total	857	100.0%	857	100.0%	8,724	100.0%	8,718	100.0%
Missing case(s)	0		0		16		22	

(Only for respondents aged 18 or above or refuse to answer age) Voted political camp:

	Raw sample		Weigl	nted sample	Raw	sample	Weigh	ted sample
	Freq	%	Freq	%	Freq	%	Freq	%
Democratic	688	80.3%	225	26.2%	8,108	92.8%	2,291	26.2%
Non-democratic	81	9.5%	310	36.1%	152	1.7%	2,453	28.1%
Did not vote / blank vote / void vote / don't know / hard to say / refuse to answer	69	8.1%	231	26.9%	354	4.1%	2,908	33.3%
Not a registered voter	19	2.2%	92	10.7%	126	1.4%	1,087	12.4%
Total	857	100.0%	857	100.0%	8,740	100.0%	8,740	100.0%

Appendix 2: Contact Information

	Hong Kong People Representative Panel	Hong Kong People Volunteer Panel
Total valid samples	858	8,770
Survey period	12-18/5/2020	12-18/5/2020
Success rate	10.9%	13.2%
Questionnaires sent out	7,852	66,397
Questionnaires received	951	9,735
Ineligible samples	1	142
Invalid samples	76	669
Incomplete samples	16	154
Standard error	1.7%	0.5%
Sampling error	3.3%	1.0%

Appendix 3: Quantitative analyses, by panel groups

Q1. What do you think is your char	nce of being	Но	ong Kong People	Representative	Panel	H	ong Kong Peopl	e Volunteer Pa	nel
	infected with the Coronavirus disease, also known as Wuhan pneumonia, in the coming one month?		Frequencies		entages e=858)	Frequencies		Percentages (Base=8,746)	
Certainly not		142		16.5%		1,610		18.4%	
10% chance		250		29.1%		2,790		31.9%	
20% chance	Small chance	55	} 523	6.5%	} _{61.0%}	1,027	} _{5,984}	11.7%	} _{68.4%}
30% chance	,	65	,	7.6%	,	452	,	5.2%	,
40% chance		11		1.3%		105		1.2%	
50% chance		48		5.6%		572		6.5%	
60% chance		2		0.3%		65		0.7%	
70% chance		8		1.0%		81		0.9%	
80% chance	Large chance	2	} 14	0.2%	} 1.6%	19	} 174	0.2%	} 2.0%
90% chance	,	0	,	0%	,	4	,	0.1%	,
100% chance (Certainly will)		2		0.2%		5		0.1%	
Others			30	3.	.5%	1	58	1.3	8%
Don't know / hard to say			243	28	3.3%	1,	859	21.	.3%
Total			858	100	0.0%	8,	746	100	0.0%
Mean				16	5.1%			15.	.9%
Standard error of mean				0.	.7%			0.:	2%
Median				10	0.0%			10.	.0%
Refuse to answer					<1			2	24

Q2. How satisfied or dissatisfied are yo	ou with the	Hong	Kong People I	Representative	Panel	Но	ong Kong Peopl	e Volunteer Pa	nel
government's performance in handling	novel	Emagu	-maiaa	Percentages		Emagas	an ai a a	Perce	ntages
coronavirus pneumonia?		Frequencies		(Base=858)		Frequencies		(Base=8,769)	
Very much satisfied	Satisfied	114	}353	13.3%	}41.2%	1,255	}2,681	14.3%	120.6%
Somewhat satisfied	Sausticu	239 27.9%	1,426	16.3%	}30.6%				
Half-half		6	7	7.8%		8	10	9.2%	
Somewhat dissatisfied	Dissatisfied	67	}431	7.8%	}50.3%	1,029	}5,276	11.7%	}60.2%
Very much dissatisfied	Dissatisfied	365	7731	42.6%	J30.370	4,247	13,270	48.4%	J00.270
Don't know / hard to say		(5	0.6%		2		0.0%	
Total		85	58	100	0.0%	8,769		100.0%	
Mean values				2	2.6			2.4	
Standard error of mean				C).1			<0.1	
Median				2	2.0	,		2.0	
Refuse to answer				<1					1
Net value (Satisfied- Dissatisfied)				-9.	.1%			-29	.6%

Q3. The government has just anno	ounced the	Hong	g Kong People I	Representative	Panel	Н	ong Kong Peopl	le Volunteer Pa	nnel	
distribution of reusable CuMask, b	but it immediately			Percentages				Perce	entages	
led to many queries. Overall speaking, how confident		Frequencies		(Base=858)		Frequencies		(Base=8,770)		
are you in the effectiveness of Cul	are you in the effectiveness of CuMask?			(Bust				Buse	0,770)	
Very confident	}Confident	110	1222	12.8%	129.70/	1,518	12 654	17.3%	120.20/	
Quite confident	Confident	222	}332	25.9%	9% }38.7%	1,136	}2,654	13.0%	}30.3%	
Half-half	f-half		112		13.1%		792		9.0%	
Not quite confident	Not confident	23	}398	2.7%	}46.3%	366	}5,075	4.2%	}57.9%	
Not confident at all	Mot confident	375	}390	43.7%	}40.3%	4,709	35,075	53.7%	}37.9%	
Don't know / hard to say		16		1.9%		248		2.8%		
Total		8	58	100.0%		8,770		100.0%		
Mean values				2.6				2.3		
Standard error of mean				().1			<	0.1	
Median				3.0				1	0.1	
Refuse to answer				0				 	0	
Net value (Confident- Not confid	dent)			-7.	.7%			-27	.6%	

Appendix 4: Sample count for each constituency (452 in total)

				Hong Kong People Representative	Hong Kong People Volunteer	
Rank	District Council	Code	Constituency	Panel	Panel	Total
1	Sha Tin	R04	City One	3	57	60
2	Sai Kung	Q09	Wai King	1	56	57
3	Eastern	C08	Heng Fa Chuen	4	51	55
4	Tsuen Wan	K04	Hoi Bun	5	47	52
4	Yuen Long	M35	Fairview Park	9	43	52
6	Kwun Tong	J27	Laguna City	7	44	51
7	Sai Kung	Q28	Wan Po North	4	46	50
8	Kowloon City	G07	Ho Man Tin	6	41	47
9	Sha Tin	R28	Ma On Shan Town Centre	4	41	45
9	Tuen Mun	L31	Prime View	5	40	45
11	Sha Tin	R29	Wu Kai Sha	6	38	44
12	Kwai Tsing	S24	Greenfield	3	40	43
12	Tsuen Wan	K05	Tsuen Wan West	10	33	43
14	Eastern	C01	Tai Koo Shing West	4	38	42
14	Tsuen Wan	K12	Tsuen Wan Rural	2	40	42
14	Kwun Tong	J28	King Tin	6	36	42
14	Eastern	C26	Kornhill	8	34	42
18	Sham Shui Po	F15	Mei Foo South	0	41	41
18	Sha Tin	R24	Chun Ma	5	36	41

				Hong Kong People Representative	Hong Kong People Volunteer	
Rank	District Council	Code	Constituency	Panel	Panel	Total
18	Kwun Tong	J40	To Tai	4	37	41
18	Tuen Mun	L07	Tsui Hing	2	39	41
18	Southern	D12	Chi Fu	4	37	41
18	Yuen Long	M27	Kingswood North	2	39	41
18	Sha Tin	R01	Sha Tin Town Centre	5	36	41
25	Sai Kung	Q13	O Tong	0	40	40
25	Wong Tai Sin	H24	Chi Choi	4	36	40
27	Sai Kung	Q19	Yan Ying	8	31	39
27	Sha Tin	R06	Wong Uk	6	33	39
27	Eastern	C02	Tai Koo Shing East	3	36	39
27	Sai Kung	Q29	Wan Po South	3	36	39
27	Tai Po	P16	Old Market & Serenity	7	32	39
32	Tuen Mun	L04	Siu Tsui	3	35	38
32	Kowloon City	G20	Whampoa West	3	35	38
32	Tsuen Wan	K08	Discovery Park	4	34	38
32	Tai Po	P18	Shuen Wan	3	35	38
32	Sha Tin	R23	Fo Tan	6	32	38
37	Eastern	C25	Nam Fung	5	32	37
37	Sai Kung	Q27	Kwan Po	4	33	37
37	Sha Tin	R38	Di Yee	3	34	37
37	Kowloon City	G08	Kadoorie	6	31	37

				Hong Kong People Representative	Hong Kong People Volunteer	
Rank	District Council	Code	Constituency	Panel	Panel	Total
37	Wong Tai Sin	H20	King Fu	4	33	37
42	Wong Tai Sin	H06	Lung Sing	2	34	36
42	Sai Kung	Q26	Nam On	3	33	36
42	Sha Tin	R20	Tai Wai	4	32	36
42	Yuen Long	M04	Yuen Lung	5	31	36
42	Sha Tin	R05	Yue Shing	4	32	36
47	Southern	D07	South Horizons West	4	31	35
47	Kwun Tong	J04	Lai Ching	3	32	35
47	Tsuen Wan	K13	Ting Sham	4	31	35
47	Tuen Mun	L01	Tuen Mun Town Centre	4	31	35
47	Southern	D06	South Horizons East	4	31	35
47	Tuen Mun	L02	Siu Chi	2	33	35
47	Sai Kung	Q21	Wan Hang	3	32	35
47	Sai Kung	Q10	Hoi Chun	3	32	35
47	Yuen Long	M06	Shui Pin	3	32	35
56	Sha Tin	R22	Sui Wo	3	31	34
56	Tai Po	P19	Sai Kung North	0	34	34
56	Eastern	C16	Braemar Hill	4	30	34
56	Yuen Long	M22	Kingswood South	5	29	34
56	Southern	D01	Aberdeen	3	31	34
56	Sha Tin	R32	Kam Ying	5	29	34

	_			Hong Kong People Representative	Hong Kong People Volunteer	
Rank	District Council	Code	Constituency	Panel	Panel	Total
56	Sha Tin	R39	Bik Woo	4	30	34
63	Sham Shui Po	F17	Mei Foo North	5	28	33
63	North	N07	Fanling South	2	31	33
63	Eastern	C17	Fortress Hill	6	27	33
63	Eastern	C04	Sai Wan Ho	2	31	33
63	Kwai Tsing	S23	Tsing Yi Estate	2	31	33
63	Tsuen Wan	K11	Ma Wan	0	33	33
63	Sha Tin	R37	Yu Yan	3	30	33
63	Kwai Tsing	S22	Wai Ying	4	29	33
71	Central & Western	A05	University	2	30	32
71	Sha Tin	R25	Hoi Nam	2	30	32
71	Yau Tsim Mong	E11	Tai Kok Tsui North	3	29	32
71	Kwun Tong	J30	Hiu Lai	7	25	32
75	Eastern	C19	Provident	4	27	31
75	Yuen Long	M37	Kam Tin	0	31	31
75	Kowloon City	G03	Ma Hang Chung	4	27	31
75	Tai Po	P12	San Fu	2	29	31
79	Eastern	C03	Lei King Wan	4	26	30
79	Sai Kung	Q20	Wai Yan	3	27	30
79	Sham Shui Po	F24	Yau Yat Tsuen	2	28	30
79	Tai Po	P10	Tai Po Kau	1	29	30

				Hong Kong People	Hong Kong People	
				Representative	Volunteer	
Rank	District Council	Code	Constituency	Panel	Panel	Total
79	Sai Kung	Q15	Kwong Ming	0	30	30
84	Islands	T04	Tung Chung South	2	27	29
84	Tsuen Wan	K10	Luk Yeung	0	29	29
84	Central & Western	A09	Belcher	1	28	29
84	Eastern	C10	Yan Lam	5	24	29
84	Tuen Mun	L14	Hanford	4	25	29
84	Sha Tin	R33	Yiu On	2	27	29
84	Tai Po	P09	Wang Fuk	2	27	29
84	Tsuen Wan	K15	Allway	2	27	29
92	Kowloon City	G19	Whampoa East	5	23	28
92	Yau Tsim Mong	E05	Charming	3	25	28
92	Sham Shui Po	F13	Lai Chi Kok Central	1	27	28
92	Southern	D03	Ap Lei Chau North	0	28	28
92	Kowloon City	G09	Prince	3	25	28
92	Sai Kung	Q16	Hong King	5	23	28
92	Sha Tin	R26	Chung On	4	24	28
99	Tsuen Wan	K14	Lai To	3	24	27
99	Tai Po	P17	Hong Lok Yuen	2	25	27
99	Sha Tin	R27	Kam To	1	26	27
99	Tai Po	P14	Po Nga	2	25	27
99	Sai Kung	Q18	Po Lam	1	26	27

				Hong Kong People Representative	Hong Kong People Volunteer	
Rank	District Council	Code	Constituency	Panel	Panel	Total
99	Yau Tsim Mong	E17	East Tsim Sha Tsui & King's Park	5	22	27
99	Kowloon City	G21	Hung Hom Bay	4	23	27
99	Yau Tsim Mong	E08	Olympic	1	26	27
99	Central & Western	A15	Water Street	2	25	27
99	Eastern	C24	Quarry Bay	2	25	27
99	Sai Kung	Q04	Hang Hau East	2	25	27
99	Eastern	C27	Kornhill Garden	1	26	27
111	Tuen Mun	L27	Siu Hong	2	24	26
111	Wan Chai	B05	Victoria Park	1	25	26
111	Eastern	C33	Tsui Tak	5	21	26
111	Islands	T07	Discovery Bay	0	26	26
111	Eastern	C06	Shau Kei Wan	4	22	26
111	Kwai Tsing	S21	On Ho	4	22	26
111	North	N01	Luen Wo Hui	1	25	26
111	Yau Tsim Mong	E04	Yau Ma Tei South	5	21	26
111	Islands	T05	Tung Chung Central	3	23	26
111	Southern	D17	Stanley & Shek O	0	26	26
111	Kwai Tsing	S18	Cho Yiu	1	25	26
111	Sai Kung	Q02	Pak Sha Wan	0	26	26
111	Kwun Tong	J32	Yuet Wah	2	24	26
111	Central & Western	A06	Kennedy Town & Mount Davis	3	23	26

				Hong Kong People Representative	Hong Kong People Volunteer	
Rank	District Council	Code	Constituency	Panel	Panel	Total
111	Kwai Tsing	S31	Cheung On	1	25	26
111	Kowloon City	G23	Ka Wai	5	21	26
111	Kwun Tong	J39	Lower Ngau Tau Kok Estate	3	23	26
111	Sha Tin	R17	Keng Hau	1	25	26
129	Sham Shui Po	F16	Mei Foo Central	0	25	25
129	Kwun Tong	J19	Lam Tin	2	23	25
129	Sham Shui Po	F02	Cheung Sha Wan	2	23	25
129	Tai Po	P13	Lam Tsuen Valley	6	19	25
129	Yuen Long	M09	Yuen Long Tung Tau	2	23	25
129	North	N06	Yan Shing	1	24	25
129	Kowloon City	G01	Ma Tau Wai	4	21	25
129	Sai Kung	Q05	Hang Hau West	3	22	25
129	Wong Tai Sin	H17	Ching Oi	2	23	25
129	Eastern	C22	Tanner	2	23	25
129	Tai Po	P06	Yee Fu	4	21	25
129	Sha Tin	R31	Fu Lung	3	22	25
129	Yau Tsim Mong	E14	Mong Kok East	1	24	25
129	Kwai Tsing	S28	Tsing Yi South	0	25	25
129	Sha Tin	R36	On Tai	1	24	25
129	Tai Po	P02	Chung Ting	2	23	25
129	Wong Tai Sin	H04	Fung Wong	0	25	25

				Hong Kong People Representative	Hong Kong People Volunteer	
Rank	District Council	Code	Constituency	Panel	Panel	Total
129	Islands	T10	Cheung Chau	0	25	25
147	Yuen Long	M13	Ping Shan South	3	21	24
147	Sai Kung	Q12	Fu Kwan	1	23	24
147	Yau Tsim Mong	E07	Fu Pak	4	20	24
147	Sha Tin	R11	Chun Fung	0	24	24
147	Kwai Tsing	S16	Wah Lai	3	21	24
147	Wan Chai	B10	Happy Valley	2	22	24
147	Sai Kung	Q08	Do Shin	0	24	24
147	Eastern	C07	A Kung Ngam	1	23	24
147	Sai Kung	Q25	Tak Ming	3	21	24
147	Central & Western	A08	Sai Wan	3	21	24
147	Central & Western	A10	Shek Tong Tsui	0	24	24
158	Yuen Long	M03	Fung Cheung	5	18	23
158	Tsuen Wan	K03	Tsuen Wan South	2	21	23
158	Tuen Mun	L16	Siu Hei	4	19	23
158	Wong Tai Sin	H07	San Po Kong	1	22	23
158	Yuen Long	M05	Shap Pat Heung Central	4	19	23
158	Southern	D11	Pokfulam	2	21	23
158	Kwun Tong	J01	Kwun Tong Central	5	18	23
158	Tsuen Wan	K06	Clague Garden	2	21	23
158	Kwun Tong	J36	Hong Lok	0	23	23

_				Hong Kong People Representative	Hong Kong People Volunteer	
Rank	District Council	Code	Constituency	Panel	Panel	Total
158	Kwai Tsing	S15	Hing Fong	0	23	23
158	Yuen Long	M12	Shap Pat Heung West	2	21	23
158	North	N08	Shing Fuk	2	21	23
170	Tuen Mun	L19	Fu Sun	1	21	22
170	Sai Kung	Q24	Fu Nam	0	22	22
170	Wan Chai	B04	Causeway Bay	4	18	22
170	Tai Po	P15	Tai Wo	3	19	22
170	Kowloon City	G25	Oi Chun	2	20	22
170	Sham Shui Po	F21	Lei Cheng Uk	2	20	22
170	Yuen Long	M39	Pat Heung South	2	20	22
170	Tuen Mun	L08	Shan King	1	21	22
170	Eastern	C18	City Garden	2	20	22
170	Sha Tin	R35	Tai Shui Hang	1	21	22
170	Islands	T06	Tung Chung North	6	16	22
170	Wong Tai Sin	H08	Tung Tau	3	19	22
170	Kwai Tsing	S14	Kwai Fong	1	21	22
170	Tuen Mun	L22	San King	1	21	22
170	Kwun Tong	J18	Hing Tin	1	21	22
185	Eastern	C21	Kam Ping	2	19	21
185	Southern	D08	Wah Kwai	2	19	21
185	Central & Western	A02	Mid Levels East	0	21	21

		_		Hong Kong People Representative	Hong Kong People Volunteer	
Rank	District Council	Code	Constituency	Panel	Panel	Total
185	Central & Western	A13	Tung Wah	2	19	21
185	Wong Tai Sin	H02	Lung Ha	1	20	21
185	Sha Tin	R08	Pok Hong	3	18	21
185	Tuen Mun	L20	Lok Tsui	1	20	21
185	Kowloon City	G05	Lok Man	0	21	21
185	Wong Tai Sin	H10	Lok Fu	2	19	21
185	Sha Tin	R21	Chung Tin	0	21	21
185	Sham Shui Po	F05	Nam Cheong East	1	20	21
185	Eastern	C11	Siu Sai Wan	4	17	21
197	Tai Po	P03	Tai Po Central	2	18	20
197	Tai Po	P07	Fu Ming Sun	2	18	20
197	Sha Tin	R30	Lee On	1	19	20
197	Wong Tai Sin	H15	Chuk Yuen North	1	19	20
197	Sha Tin	R16	Wan Shing	2	18	20
197	Sham Shui Po	F01	Po Lai	1	19	20
197	Eastern	C32	Lok Hong	1	19	20
197	North	N04	Wah Do	1	19	20
197	Yau Tsim Mong	E02	Kowloon Station	0	20	20
197	Eastern	C05	Aldrich Bay	2	18	20
197	Sha Tin	R13	Chui Tin	1	19	20
197	Sai Kung	Q17	Tsui Lam	1	19	20

				Hong Kong People Representative	Hong Kong People Volunteer	
Rank	District Council	Code	Constituency	Panel	Panel	Total
197	Kwun Tong	J21	Pak Nga	1	19	20
197	Tuen Mun	L29	Tuen Mun Rural	2	18	20
197	Wan Chai	B06	Tin Hau	4	16	20
197	Yau Tsim Mong	E16	Yau Ma Tei North	1	19	20
197	Wong Tai Sin	H05	Fung Tak	2	18	20
197	Eastern	C20	Fort Street	1	19	20
197	Kwun Tong	J17	Kwong Tak	2	18	20
216	Wong Tai Sin	H12	Tin Keung	2	17	19
216	Central & Western	A11	Sai Ying Pun	2	17	19
216	Central & Western	A01	Chung Wan	0	19	19
216	Central & Western	A07	Kwun Lung	1	18	19
216	Tuen Mun	L11	San Hui	0	19	19
216	Wong Tai Sin	H13	Tsui Chuk & Pang Ching	2	17	19
216	Kwun Tong	J20	Ping Tin	2	17	19
216	Kowloon City	G10	Kowloon Tong	4	15	19
216	Southern	D15	Wong Chuk Hang	3	16	19
216	Yau Tsim Mong	E12	Tai Nan	3	16	19
216	Sha Tin	R14	Hin Ka	0	19	19
216	Kowloon City	G15	Hoi Sham	1	18	19
216	Tai Po	P05	Fu Heng	0	19	19
216	Sham Shui Po	F18	Lai Chi Kok North	2	17	19

				Hong Kong People Representative	Hong Kong People Volunteer	
Rank	District Council	Code	Constituency	Panel	Panel	Total
216	North	N13	Shek Wu Hui	1	18	19
216	Kwun Tong	J12	Sau Mau Ping North	2	17	19
216	Islands	T01	Lantau	2	17	19
216	Tai Po	P11	Wan Tau Tong	2	17	19
234	Eastern	C12	Fullview	1	17	18
234	Wan Chai	B07	Tai Hang	0	18	18
234	Kwai Tsing	S26	Cheung Hong	4	14	18
234	Sai Kung	Q11	Po Yee	3	15	18
234	Sai Kung	Q01	Sai Kung Central	3	15	18
234	Sha Tin	R19	Chui Ka	0	18	18
234	Sai Kung	Q03	Sai Kung Islands	2	16	18
234	Sham Shui Po	F14	Lai Chi Kok South	1	17	18
234	Yuen Long	M18	Tin Shing	4	14	18
234	North	N02	Fanling Town	2	16	18
234	Sha Tin	R34	Heng On	1	17	18
234	Tuen Mun	L18	Butterfly	0	18	18
246	Sai Kung	Q14	Sheung Tak	2	15	17
246	Kwai Tsing	S17	Lai Wah	3	14	17
246	Kwai Tsing	S13	Shek Lei South	0	17	17
246	Wan Chai	B02	Oi Kwan	0	17	17
246	Tuen Mun	L26	Kin Sang	2	15	17

				Hong Kong People Representative	Hong Kong People Volunteer	
Rank	District Council	Code	Constituency	Panel	Panel	Total
246	Tuen Mun	L30	Fu Tai	0	17	17
246	Kowloon City	G24	Oi Man	1	16	17
246	Kwun Tong	J02	Kowloon Bay	1	16	17
246	Central & Western	A03	Castle Road	2	15	17
246	Kwun Tong	J29	Tsui Ping	1	16	17
246	Central & Western	A12	Sheung Wan	2	15	17
246	Kowloon City	G11	Lung Shing	1	16	17
246	Sai Kung	Q06	Choi Kin	2	15	17
246	Sha Tin	R12	Sun Tin Wai	3	14	17
246	Tai Po	P04	Tai Yuen	1	16	17
246	Kwun Tong	J24	Yau Chui	1	16	17
246	Sham Shui Po	F19	Un Chau	2	15	17
246	Tsuen Wan	K07	Tsuen Wan Centre	2	15	17
246	Wong Tai Sin	H09	Tung Mei	3	14	17
246	North	N14	Tin Ping West	0	17	17
266	Kowloon City	G18	Hok Yuen Laguna Verde	0	16	16
266	Kwai Tsing	S25	Cheung Ching	0	16	16
266	North	N03	Cheung Wah	1	15	16
266	Kwai Tsing	S30	Ching Fat	3	13	16
266	Tuen Mun	L21	Lung Mun	5	11	16
266	Sham Shui Po	F10	Lai Kok	1	15	16

				Hong Kong People Representative	Hong Kong People Volunteer	
Rank	District Council	Code	Constituency	Panel	Panel	Total
266	Sham Shui Po	F08	Nam Cheong West	4	12	16
266	Kowloon City	G04	Ma Tau Kok	3	13	16
266	Yuen Long	M17	Shing Yan	1	15	16
266	Tuen Mun	L13	Sam Shing	1	15	16
266	Eastern	C34	Yue Wan	1	15	16
266	Tsuen Wan	K02	Yeung Uk Road	0	16	16
266	Kwai Tsing	S08	Shek Yam	1	15	16
266	Sha Tin	R18	Tin Sum	2	14	16
266	Eastern	C29	Lower Yiu Tung	2	14	16
266	Yau Tsim Mong	E03	Jordan West	0	16	16
266	Sham Shui Po	F11	Fortune	3	13	16
283	North	N18	Queen's Hill	1	14	15
283	Kowloon City	G02	Sung Wong Toi	0	15	15
283	Eastern	C23	Healthy Village	0	15	15
283	Sham Shui Po	F06	Nam Cheong South	0	15	15
283	Southern	D13	Tin Wan	1	14	15
283	Eastern	C28	Hing Tung	3	12	15
283	North	N12	Choi Yuen	1	14	15
283	Tuen Mun	L05	Yau Oi South	0	15	15
283	Wan Chai	B09	Broadwood	2	13	15
283	Kowloon City	G17	To Kwa Wan South	1	14	15

				Hong Kong People Representative	Hong Kong People Volunteer	
Rank	District Council	Code	Constituency	Panel	Panel	Total
283	Sham Shui Po	F09	Fu Cheong	1	14	15
283	North	N17	Tin Ping East	0	15	15
283	Sai Kung	Q23	Hau Tak	1	14	15
283	Kowloon City	G06	Sheung Lok	0	15	15
283	Tuen Mun	L12	So Kwun Wat	1	14	15
283	Central & Western	A14	Centre Street	1	14	15
283	Yau Tsim Mong	E19	Jordan South	2	13	15
283	Tuen Mun	L03	On Ting	2	13	15
283	Kwun Tong	J05	Ping Shek	0	15	15
283	Eastern	C13	Wan Tsui	3	12	15
283	Kwun Tong	J26	Yau Tong West	1	14	15
283	Yuen Long	M30	Fu Yan	1	14	15
283	Kwun Tong	J07	Jordan Valley	3	12	15
306	Sham Shui Po	F22	Lung Ping & Sheung Pak Tin	2	12	14
306	Tuen Mun	L15	Yuet Wu	1	13	14
306	Sham Shui Po	F23	Ha Pak Tin	3	11	14
306	Tuen Mun	L06	Yau Oi North	1	13	14
306	Wan Chai	B01	Hennessy	0	14	14
306	Yuen Long	M20	Yiu Yau	0	14	14
306	Tuen Mun	L24	Tin King	1	13	14
306	Sha Tin	R03	Wo Che Estate	1	13	14

				Hong Kong People Representative	Hong Kong People Volunteer	
Rank	District Council	Code	Constituency	Panel	Panel	Total
306	Kwun Tong	J03	Kai Yip	1	13	14
306	Wan Chai	B13	Tai Fat Hau	0	14	14
306	Yuen Long	M15	Ha Tsuen	1	13	14
306	North	N05	Wah Ming	2	12	14
306	Yau Tsim Mong	E20	Tsim Sha Tsui Central	1	13	14
306	Wan Chai	B08	Jardine's Lookout	1	13	14
306	Tai Po	P08	Kwong Fuk & Plover Cove	2	12	14
321	Wong Tai Sin	H03	Lung Sheung	0	13	13
321	Yuen Long	M16	Ping Shan Central	1	12	13
321	Yuen Long	M38	Pat Heung North	1	12	13
321	Southern	D04	Lei Tung I	1	12	13
321	Southern	D10	Wah Fu North	1	12	13
321	Kwai Tsing	S27	Shing Hong	3	10	13
321	Sai Kung	Q22	King Lam	1	12	13
321	Wan Chai	B12	Southorn	0	13	13
321	Kwai Tsing	S19	Lai King	0	13	13
321	Sham Shui Po	F12	Pik Wui	1	12	13
321	Sha Tin	R10	Jat Chuen	1	12	13
321	Sha Tin	R15	Lower Shing Mun	0	13	13
321	Wan Chai	B03	Canal Road	1	12	13
321	Yuen Long	M29	Ching King	3	10	13

				Hong Kong People Representative	Hong Kong People Volunteer	
Rank	District Council	Code	Constituency	Panel	Panel	Total
321	Yuen Long	M01	Fung Nin	1	12	13
321	Eastern	C15	Mount Parker	0	13	13
321	Wong Tai Sin	H16	Tsz Wan West	3	10	13
321	Yau Tsim Mong	E15	Mong Kok South	0	13	13
321	Kwai Tsing	S29	Cheung Hang	1	12	13
321	Tuen Mun	L23	Leung King	0	13	13
321	Kwai Tsing	S07	Kwai Chung Estate North	3	10	13
321	North	N16	Sha Ta	0	13	13
343	Wong Tai Sin	H01	Lung Tsui	0	12	12
343	Yau Tsim Mong	E06	Mong Kok West	2	10	12
343	Sha Tin	R40	Kwong Hong	2	10	12
343	Yuen Long	M21	Tsz Yau	1	11	12
343	Yuen Long	M34	Ping Shan North	1	11	12
343	North	N11	Sheung Shui Rural	0	12	12
343	Southern	D09	Wah Fu South	0	12	12
343	Tsuen Wan	K01	Tak Wah	3	9	12
343	Yau Tsim Mong	E09	Cherry	0	12	12
343	Sham Shui Po	F04	Shek Kip Mei	1	11	12
343	Eastern	C14	Fei Tsui	0	12	12
343	Kwun Tong	J13	Sau Mau Ping Central	1	11	12
343	Wong Tai Sin	H21	Choi Wan East	1	11	12

				Hong Kong People Representative	Hong Kong People Volunteer	
Rank	District Council	Code	Constituency	Panel	Panel	Total
343	Kwai Tsing	S01	Kwai Hing	1	11	12
343	Yau Tsim Mong	E13	Mong Kok North	0	12	12
343	Wan Chai	B11	Stubbs Road	1	11	12
343	North	N15	Fung Tsui	1	11	12
343	Yuen Long	M11	Shap Pat Heung East	0	12	12
343	Yuen Long	M25	Chung Wah	1	11	12
362	Wong Tai Sin	H19	Tsz Wan East	0	11	11
362	Eastern	C09	Tsui Wan	1	10	11
362	Tuen Mun	L10	Hing Tsak	1	10	11
362	Southern	D05	Lei Tung II	2	9	11
362	Eastern	C30	Upper Yiu Tung	2	9	11
362	Kwai Tsing	S03	Kwai Shing East Estate	3	8	11
362	Kwai Tsing	S02	Kwai Luen	0	11	11
362	Yuen Long	M24	Shui Wah	0	11	11
362	Sha Tin	R41	Kwong Yuen	1	10	11
362	Yau Tsim Mong	E10	Tai Kok Tsui South	0	11	11
362	Kwai Tsing	S10	Tai Pak Tin East	1	10	11
362	Wong Tai Sin	H11	Wang Tau Hom	0	11	11
362	Sham Shui Po	F20	So Uk	0	11	11
362	Wong Tai Sin	H18	Ching On	0	11	11
362	Southern	D14	Shek Yue	1	10	11

				Hong Kong People Representative	Hong Kong People Volunteer	
Rank	District Council	Code	Constituency	Panel	Panel	Total
362	Kwai Tsing	S04	Upper Tai Wo Hau	1	10	11
362	Yuen Long	M07	Nam Ping	1	10	11
379	Kwai Tsing	S06	Kwai Chung Estate South	3	7	10
379	Kowloon City	G16	To Kwa Wan North	2	8	10
379	North	N10	Yu Tai	1	9	10
379	Yuen Long	M02	Yuen Long Centre	0	10	10
379	Islands	T02	Mun Yat	0	10	10
379	Central & Western	A04	Peak	1	9	10
379	Islands	T09	Lamma & Po Toi	0	10	10
379	Sham Shui Po	F25	Nam Shan, Tai Hang Tung & Tai Hang Sai	1	9	10
379	Tsuen Wan	K18	Lei Muk Shue West	0	10	10
379	Wong Tai Sin	H14	Chuk Yuen South	2	8	10
379	Yuen Long	M32	Tin Heng	2	8	10
379	Kwun Tong	J08	Shun Tin	0	10	10
379	Kowloon City	G14	Kai Tak Central & South	0	10	10
379	Wong Tai Sin	H25	Choi Hung	2	8	10
379	Islands	T03	Yat Tung Estate North	0	10	10
379	Eastern	C35	Kai Hiu	1	9	10
379	Yuen Long	M08	Pek Long	2	8	10
379	Yuen Long	M31	Yat Chak	2	8	10
379	North	N09	Ching Ho	1	9	10

				Hong Kong People Representative	Hong Kong People Volunteer	
Rank	District Council	Code	Constituency	Panel	Panel	Total
379	Sai Kung	Q07	Kin Ming	1	9	10
379	Kwun Tong	J38	Upper Ngau Tau Kok Estate	0	10	10
379	Kwun Tong	J06	Choi Tak	2	8	10
401	Eastern	C31	Hing Man	1	8	9
401	Tsuen Wan	K19	Lei Muk Shue East	0	9	9
401	Kwai Tsing	S11	On Yam	0	9	9
401	Kwun Tong	J22	Chun Cheung	1	8	9
401	Yuen Long	M26	Chung Pak	2	7	9
401	Wong Tai Sin	H23	Choi Wan West	1	8	9
401	Kwun Tong	J11	Kwun Tong On Tai	1	8	9
401	Sha Tin	R02	Lek Yuen	0	9	9
409	Kwun Tong	J31	Po Lok	1	7	8
409	Yuen Long	M19	Tin Yiu	2	6	8
409	Kwai Tsing	S05	Lower Tai Wo Hau	0	8	8
409	Kwun Tong	J33	Hip Hong	0	8	8
409	Tuen Mun	L09	King Hing	1	7	8
409	Kwun Tong	J09	Sheung Shun	0	8	8
409	Kwun Tong	J15	Sau Mau Ping South	1	7	8
409	Sham Shui Po	F03	Nam Cheong North	0	8	8
409	Tsuen Wan	K09	Fuk Loi	1	7	8
409	Islands	Т08	Peng Chau & Hei Ling Chau	0	8	8

Dorl	District Correct	Colle	Comptitue	Hong Kong People Representative	Hong Kong People Volunteer	T-4-1
Rank	District Council	Code	Constituency	Panel	Panel	Total
409	Kwai Tsing	S12	Shek Lei North	0	8	8
409	Kwun Tong	J16	Po Tat	2	6	8
409	Tsuen Wan	K17	Shek Wai Kok	0	8	8
409	Tuen Mun	L17	Wu King	1	7	8
409	Yuen Long	M36	San Tin	0	8	8
409	Yuen Long	M23	Shui Oi	0	8	8
425	Kwun Tong	J25	Yau Lai	1	6	7
425	Tai Po	P01	Tai Po Hui	1	6	7
425	Kwai Tsing	S09	Tai Pak Tin West	1	6	7
425	Kwai Tsing	S20	Kwai Shing West Estate	1	6	7
425	Kwun Tong	J35	Lok Wah North	2	5	7
425	Wong Tai Sin	H22	Choi Wan South	0	7	7
425	Sha Tin	R07	Sha Kok	1	6	7
425	Kwun Tong	J34	Lok Wah South	0	7	7
425	Yuen Long	M33	Wang Yat	0	7	7
425	Kwun Tong	J23	Yau Tong East	0	7	7
425	Sham Shui Po	F07	Nam Cheong Central	1	6	7
425	Yuen Long	M10	Shap Pat Heung North	0	7	7
437	Kwun Tong	J10	On Lee	0	6	6
437	Sha Tin	R09	Shui Chuen O	0	6	6
437	Yuen Long	M28	Yuet Yan	0	6	6

				Hong Kong People Representative	Hong Kong People Volunteer	
Rank	District Council	Code	Constituency	Panel	Panel	Total
437	Southern	D02	Ap Lei Chau Estate	1	5	6
437	Kwun Tong	J37	Ting On	0	6	6
437	Kwun Tong	J14	On Tat	0	6	6
443	Tsuen Wan	K16	Cheung Shek	0	5	5
443	Kowloon City	G12	Kai Tak North	0	5	5
443	Kowloon City	G22	Hung Hom	0	5	5
443	Tuen Mun	L28	Yan Tin	1	4	5
443	Yau Tsim Mong	E01	Tsim Sha Tsui West	1	4	5
448	Yau Tsim Mong	E18	Jordan North	0	4	4
448	Kowloon City	G13	Kai Tak East	2	2	4
448	Tuen Mun	L25	Po Tin	0	4	4
451	Southern	D16	Bays Area	0	3	3
451	Yuen Long	M14	Hung Fuk	0	3	3
	Total			829	8,500	9,329
Refuse to answer 29				270	299	

Appendix 5: Survey questionnaire (12-18/5/2020)

HKPORI Pandemic Survey

Hong Kong Public Opinion Research Institute is politically neutral, we welcome different opinions. All personal data will be kept strictly confidential. You can fill in the questionnaire again at any time to express your latest views, and your last submission will be collated. For enquiries, please email us at panel@pori.hk.

*Re	quired
(Re	gistered member) Panel ID: *
(Plea	se do not alter the pre-filled ID)
(Re	gistered member) Invitation token: *
	use do not alter the pre-filled token)
(Ne	w member) Please first register as a HKPOP Panel member at https://www.pori.hk/hkpop-panel
	Already registered as a member earlier (Please go to the survey platform by clicking on the
	designated hyperlink sent to you by email)
\bigcirc	Have just registered as a member
\bigcirc	Not yet registered as a member, and will register after completing the survey (Please note: Your
	response will be removed if you have not yet successfully registered as a member at the time of data
	analysis)
Elig	gibility Confirmation
	w member)
Em	ail used / will be used in registration: *
Are	you a Hong Kong resident aged 12 or above? *
\bigcirc	Yes
\bigcirc	No

Your District Council

If you have answered the following questions in this survey series since late January, you may choose to skip the relevant questions on this page. We will use the past data you provided in this survey series for the analysis.

You	r District Council:
\bigcirc	Central & Western District
\bigcirc	Wan Chai
\bigcirc	Eastern District
\bigcirc	Southern District
\bigcirc	Yau Tsim Mong
\bigcirc	Sham Shui Po
\bigcirc	Kowloon City
\bigcirc	Wong Tai Sin
\bigcirc	Kwun Tong
\bigcirc	Tsuen Wan
\bigcirc	Tuen Mun
\bigcirc	Yuen Long
\bigcirc	North District
\bigcirc	Tai Po
\bigcirc	Sai Kung
\bigcirc	Sha Tin
\bigcirc	Kwai Tsing
\bigcirc	Islands
If you	rict Council Constituency Area (XXX District) I have answered the following questions in this survey series since late January, you may choose to skip the relevant ions on this page. We will use the past data you provided in this survey series for the analysis.
Dist	rict Council Constituency Area:
\bigcirc	XX
\bigcirc	XX
\bigcirc	XX
\bigcirc	

Opinion Questions

What do you think is your chance of being infected with novel coronavirus pneumonia, also known as Wuhan pneumonia, in the coming one month? (Please select the closest answer. If you have another answer, please fill in the last item.) Certainly not \bigcirc 10% chance 20% chance 30% chance 40% chance 50% chance \bigcirc 60% chance 70% chance \bigcirc 80% chance 90% chance \bigcirc 100% chance (Certainly will) Don't know / hard to say Other: _____ **Opinion Questions** What do you think is the appropriate timing to completely resume normal work under the pandemic? (Please select the closest answer; If there is no suitable answer at all, please select "don't know / hard to say".) Should completely resume normal work unconditionally \bigcirc Number of recovered cases exceeds newly confirmed cases each day Number of newly confirmed cases each day falls to a single digit \bigcirc No more newly confirmed local case No more newly confirmed local or imported case No more newly confirmed local case in L consecutive days (Please input L in the next page) \bigcirc No more newly confirmed local and imported case in N consecutive days (Please input N in the next page)

Opinion Questions

Don't know / hard to say

How many consecutive days (the value of L mentioned before) with no more newly confirmed local case do you think there should be before it is appropriate to completely resume normal work?

Opinion Questions

and	w many consecutive days (the value of N mentioned before) with no more newly confirmed local imported case do you think there should be before it is appropriate to completely resume mal work?
Opi	nion Questions
Wh	at do you think is the appropriate timing to completely lift the regulation prohibiting gatherings
of n	nore than a specific number of people in public places under the pandemic?
(Plea	se select the closest answer; If there is no suitable answer at all, please select "don't know / hard to say".)
\bigcirc	Should completely lift the regulation prohibiting gatherings of more than a specific number of
	people in public places unconditionally
\bigcirc	Number of recovered cases exceeds newly confirmed cases each day
\bigcirc	Number of newly confirmed cases each day falls to a single digit
\bigcirc	No more newly confirmed local case
\bigcirc	No more newly confirmed local or imported case
\bigcirc	No more newly confirmed local case in L consecutive days (Please input L in the next page)
\bigcirc	No more newly confirmed local and imported case in N consecutive days (Please input N in the next
	page)
\bigcirc	Don't know / hard to say
Opi	nion Questions
case	w many consecutive days (the value of L mentioned before) with no more newly confirmed local e do you think there should be before it is appropriate to completely lift the regulation hibiting gatherings of more than a specific number of people in public places?
Opi	nion Questions
and	w many consecutive days (the value of N mentioned before) with no more newly confirmed local imported case do you think there should be before it is appropriate to completely lift the ulation prohibiting gatherings of more than a specific number of people in public places?

Opinion Questions

The government has just announced the distribution of reusable CuMask, but it immediately led to
many queries. Overall speaking, how confident are you in the effectiveness of CuMask?
Very confident
O Quite confident
○ Half-half
O Not quite confident
O Not confident at all
O Don't know / hard to say
Opinion Questions
How satisfied or dissatisfied are you with the government's performance in handling novel
coronavirus pneumonia?
 Very much satisfied
 Somewhat satisfied
○ Half-half
 Somewhat dissatisfied
 Very much dissatisfied
On't know / hard to say
Please rate on a scale of 0 to 100 your extent of support to the Chief Executive Carrie Lam, with 0
indicating absolutely not supportive, 100 indicating absolutely supportive and 50 indicating
half-half. How would you rate the Chief Executive Carrie Lam? [For weighting purposes only]
(To opt for "don't know / hard to say", please input 8888)
Other Opinions
Do you have any survey question to suggest for our surveys?
(If you do not have any suggestion, please leave this space blank.)
Please provide your suggestions on the environmental hygiene and public health of your estate or
community, so that we can relay them to relevant District Councillors or authorities:
(If you do not have any suggestion, or do not want to revise your previous suggestion, please leave this space blank. Comments
submitted before May 12 would not be counted in this round of survey, while for repeated submissions after May 12, only the last
non-empty submission will be included in the final results)

Do you have any needs which you want us to forward to your District Councillor or other persons you name here? (Please write down your contacts)

(The request you make here is not part of our study, we simply want to bridge people who need help with people who can help.)

Personal Information

If you have answered the following questions in this survey series since late January, you may choose to skip the relevant questions on this page. We will use the past data you provided in this survey series for the analysis.

Gen	der
\bigcirc	Male
\bigcirc	Female
Age	
Age	range
	efer not to provide exact age)
\bigcirc	12 - 14
\bigcirc	15 - 17
\bigcirc	18 - 19
\bigcirc	20 - 24
\bigcirc	25 - 29
\bigcirc	30 - 34
\bigcirc	35 - 39
\bigcirc	40 - 44
\bigcirc	45 - 49
\bigcirc	50 - 54
\bigcirc	55 - 59
\bigcirc	60 - 64
\bigcirc	65 - 69
\bigcirc	70 or above
	cational attainment
(The	highest level attended, regardless of whether you have completed the course, including what you are attending)
\bigcirc	No formal schooling / kindergarten
\bigcirc	Primary
\bigcirc	Lower secondary (Secondary 1 to 3)
\bigcirc	Upper secondary (Secondary 4 to 7 / DSE / Yi Jin)
\bigcirc	Tertiary: non-degree course (including diploma / certificate / sub-degree course)
\bigcirc	Tertiary: bachelor degree course

Tertiary: postgraduate school or above

Occupation

(Owner / self-employed / freelance / part time / civil servant are not valid answers, please answer according to the job nature or	
content)	
\bigcirc	Administrator and professional
\bigcirc	Clerical and service worker
\bigcirc	Production worker
\bigcirc	Student
\bigcirc	Home-maker / housewife
\bigcirc	Retired person
\bigcirc	Unemployed / between jobs / other non-employed
\bigcirc	Other:
What is your usual spoken language?	
\bigcirc	Cantonese
\bigcirc	Putonghua
\bigcirc	Other Chinese dialect
\bigcirc	English
\bigcirc	Other:
What is your ethnicity?	
\bigcirc	Chinese
\bigcirc	Filipino
\bigcirc	Indonesian
\bigcirc	White
\bigcirc	Indian
\bigcirc	Nepalese
\bigcirc	Pakistani
\bigcirc	Thai
\bigcirc	Japanese
\bigcirc	Other Asian
\bigcirc	Other:
Which of the following best describes your political inclination?	
\bigcirc	Localist
\bigcirc	Pro-democracy camp
\bigcirc	Centrist
\bigcirc	Pro-establishment camp
\bigcirc	No political inclination / politically neutral / do not belong to any camp
\bigcirc	Don't know / hard to say
\bigcirc	Other:

Which candidate did you vote for in the 2019 District Council Election? Candidate of pro-democracy camp, including localist Candidate of non-pro-democracy camp, including pro-establishment camp and centrist Don't know / hard to say Blank / void vote Did not vote (was a registered voter of the election) Did not vote (was not a registered voter of the election)

End of Questionnaire

Thank you for completing the survey. For enquiries, please email us at panel@pori.hk or call us at 3844 3111 during office hours.

We are working with a social enterprise to match the supply and demand of civil resources. Do you have masks to donate/ lend out for four weeks? If yes, please go to the platform of the Civil Resources Matching Program at https://arcg.is/10WT1S to fill in relevant information, thank you!