

Community Democracy Project -Community Health Module Latest Results August 21, 2020

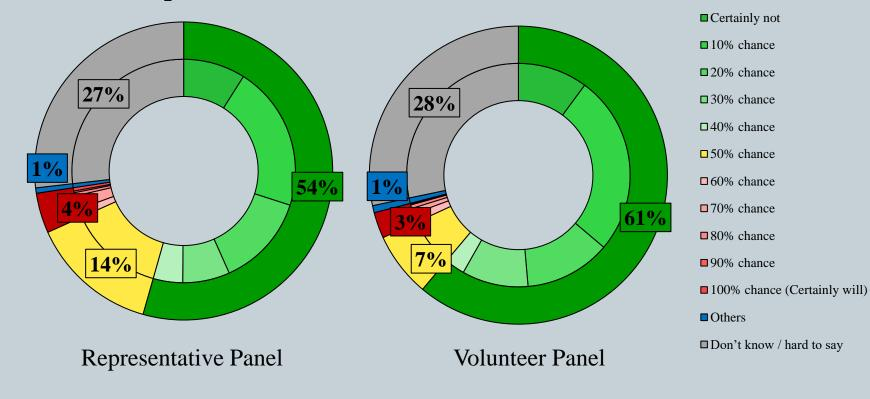
Contact Information - Community Health Module

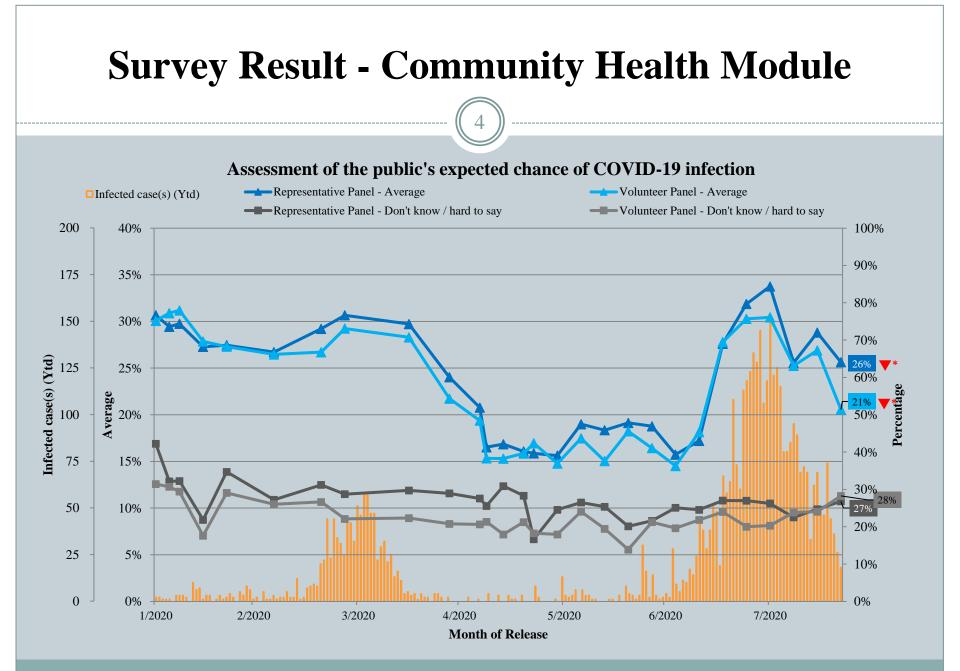
	HKPOP Panel							
Date of survey	August 13, 3pm – August 20, 3pm							
Survey method	Online survey							
Target population	Hong Kong residents aged 12+							
Target population	Representative Panel	Volunteer Panel						
Total sample size	1,128	25,969						
Response rate	14.4%	33.1%						
Sampling error	Sampling error of percentages at +/-3% at 95% confidence level	Sampling error of percentages at +/-1% at 95% confidence level						
Weighting method	The figures are rim-weighted according to 1) gender-age distribution of Hong Kong population and by District Councils population figures from Census and Statistics Department; 2) Voting results of District Councils Election from Registration and Electoral Office; 3) rating distribution of Chief Executive from regular tracking surveys.							

Survey Result - Community Health Module

• Latest survey period: 13-20/8/2020

• Question: How likely do you think it is that you will contract novel coronavirus pneumonia over the next one month?





^ Answer options included: 0-10 rating scale, others and don't know / hard to say.

^{*} Significant change

Survey Result - Community Health Module

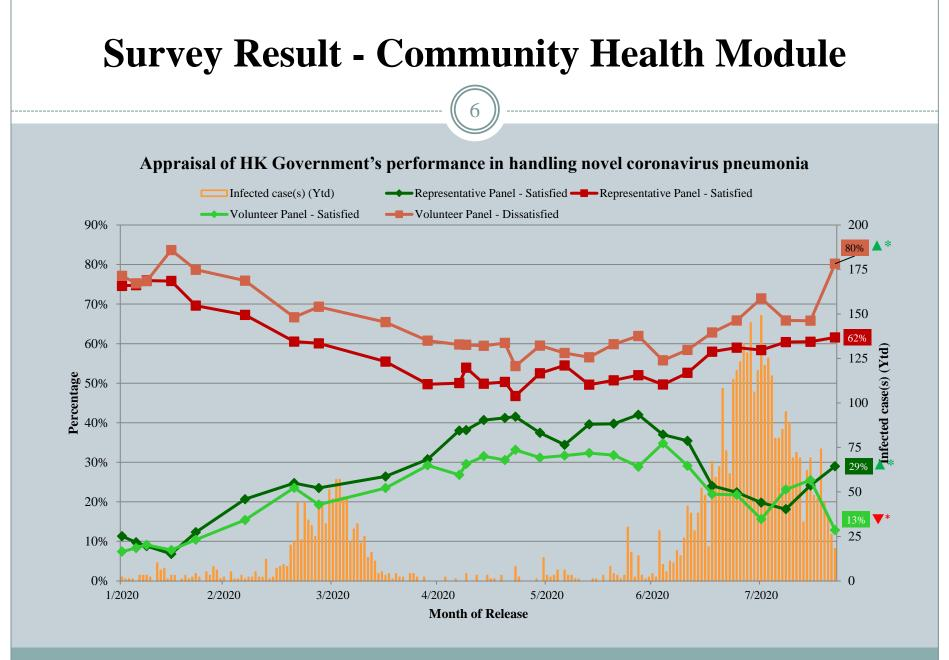
- Latest survey period: 13-20/8/2020
- Last survey period: 6-13/8/2020 (Representative Panel N=768 Volunteer Panel N=7,856)

Opinion Question^		Repr	esentative l	Panel (N=1	,126)	Volunteer Panel (N=25,945)				
Opinion Quest	Satisfied	Half-half	Dissatisfied	Mean [†]	Satisfied	Half-half	Dissatisfied	Mean [†]		
dissatisfied are you with the government's performance in	Latest	29% 🔺*	9%▼*	62%	2.3▲*	13%▼*	7%▼*	80%▲*	1.7▼*	
	Last	24%	15%	60%	2.2	25%	9%	66%	2.1	

^ Answer options included: very much satisfied, somewhat satisfied, half-half, somewhat dissatisfied, very much dissatisfied and don't know / hard to say

Answer options included: very much satisfied, somewhat satisfied, nan-nan, somewhat dissuisted, nety much satisfied, somewhat satisfied, nan-nan, somewhat dissuisted, nety much satisfied, somewhat satisfied, nan-nan, somewhat dissuisted, nety much satisfied, somewhat satisfied, somewhat dissuisted, nety much satisfied, somewhat satisfied, nan-nan, somewhat dissuisted, nety much satisfied, somewhat satisfied, somewhat dissuisted, nety much satisfied, nety much satisfied, somewhat satisfied, nety much satisfied, nety much satisfied, somewhat satisfied, nety much satisfied, nety much satisfied, network and satisfied, network

and 5 the highest, and then calculate the sample mean.



^ Answer options included: very much satisfied, somewhat satisfied, half-half, somewhat dissatisfied, very much dissatisfied and don't know / hard to say. * Significant change



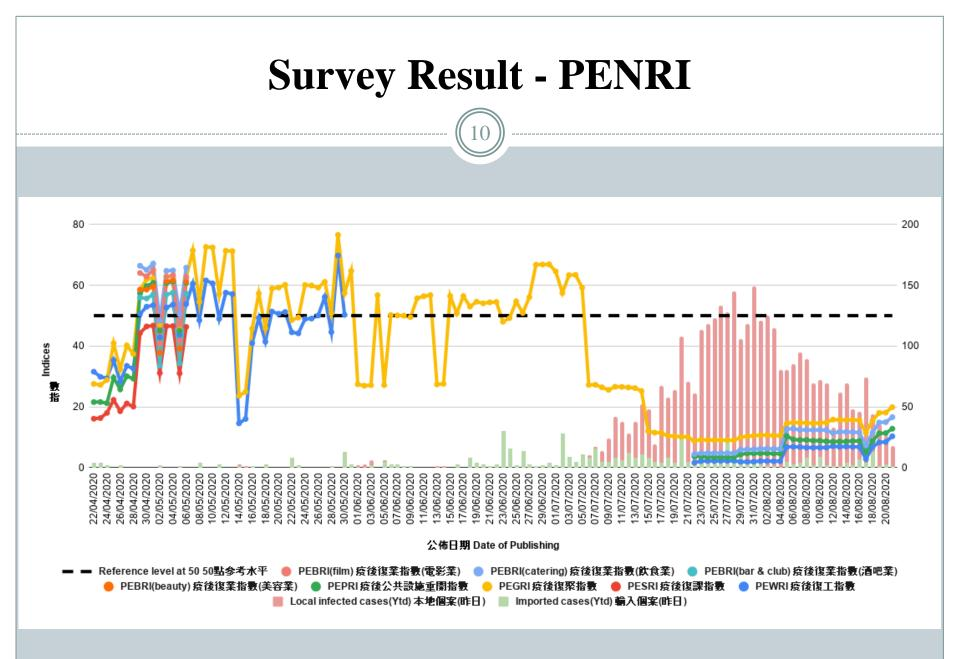
Community Democracy Project - Community Health Module Post-Epidemic Normality Resumption Index (PENRI) Latest Results August 21, 2020

Contact Information - PENRI

	HKPOP Panel
Date of survey	August 17, 3pm – August 20, 3pm
Survey method	Online survey
Target population	Hong Kong residents aged 12+
Total sample size	13,089
Response rate	16.1%
Sampling error	Sampling error of percentages at +/-1% at 95% confidence level
Weighting method	The figures are rim-weighted according to 1) gender-age distribution of Hong Kong population and by District Councils population figures from Census and Statistics Department; 2) Voting results of District Councils Election from Registration and Electoral Office; 3) rating distribution of Chief Executive from regular tracking surveys.

調查結果 - 疫後復常指數

Date of Publication	5/8	6/8	7/8	8/8	9/8	10/8	11/8	12/8	13/8	14/8	15/8	16/8	17/8	18/8	19/8	20/8	21/8
Imported Cases(Ytd)	5	3	4	8	2	9	2	1	1	4	2	7	4	13	1	3	1
Local Infection Cases(Ytd)	75	82	91	81	67	63	67	32	61	65	46	39	70	31	35	23	17
Post-Epidemic Work Resumption Index (PEWRI)	6.8	6.9	6.8	6.6	6.6	6.6	6.6	7.1	6.9	7.0	6.9	6.9	2.8	6.8	8.3	8.5	10.3
Post-Epidemic Public-Facilities Re-open Index (PEPRI)	10.4	9.3	9.1	9.1	8.9	8.9	8.7	8.5	8.6	8.6	8.8	8.8	5.2	8.7	11.3	11.4	12.8
Post-Epidemic Gathering Resumption Index (PEGRI)	14.5	15.0	14.8	14.8	14.6	14.7	14.9	15.8	15.7	15.7	15.7	15.6	11.5	15.5	18.0	18.1	19.9
Post-Epidemic Business Resumption Index (PEBRI) (catering)	12.7	12.8	12.4	12.4	12.4	12.4	12.4	11.4	11.8	11.8	11.7	11.6	7.3	11.5	14.9	15.0	16.6





"We Hongkongers" Panel Survey Latest Results August 21, 2020

Contact Information - "We Hongkongers" Panel Survey

	Online Survey	Telephone Survey				
Date of survey	August 17, 3pm – August 20, 3pm	August 17 – August 20				
Survey method	Online survey	Random telephone survey conducted by real interviewers				
Target population	Hong Kong residents aged 12+	interviewers Hong Kong residents aged 18+ 1,020 60.9% Sampling error of percentages at +/-1% at				
Total sample size	26,984	1,020				
Response rate	31.3%	60.9%				
Sampling error	Sampling error of percentages at +/-1% at 95% confidence level	Sampling error of percentages at +/-1% at 95% confidence level				
Weighting method	Rim-weighted according to 1) gender-age distribution, educational attainment (highest level attended) distribution, economic activity status distribution of Hong Kong population and by District Councils population figures from Census and Statistics Department; 2) Voting results of District Councils Election from Registration and Electoral Office; 3) rating distribution of Chief Executive from regular tracking surveys.	Rim-weighted according to figures provided by the Census and Statistics Department. The gender-age distribution of the Hong Kong population came from "Mid-year population for 2019", while the educational attainment (highest level attended) distribution and economic activity status distribution came from "Women and Men in Hong Kong - Key Statistics (2019 Edition)".				

- <u>Latest</u> Date of survey: 17-20/8/2020
- Question: The NPCSC has decided that the current Legislative Council shall continue to discharge duties for no less than one year. How much do you support or oppose all members of the Legislative Council in continuing to serve?

	Pro-democracy camp supporters (n=21,367)	Non-pro-democracy camp supporters* (n=1,705)	Combined^ (n=23,072)	POP telephone survey results (n=1,012)
Support	20%	50%	35%	37%
Half-half	13%	17%	15%	16%
Oppose	63%	31%	47%	41%
Don't know / Hard to say	3%	2%	3%	6%
Mean [†]	2.2	3.2	2.7	2.8

* Include: pro-establishment camp supporters, centrist supporters, no political inclination / politically neutral / do not belong to any camp

^ The aggregated figures come from adjusting the by-group weighted figures using ratio of "pan-democratic" vs "non-pan-democratic" collected in regular tracking survey.

† The mean value is calculated by quantifying all individual responses into 1, 2, 3, 4, 5 marks according to their degree of positive level, where 1 is the lowest and 5 the highest, and then calculate the sample mean.

- <u>Latest</u> Date of survey: 17-20/8/2020
- Question: The NPCSC has decided that the current Legislative Council shall continue to discharge duties for no less than one year. How much do you support or oppose all members of the Legislative Council in continuing to serve?



* Include: pro-establishment camp supporters, centrist supporters, no political inclination / politically neutral / do not belong to any camp

^ The aggregated figures come from adjusting the by-group weighted figures using ratio of "pan-democratic" vs "non-pan-democratic" collected in regular tracking survey.

- 15
- <u>Latest</u> Date of survey: 17-20/8/2020
- Question: Recently some suggested to implement a "Hong Kong Health Code" system, allowing only people with negative test results for novel coronavirus pneumonia to enter restaurants, shopping malls or public areas. How much do you support or oppose this suggestion?

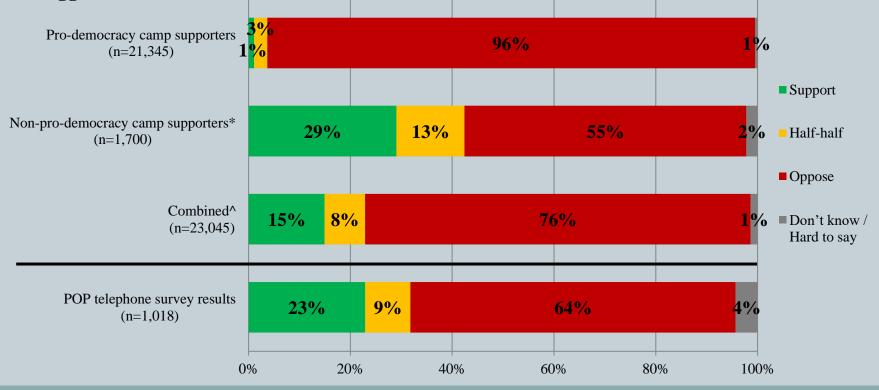
	Pro-democracy camp supporters (n=21,345)	Non-pro-democracy camp supporters* (n=1,700)	Combined^ (n=23,045)	POP telephone survey results (n=1,018)
Support	1%	29%	15%	23%
Half-half	3%	13%	8%	9%
Oppose	96%	55%	76%	64%
Don't know / Hard to say	1%	2%	1%	4%
Mean [†]	1.2	2.4	1.8	2.2

* Include: pro-establishment camp supporters, centrist supporters, no political inclination / politically neutral / do not belong to any camp

^ The aggregated figures come from adjusting the by-group weighted figures using ratio of "pan-democratic" vs "non-pan-democratic" collected in regular tracking survey.

† The mean value is calculated by quantifying all individual responses into 1, 2, 3, 4, 5 marks according to their degree of positive level, where 1 is the lowest and 5 the highest, and then calculate the sample mean.

- <u>Latest</u> Date of survey: 17-20/8/2020
- Question: Recently some suggested to implement a "Hong Kong Health Code" system, allowing only people with negative test results for novel coronavirus pneumonia to enter restaurants, shopping malls or public areas. How much do you support or oppose this suggestion?



* Include: pro-establishment camp supporters, centrist supporters, no political inclination / politically neutral / do not belong to any camp

^ The aggregated figures come from adjusting the by-group weighted figures using ratio of "pan-democratic" vs "non-pan-democratic" collected in regular tracking survey.