HONG KONG PUBLIC OPINION PROGRAM

HONG KONG PUBLIC OPINION RESEARCH INSTITUTE

香港民意研究所 之 香港民意研究計劃

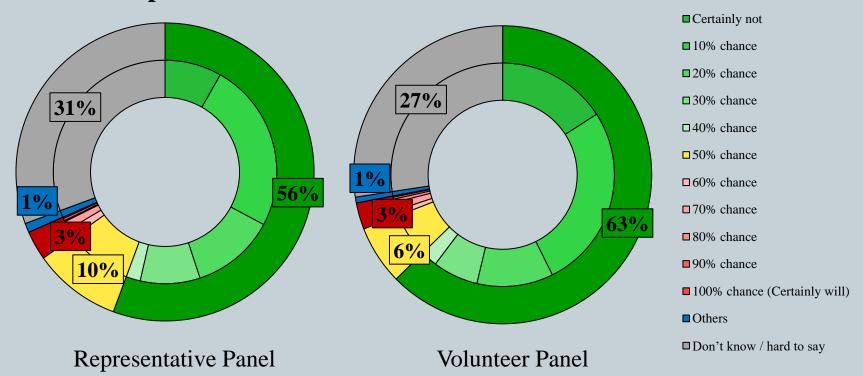
Community Democracy Project Community Health Module
Latest Results
August 28, 2020

Contact Information - Community Health Module

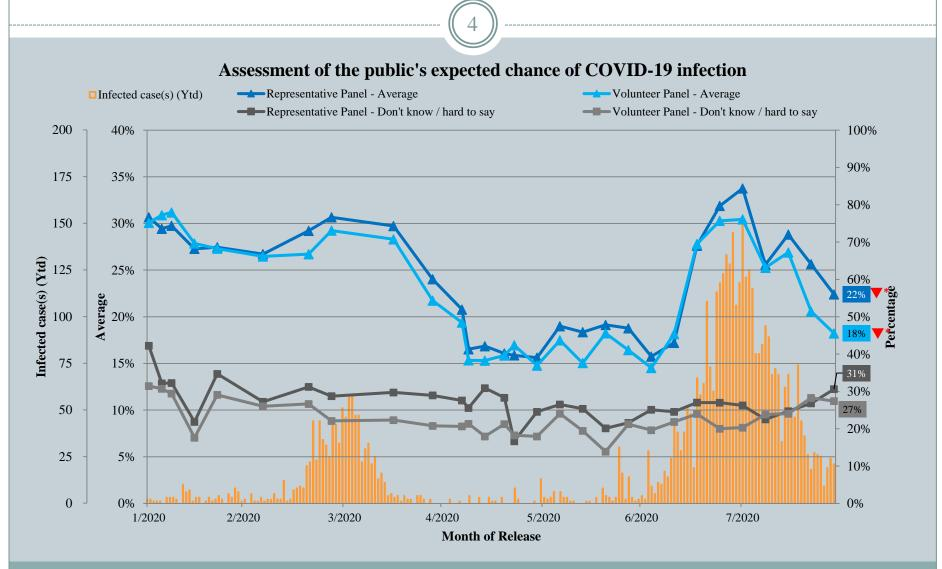
	HKPOP Panel						
Date of survey	August 20, 3pm – August 27, 3pm						
Survey method	Online survey						
Torget population	Hong Kong residents aged 12+						
Target population	Representative Panel	Volunteer Panel					
Total sample size	1,061	18,293					
Response rate	13.5%	19.2%					
Sampling error	Sampling error of percentages at +/-3% at 95% confidence level +/-1% at 95% confidence level						
Weighting method	The figures are rim-weighted according to 1) gender-age distribution of Hong Kong population and by District Councils population figures from Census and Statistics Department; 2) Voting results of District Councils Election from Registration and Electoral Office; 3) rating distribution of Chief Executive from regular tracking surveys.						

3

- Latest survey period: 20-27/8/2020
- Question: How likely do you think it is that you will contract novel coronavirus pneumonia over the next one month?



[^] Answer options included: 0-10 rating scale, others and don't know / hard to say.



- Latest survey period: 20-27/8/2020
- Last survey period: 13-20/8/2020 (Representative Panel N=1,126 Volunteer Panel N=25,945)
- Second last survey period: 6-13/8/2020 (Representative Panel N=768 Volunteer Panel N=7,856)

Oninian Overt	Repr	esentative]	Panel (N=1	,059)	Volunteer Panel (N=18,272)					
Opinion Quest	1011	Satisfied	Half-half	Dissatisfied	Mean [†]	Satisfied	Half-half	Dissatisfied	Mean [†]	
Q2 How satisfied or dissatisfied are	Latest	23%▼*	16%▲*	61%	2.2▼*	24% 📤*	8% 📤 *	68%▼*	2.0▲*	
you with the government's performance in	Last	29%	9%	62%	2.3	13%	7%	80%	1.7	
handling novel coronavirus pneumonia?	Second Last	24%	15%	60%	2.2	25%	9%	66%	2.1	

[^] Answer options included: very much satisfied, somewhat satisfied, half-half, somewhat dissatisfied, very much dissatisfied and don't know / hard to say

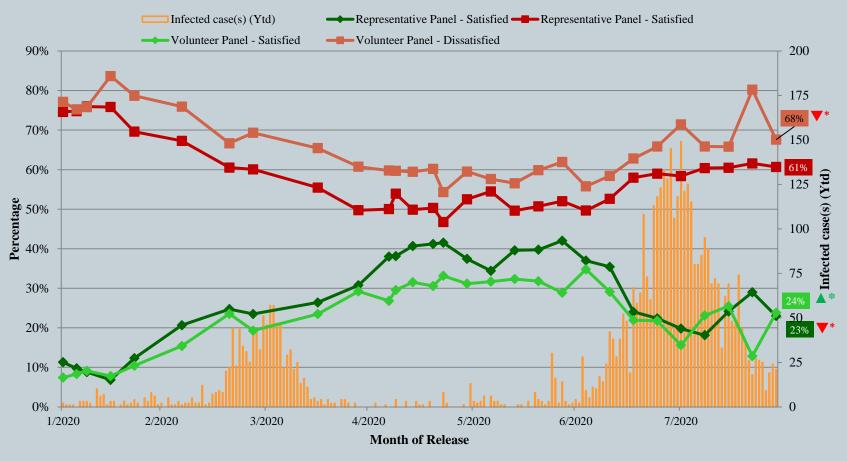
Answer options included: very much satisfied, somewhat satisfied, harman, somewhat endanged;

† The mean value is calculated by quantifying all individual responses into 1, 2, 3, 4, 5 marks according to their degree of positive level, where 1 is the lowest

* Significant change and 5 the highest, and then calculate the sample mean.



Appraisal of HK Government's performance in handling novel coronavirus pneumonia



HONG KONG PUBLIC OPINION PROGRAM

HONG KONG PUBLIC OPINION RESEARCH INSTITUTE

香港民意研究所 之 香港民意研究計劃

Community Democracy Project - Community Health Module
Post-Epidemic Normality Resumption Index (PENRI)

Latest Results
August 28, 2020

Contact Information - PENRI

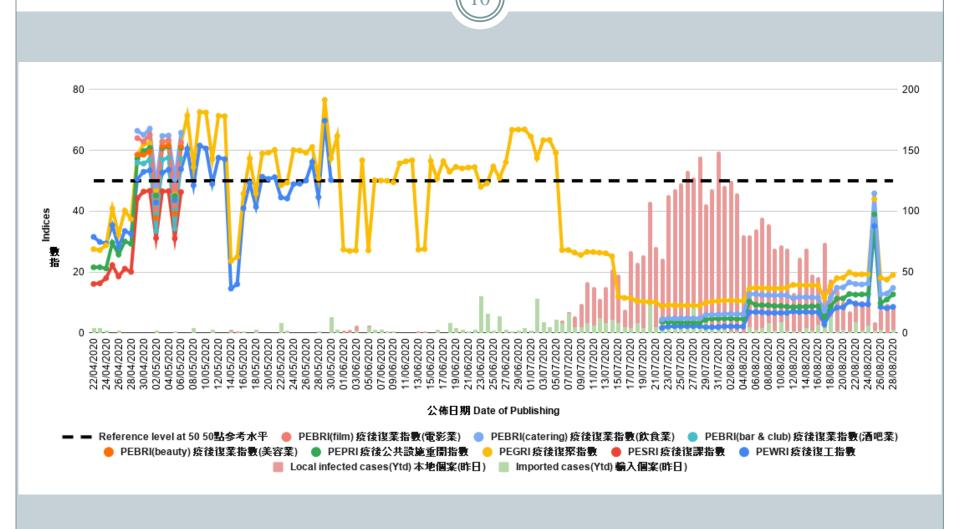
8

	HKPOP Panel
Date of survey	August 24, 3pm – August 27, 3pm
Survey method	Online survey
Target population	Hong Kong residents aged 12+
Total sample size	17,503
Response rate	17.2%
Sampling error	Sampling error of percentages at +/-1% at 95% confidence level
Weighting method	The figures are rim-weighted according to 1) gender-age distribution of Hong Kong population and by District Councils population figures from Census and Statistics Department; 2) Voting results of District Councils Election from Registration and Electoral Office; 3) rating distribution of Chief Executive from regular tracking surveys.

Survey Result - PENRI

Date of Publication	12/8	13/8	14/8	15/8	16/8	17/8	18/8	19/8	20/8	21/8	22/8	23/8	24/8	25/8	26/8	27/8	28/8
Imported Cases(Ytd)	1	1	4	2	7	4	13	1	3	1	9	2	6	2	3	0	3
Local Infection Cases(Ytd)	32	61	65	46	39	70	31	35	23	17	18	24	19	7	16	24	18
Post-Epidemic Work Resumption Index (PEWRI)	7.1	6.9	7.0	6.9	6.9	2.8	6.8	8.3	8.5	10.3	9.6	9.4	9.4	35.1	8.5	8.2	8.6
Post-Epidemic Public-Facilities Re-open Index (PEPRI)	8.5	8.6	8.6	8.8	8.8	5.2	8.7	11.3	11.4	12.8	12.6	12.7	12.8	39.0	9.8	11.0	12.7
Post-Epidemic Gathering Resumption Index (PEGRI)	15.8	15.7	15.7	15.7	15.6	11.5	15.5	18.0	18.1	19.9	19.2	19.3	19.3	44.0	18.1	17.5	19.1
Post-Epidemic Business Resumption Index (PEBRI) (catering)	11.4	11.8	11.8	11.7	11.6	7.3	11.5	14.9	15.0	16.6	16.1	16.0	16.2	45.9	12.6	13.0	14.8

Survey Result - PENRI



HONG KONG PUBLIC OPINION PROGRAM

HONG KONG PUBLIC OPINION RESEARCH INSTITUTE

香港民意研究所 之 香港民意研究計劃

"We Hongkongers" Panel Survey
Latest Results
August 28, 2020

Contact Information - "We Hongkongers" Panel Survey

12

	HKPOP Panel
Date of survey	August 24, 3pm – August 27, 3pm
Survey method	Online survey
Target population	Hong Kong residents aged 12+
Total sample size	17,460
Response rate	17.1%
Sampling error	Sampling error of percentages at +/-1% at 95% confidence level
Weighting method	Rim-weighted according to 1) gender-age distribution, educational attainment (highest level attended) distribution, economic activity status distribution of Hong Kong population and by District Councils population figures from Census and Statistics Department; 2) Voting results of District Councils Election from Registration and Electoral Office; 3) rating distribution of Chief Executive from regular tracking surveys.

Survey Result - "We Hongkongers" Panel Survey

- <u>Latest</u> Date of survey: 24-27/8/2020
- Question: Which of the following ways should LegCo members of the democratic camp handle the controversy of staying or leaving LegCo? (Multiple response)

	Pro-democracy camp supporters (n=14,563)	Non-pro-democracy camp supporters* (n=1,491)	Combined^ (n=16,054)
Everybody stays	27%	20%	24%
Everybody leaves	50%	58%	54%
Some stay some leave, decided collectively by the democrats	16%	7%	12%
Individual councillors decide	11%	17%	14%
Others (e.g. Polling, Referendum, Everyone leaves except the 4 who had been DQ)	9%	2%	6%
Don't know / hard to say	2%	2%	2%

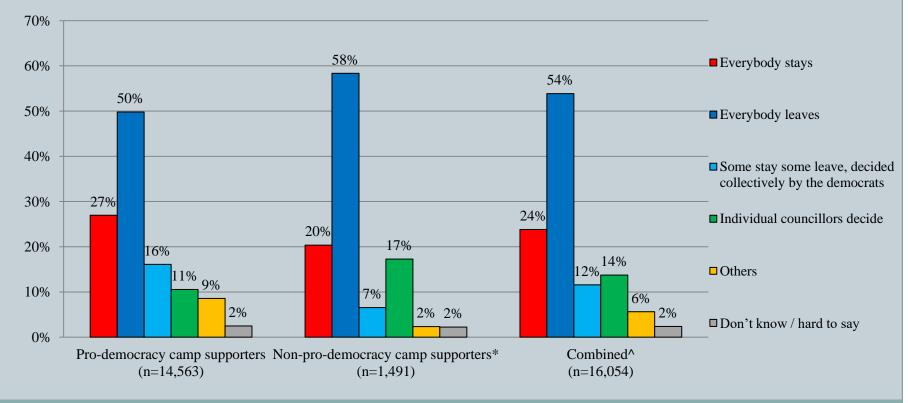
^{*} Include: pro-establishment camp supporters, centrist supporters, no political inclination / politically neutral / do not belong to any camp

[^] The aggregated figures come from adjusting the by-group weighted figures using ratio of "pan-democratic" vs "non-pan-democratic" collected in regular tracking survey.

Survey Result - "We Hongkongers" Panel Survey

14)

- Latest Date of survey: 24-27/8/2020
- Question: Which of the following ways should LegCo members of the democratic camp handle the controversy of staying or leaving LegCo? (Multiple response)



^{*} Include: pro-establishment camp supporters, centrist supporters, no political inclination / politically neutral / do not belong to any camp

[^] The aggregated figures come from adjusting the by-group weighted figures using ratio of "pan-democratic" vs "non-pan-democratic" collected in regular tracking survey.

Survey Result - "We Hongkongers" Panel Survey

- Latest Date of survey: 24-27/8/2020
- Question: Which of the following ways should LegCo members of the democratic camp handle the controversy of staying or leaving LegCo?

	Pro-democracy camp supporters (n=14,563)	Non-pro-democracy camp supporters* (n=1,491)	Combined^ (n=16,054)		
Only choose: Everybody stays	22%	16%	19%		
Only choose: Everybody leaves	42%	55%	48%		
Only choose: Some stay some leave, decided collectively by the democrats	9%	5%	7%		
Only choose: Individual councillors decide	7%	15%	11%		
Only choose: Others (e.g. Polling, Referendum, Everyone leaves except the 4 who had been DQ)	4%	1%	3%		
Choose more than one options	13%	6%	10%		
Don't know / hard to say	2%	2%	2%		
Total	100%	100%	100%		

^{*} Include: pro-establishment camp supporters, centrist supporters, no political inclination / politically neutral / do not belong to any camp

[^] The aggregated figures come from adjusting the by-group weighted figures using ratio of "pan-democratic" vs "non-pan-democratic" collected in regular tracking survey.