### HONG KONG PUBLIC OPINION PROGRAM

HONG KONG PUBLIC OPINION RESEARCH INSTITUTE

香港民意研究所 之 香港民意研究計劃

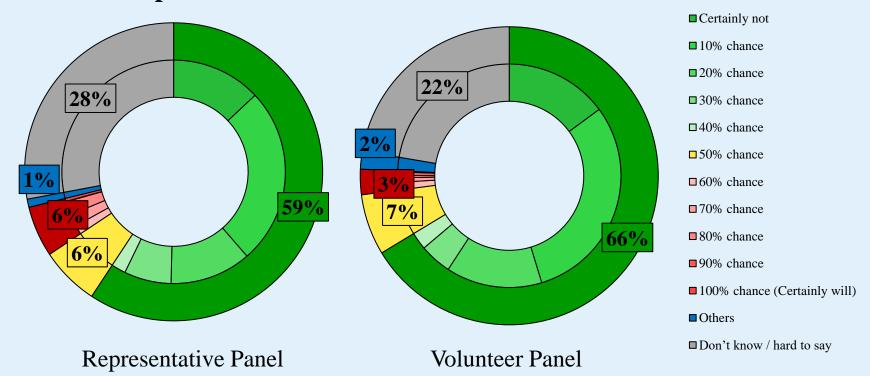
Community Democracy Project Community Health Module
Latest Results
September 18, 2020

## **Contact Information - Community Health Module**

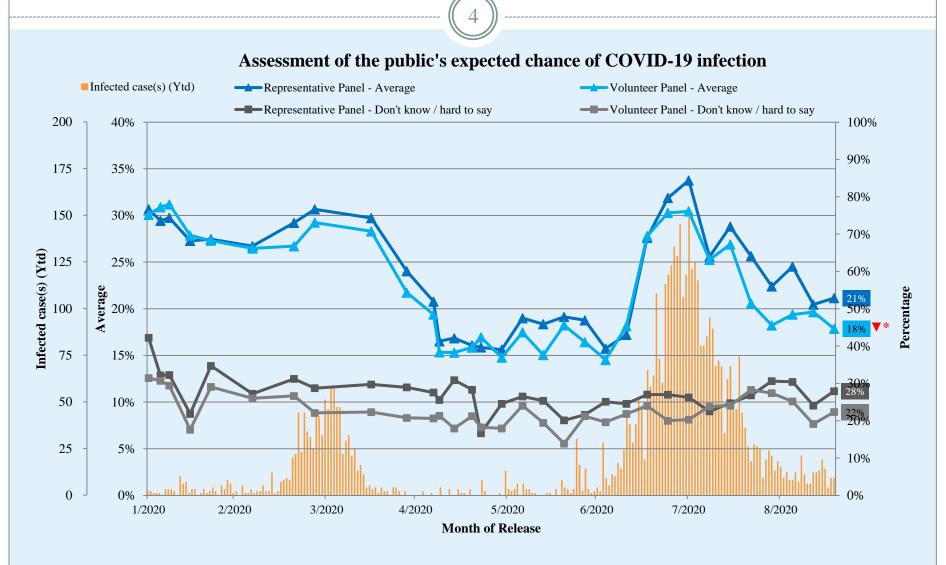
1		
//		
	2	
$/\!/$	_	]]
1	=	/

	HKPOP Panel							
Date of survey	September 10, 3pm – September 17, 3pm							
Survey method	Online survey							
Towast manufaction	Hong Kong residents aged 12+							
Target population	Representative Panel	Volunteer Panel						
Total sample size	900	12,060						
Response rate	10.0%	12.7%						
Sampling error	Sampling error of percentages at +/-3% at 95% confidence level	Sampling error of percentages at +/-1% at 95% confidence level						
Weighting method	The figures are rim-weighted according to 1) gender-age distribution of Hong Kong population and by District Councils population figures from Census and Statistics Department; 2) Voting results of District Councils Election from Registration and Electoral Office; 3) rating distribution of Chief Executive from regular tracking surveys.							

- Latest survey period: 10-17/9/2020
- Question: How likely do you think it is that you will contract novel coronavirus pneumonia over the next one month?



<sup>^</sup> Answer options included: 0-10 rating scale, others and don't know / hard to say.



<sup>^</sup> Answer options included: 0-10 rating scale, others and don't know / hard to say.

- Latest survey period: 10-17/9/2020
- Last survey period: 3-10/9/2020 (Representative Panel N=816 Volunteer Panel N=11,573)
- Second last survey period: 27/8-3/9/2020 (Representative Panel N=968 Volunteer Panel N=14,107)

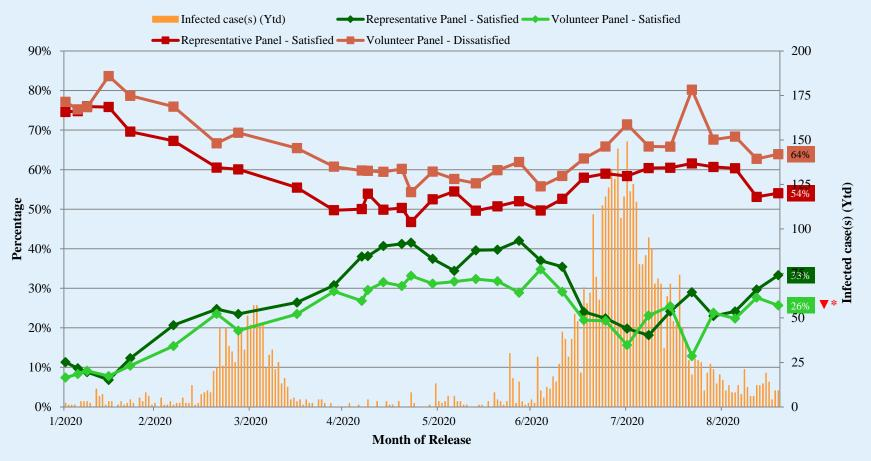
Opinion Question^		Rep	resentative	Panel (N=900) Volunteer Panel (N=12,048)					
Opinion Quest	1011^	Satisfied	Half-half	Half-half Dissatisfied		Satisfied	Half-half	Dissatisfied	Mean <sup>†</sup>
Q2 How satisfied or dissatisfied are	Latest	33%	13%	54%	2.5	26%▼*	10%▲*	64%	2.1▼*
you with the government's performance in	Last	30%	16%	53%	2.3	28%	9%	63%	2.2
handling novel coronavirus pneumonia?	Second Last	24%	15%	60%	2.2	22%	7%	68%	2.0

<sup>^</sup> Answer options included: very much satisfied, somewhat satisfied, half-half, somewhat dissatisfied, very much dissatisfied and don't know / hard to say † The mean value is calculated by quantifying all individual responses into 1, 2, 3, 4, 5 marks according to their degree of positive level, where 1 is the lowest and 5 the highest, and then calculate the sample mean.

\* Significant change

6

### Appraisal of HK Government's performance in handling novel coronavirus pneumonia



### HONG KONG PUBLIC OPINION PROGRAM

HONG KONG PUBLIC OPINION RESEARCH INSTITUTE

香港民意研究所 之 香港民意研究計劃

Community Democracy Project - Community Health Module
Post-Epidemic Normality Resumption Index (PENRI)

Latest Results
September 18, 2020

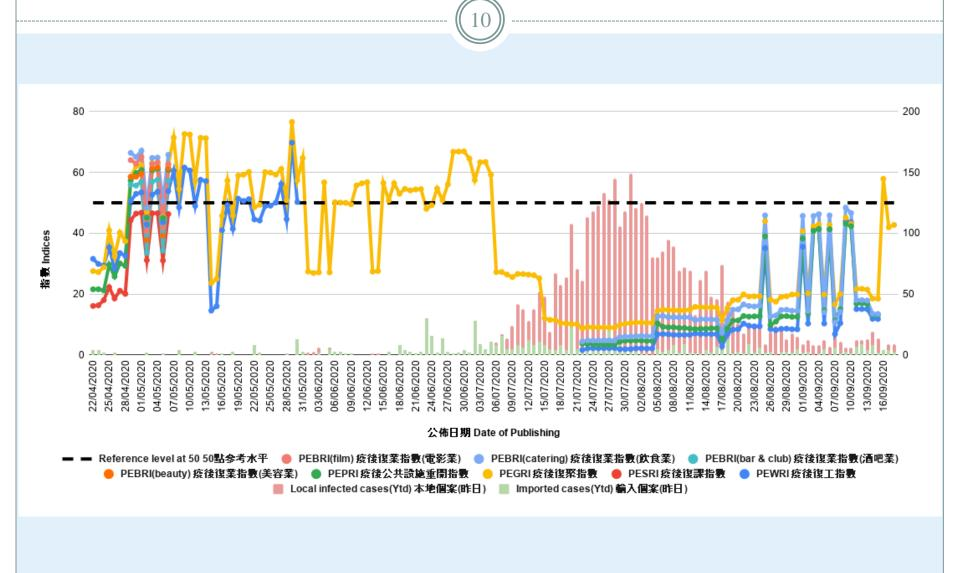
## **Contact Information - PENRI**

	HKPOP Panel
Date of survey	September 7, 3pm – September 17, 3pm
Survey method	Online survey
Target population	Hong Kong residents aged 12+
Total sample size	12,955
Response rate	12.5%
Sampling error	Sampling error of percentages at +/-1% at 95% confidence level
Weighting method	The figures are rim-weighted according to 1) gender-age distribution of Hong Kong population and by District Councils population figures from Census and Statistics Department; 2) Voting results of District Councils Election from Registration and Electoral Office; 3) rating distribution of Chief Executive from regular tracking surveys.

# **Survey Result - PENRI**

Date of Publication	2/9	3/9	4/9	5/9	6/9	7/9	8/9	9/9	10/9	11/9	12/9	13/9	14/9	15/9	16/9	17/9	18/9
Imported Cases(Ytd)	3	0	1	5	0	6	1	3	1	7	9	4	8	2	4	4	3
<b>Local Infection Cases(Ytd)</b>	9	8	7	7	7	15	10	3	5	5	3	9	11	12	0	5	6
Post-Epidemic Work Resumption Index (PEWRI)	10.3	41.1	41.4	10.4	41.3	6.9	10.5	43.9	43.6	15.1	15.1	15.1	11.9	11.9	/	/	/
Post-Epidemic Public-Facilities Re-open Index (PEPRI)	13.7	40.8	41.4	14.7	41.3	11.3	15.1	43.1	42.3	16.9	17.0	16.8	13.2	13.2	/	/	/
Post-Epidemic Gathering Resumption Index (PEGRI)	20.3	42.3	43.0	19.8	42.8	16.7	20.0	45.1	43.1	21.7	21.8	21.5	18.6	18.5	57.9	42.0	42.7
Post-Epidemic Business Resumption Index (PEBRI) (catering)	14.5	45.7	46.3	14.0	45.9	10.8	14.3	48.4	46.6	18.0	18.0	17.9	13.6	13.5	/	/	/

## **Survey Result - PENRI**



### HONG KONG PUBLIC OPINION PROGRAM

HONG KONG PUBLIC OPINION RESEARCH INSTITUTE

香港民意研究所 之 香港民意研究計劃

"We Hongkongers" Panel Survey
Latest Results
September 18, 2020

## **Contact Information - "We Hongkongers" Panel Survey**

	HKPOP Panel
Date of survey	September 14, 3pm – September 17, 3pm
Survey method	Online survey
Target population	Hong Kong residents aged 12+
Total sample size	12,696
Response rate	12.2%
Sampling error	Sampling error of percentages at +/-1% at 95% confidence level
Weighting method	Rim-weighted according to 1) gender-age distribution, educational attainment (highest level attended) distribution, economic activity status distribution of Hong Kong population and by District Councils population figures from Census and Statistics Department; 2) Voting results of District Councils Election from Registration and Electoral Office; 3) rating distribution of Chief Executive from regular tracking surveys.

## Survey Result - "We Hongkongers" Panel Survey

- <u>Latest</u> Date of survey: 14-17/9/2020
- Question: There is a view that Hong Kong government should request the Guangdong government to extradite the 12 Hong Kong people intercepted by the Guangdong coast guard back to Hong Kong as soon as possible, so that their cases can be followed up in Hong Kong. How much do you support or oppose this view?

	Pro-democ suppo (n=11	orters	camp su	democracy pporters* 1,059)	Combined^ (n=12,061)		
Very much support	80%	010/	25%	200/	52%	600/	
Somewhat support	10%	<b>91%</b>	5%	30%	7%	60%	
Half-half	39	%	8	3%	5%		
Somewhat oppose	1%	50/	11%	570/	6%	210/	
Very much oppose	4%	5%	47%	57%	25%	31%	
Don't know/Hard to say	2%		5	<b>1%</b>	3%		
Mean <sup>†</sup>	4.7		2	2.5	3.6		

<sup>\*</sup> Include: pro-establishment camp supporters, centrist supporters, no political inclination / politically neutral / do not belong to any camp

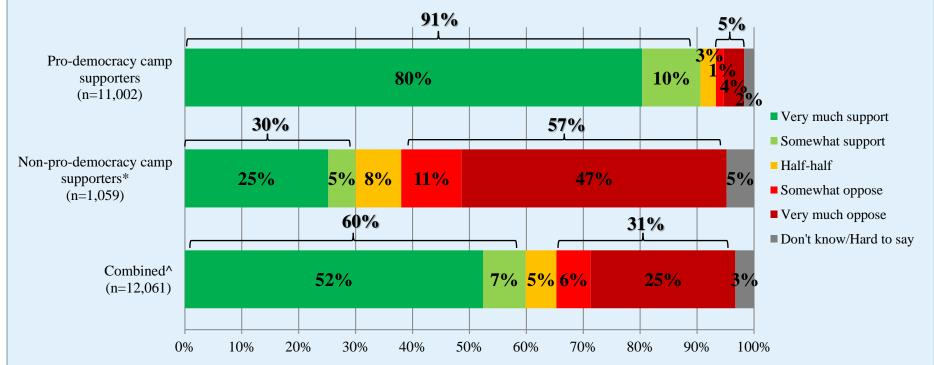
<sup>^</sup> The aggregated figures come from adjusting the by-group weighted figures using ratio of "pan-democratic" vs "non-pan-democratic" collected in regular tracking survey.

<sup>†</sup> The mean value is calculated by quantifying all individual responses into 1, 2, 3, 4, 5 marks according to their degree of positive level, where 1 is the lowest and 5 the highest, and then calculate the sample mean.

## Survey Result - "We Hongkongers" Panel Survey

14)

- <u>Latest</u> Date of survey: 14-17/9/2020
- Question: There is a view that Hong Kong government should request the Guangdong government to extradite the 12 Hong Kong people intercepted by the Guangdong coast guard back to Hong Kong as soon as possible, so that their cases can be followed up in Hong Kong. How much do you support or oppose this view?



<sup>\*</sup> Include: pro-establishment camp supporters, centrist supporters, no political inclination / politically neutral / do not belong to any camp

<sup>^</sup> The aggregated figures come from adjusting the by-group weighted figures using ratio of "pan-democratic" vs "non-pan-democratic" collected in regular tracking survey.