### HONG KONG PUBLIC OPINION PROGRAM

HONG KONG PUBLIC OPINION RESEARCH INSTITUTE

香港民意研究所 之 香港民意研究計劃

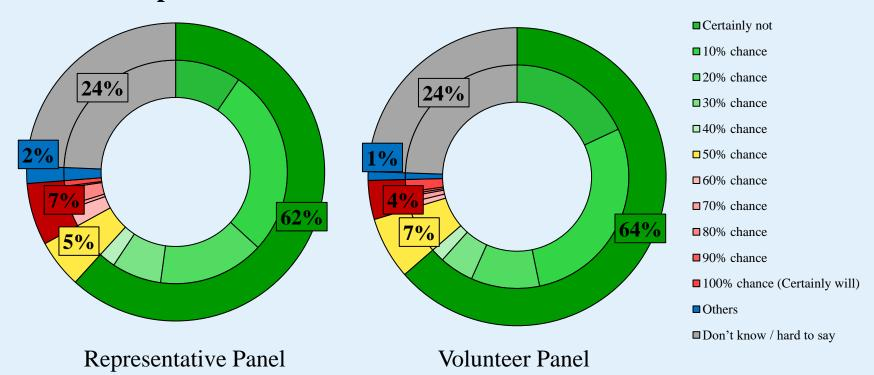
Community Democracy Project Community Health Module
Latest Results
September 25, 2020

## **Contact Information - Community Health Module**

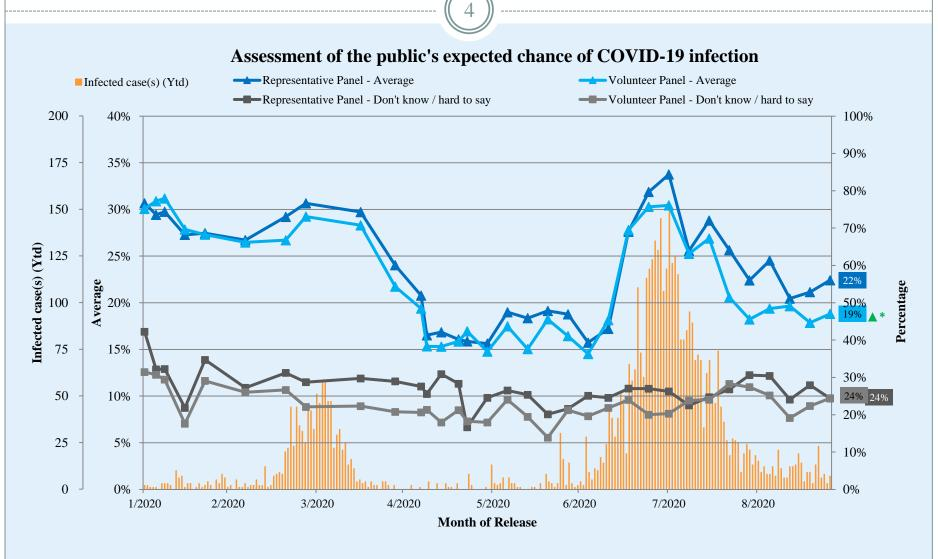
1		
/		
$\mathbb{I}$	7	
//		//
, ,		

	HKPOP Panel							
Date of survey	September 17, 3pm – September 24, 3pm							
Survey method	Online survey							
Towast manufaction	Hong Kong resid	lents aged 12+						
Target population	Representative Panel	Volunteer Panel						
Total sample size	946	12,234						
Response rate	10.3%	12.9%						
Sampling error	Sampling error of percentages at +/-3% at 95% confidence level	Sampling error of percentages at +/-1% at 95% confidence level						
Weighting method	The figures are rim-weighted according to 1) gender-age distribution of Hong Kong population and by District Councils population figures from Census and Statistics Department; 2) Voting results of District Councils Election from Registration and Electoral Office; 3) rating distribution of Chief Executive from regular tracking surveys.							

- Latest survey period: 17-24/9/2020
- Question: How likely do you think it is that you will contract novel coronavirus pneumonia over the next one month?



<sup>^</sup> Answer options included: 0-10 rating scale, others and don't know / hard to say.



<sup>^</sup> Answer options included: 0-10 rating scale, others and don't know / hard to say.

- Latest survey period: 17-24/9/2020
- Last survey period: 10-17/9/2020 (Representative Panel N=900 Volunteer Panel N=12,048)
- Second last survey period: 3-10/9/2020 (Representative Panel N=816 Volunteer Panel N=11,573)

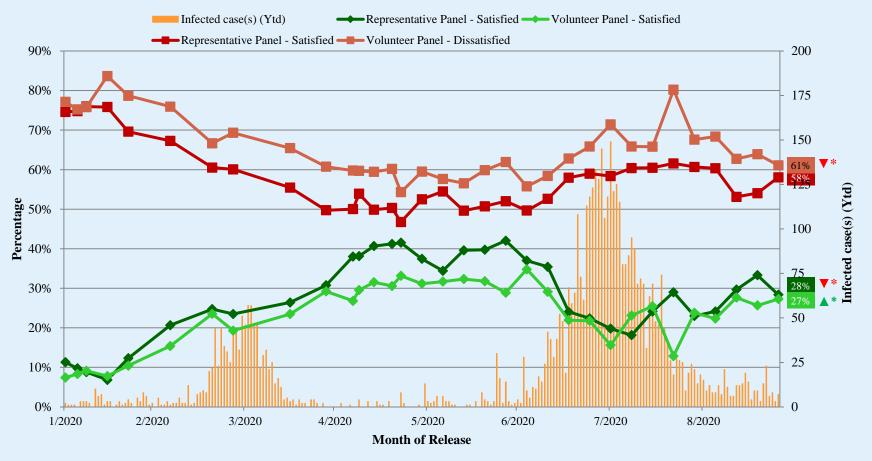
Oninian Over	Rep	resentative	Panel (N=9	945)	Volunteer Panel (N=12,226)					
<b>Opinion Quest</b>	1011	Satisfied	Half-half	Dissatisfied	Mean <sup>†</sup>	Satisfied	Half-half	Dissatisfied	Mean <sup>†</sup>	
Q2 How satisfied or dissatisfied are	Latest	28%▼*	14%	58%	2.3	27%*	10%	61%▼*	2.2▲*	
you with the government's performance in	Last	33%	13%	54%	2.5	26%	10%	64%	2.1	
handling novel coronavirus pneumonia?	Second Last	30%	16%	53%	2.3	28%	9%	63%	2.2	

<sup>^</sup> Answer options included: very much satisfied, somewhat satisfied, half-half, somewhat dissatisfied, very much dissatisfied and don't know / hard to say † The mean value is calculated by quantifying all individual responses into 1, 2, 3, 4, 5 marks according to their degree of positive level, where 1 is the lowest and 5 the highest, and then calculate the sample mean.

\* Significant change

6

### Appraisal of HK Government's performance in handling novel coronavirus pneumonia



### HONG KONG PUBLIC OPINION PROGRAM

HONG KONG PUBLIC OPINION RESEARCH INSTITUTE

香港民意研究所 之 香港民意研究計劃

Community Democracy Project - Community Health Module
Post-Epidemic Normality Resumption Index (PENRI)

Latest Results
September 25, 2020

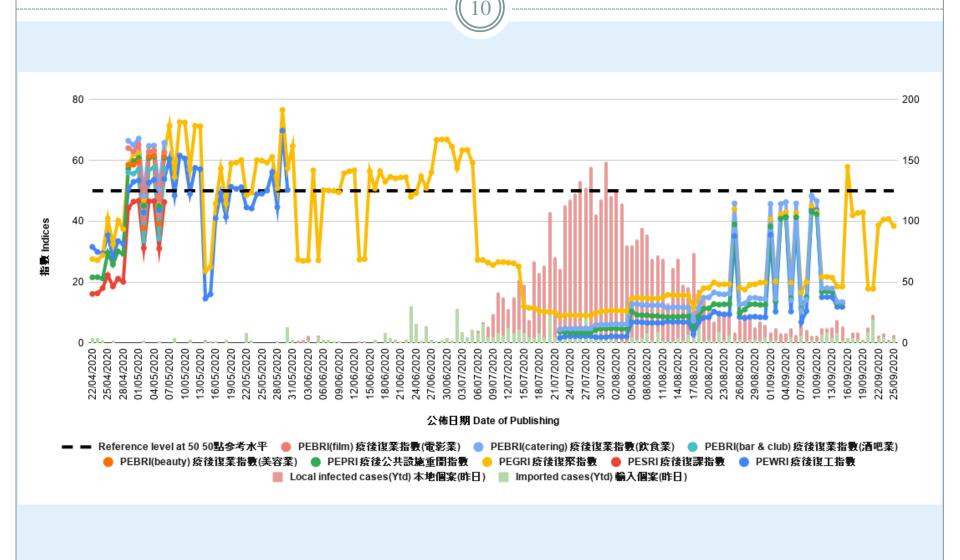
## **Contact Information - PENRI**

	HKPOP Panel
Date of survey	September 15, 3pm – September 24, 3pm
Survey method	Online survey
Target population	Hong Kong residents aged 12+
Total sample size	12,957
Response rate	12.5%
Sampling error	Sampling error of percentages at +/-1% at 95% confidence level
Weighting method	The figures are rim-weighted according to 1) gender-age distribution of Hong Kong population and by District Councils population figures from Census and Statistics Department; 2) Voting results of District Councils Election from Registration and Electoral Office; 3) rating distribution of Chief Executive from regular tracking surveys.

# **Survey Result - PENRI**

Date of Publication	9/9	10/9	11/9	12/9	13/9	14/9	15/9	16/9	17/9	18/9	19/9	20/9	21/9	22/9	23/9	24/9	25/9
Imported Cases(Ytd)	3	1	7	9	4	8	2	4	4	3	1	9	19	4	5	1	4
<b>Local Infection Cases(Ytd)</b>	3	5	5	3	9	11	12	0	5	6	2	4	4	2	3	2	3
Post-Epidemic Work Resumption Index (PEWRI)	43.9	43.6	15.1	15.1	15.1	11.9	11.9	/	/	/	/	/	/	/	/	/	/
Post-Epidemic Public-Facilities Re-open Index (PEPRI)	43.1	42.3	16.9	17.0	16.8	13.2	13.2	/	/	/	/	/	/	/	/	/	/
Post-Epidemic Gathering Resumption Index (PEGRI)	45.1	43.1	21.7	21.8	21.5	18.6	18.5	57.9	42.0	42.7	42.9	17.8	17.8	38.7	40.5	40.8	38.4
Post-Epidemic Business Resumption Index (PEBRI) (catering)	48.4	46.6	18.0	18.0	17.9	13.6	13.5	/	/	/	/	/	/	/	/	/	/

## **Survey Result - PENRI**



### HONG KONG PUBLIC OPINION PROGRAM

HONG KONG PUBLIC OPINION RESEARCH INSTITUTE

香港民意研究所 之 香港民意研究計劃

"We Hongkongers" Panel Survey
Latest Results
September 25, 2020

## **Contact Information - "We Hongkongers" Panel Survey**

	HKPOP Panel
Date of survey	September 21, ~11pm – September 24, 3pm
Survey method	Online survey
Target population	Hong Kong residents aged 12+
Total sample size	5,971*
Response rate	5.7%
Sampling error	Sampling error of percentages at +/-1% at 95% confidence level
Weighting method	Rim-weighted according to 1) gender-age distribution, educational attainment (highest level attended) distribution, economic activity status distribution of Hong Kong population and by District Councils population figures from Census and Statistics Department; 2) Voting results of District Councils Election from Registration and Electoral Office; 3) rating distribution of Chief Executive from regular tracking surveys.

<sup>\*</sup> The original answer options are "Very much support / Somewhat support / Half-half / Somewhat oppose / Very much oppose", POP changed the wording to "Very much support (the suspension) / Somewhat support (the suspension) / Half-half / Somewhat oppose (the suspension) / Very much oppose (the suspension)" at about 11 o'clock on the night of 21 September. This survey results only include those samples collected after the update.

## Survey Result - "We Hongkongers" Panel Survey

- <u>Latest</u> Date of survey: 21-24/9/2020
- Question: There is a view that the government should suspend the "Lantau Tomorrow Vision Project" which would cost at least \$600 billion. How much do you support or oppose this view?

	Pro-democ suppo (n=5,	orters	camp su	democracy pporters* :542)	Combined^ (n=5,705)		
Very much support (the suspension)	60%	61%	16%	22%	38%	41%	
Somewhat support (the suspension)	2%	5 0170	6%	J 22%	4%	J 41%	
Half-half	1%		1	1%	6%		
Somewhat oppose (the suspension)	3%	270/	14%	62%	9%	500/	
Very much oppose (the suspension)	34%	37%	48%	02%	41%	<b>50%</b>	
Don't know/Hard to say	<1%		4	1%	2%		
Mean <sup>†</sup>	3.5		2	2.2	2.9		

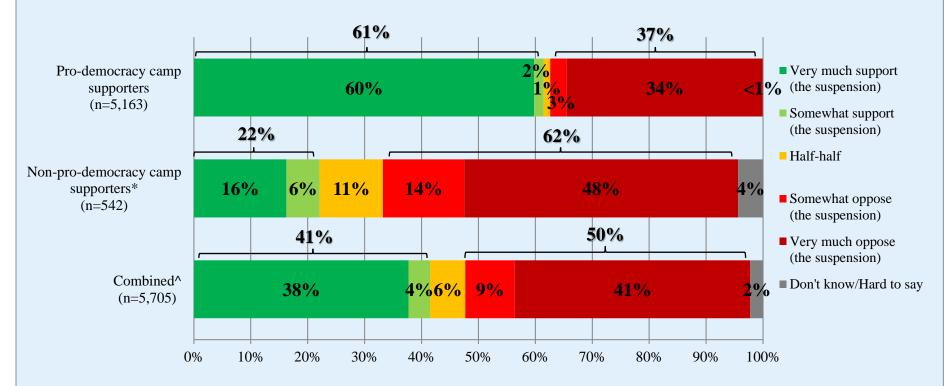
<sup>\*</sup> Include: pro-establishment camp supporters, centrist supporters, no political inclination / politically neutral / do not belong to any camp

<sup>^</sup> The aggregated figures come from adjusting the by-group weighted figures using ratio of "pan-democratic" vs "non-pan-democratic" collected in regular tracking survey.

<sup>†</sup> The mean value is calculated by quantifying all individual responses into 1, 2, 3, 4, 5 marks according to their degree of positive level, where 1 is the lowest and 5 the highest, and then calculate the sample mean.

## Survey Result - "We Hongkongers" Panel Survey

- 14)
- Latest Date of survey: 21-24/9/2020
- Question: There is a view that the government should suspend the "Lantau Tomorrow Vision Project" which would cost at least \$600 billion. How much do you support or oppose this view?



<sup>\*</sup> Include: pro-establishment camp supporters, centrist supporters, no political inclination / politically neutral / do not belong to any camp

<sup>^</sup> The aggregated figures come from adjusting the by-group weighted figures using ratio of "pan-democratic" vs "non-pan-democratic" collected in regular tracking survey.