

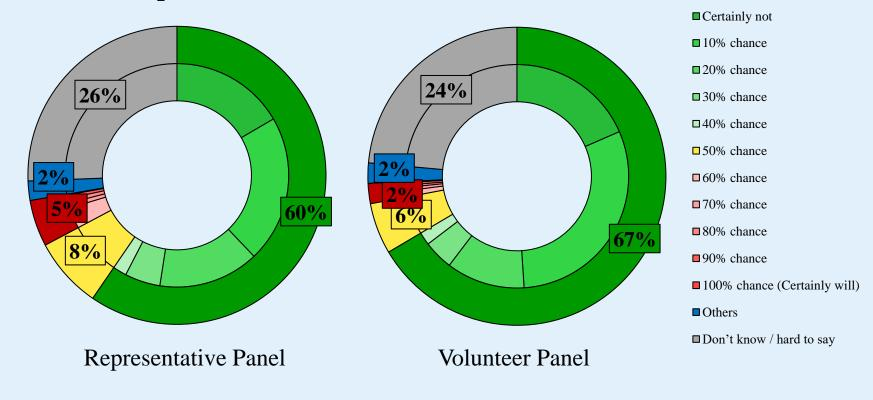
Community Democracy Project -Community Health Module Latest Results October 6, 2020

Contact Information - Community Health Module

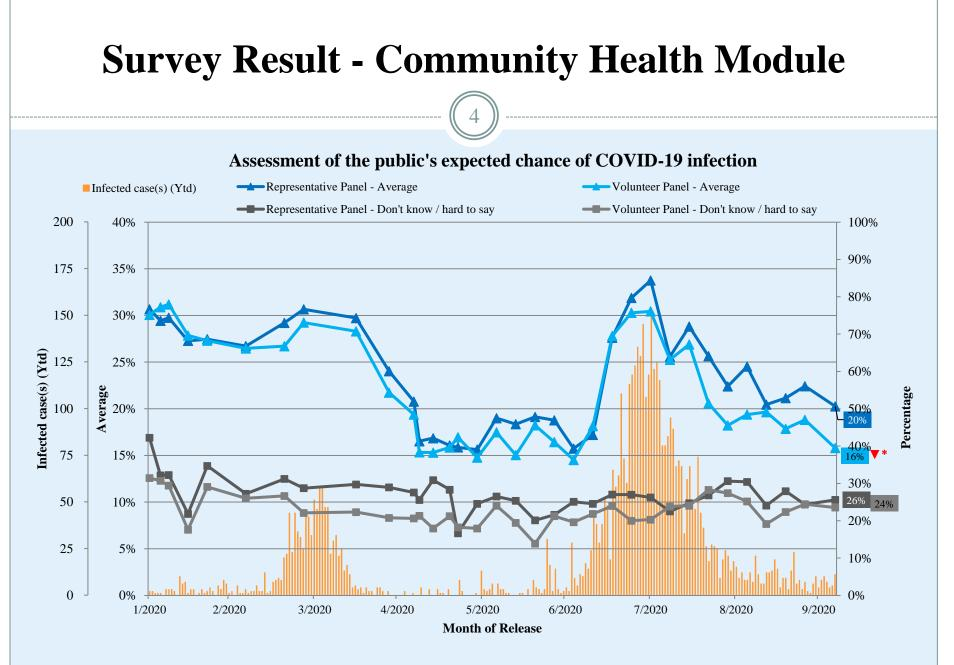
	HKPOP Panel							
Date of survey	September 24, 3pm – October 5, 3pm							
Survey method	Online survey							
Torget population	Hong Kong resid	lents aged 12+						
Target population	Representative Panel	Volunteer Panel						
Total sample size	833	10,936						
Response rate	9.1%	11.4%						
Sampling error	Sampling error of percentages at +/-3% at 95% confidence levelSampling error of percentages +/-1% at 95% confidence level							
Weighting method	The figures are rim-weighted according to 1) gender-age distribution of Hong Kong population and by District Councils population figures from Census and Statistics Department; 2) Voting results of District Councils Election from Registration and Electoral Office; 3) rating distribution of Chief Executive from regular tracking surveys.							

Survey Result - Community Health Module

- Latest survey period: 24/9-5/10/2020
- Question: How likely do you think it is that you will contract novel coronavirus pneumonia over the next one month?



^ Answer options included: 0-10 rating scale, others and don't know / hard to say.



^ Answer options included: 0-10 rating scale, others and don't know / hard to say.

* Significant change

Survey Result - Community Health Module

- <u>Latest</u> survey period: 24/9-5/10/2020
- Last survey period: 17-24/9/2020 (Representative Panel N=945 Volunteer Panel N=12,226)
- Second last survey period: 10-17/9/2020 (Representative Panel N=900 Volunteer Panel N=12,048)

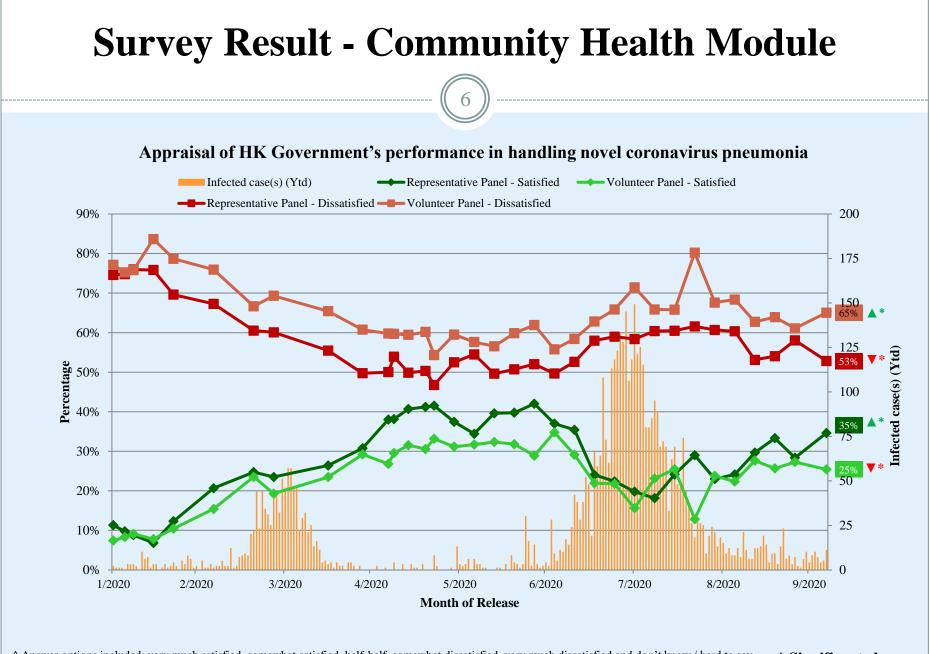
Opinion Ouest	Rep	resentative	Panel (N=8	832)	Volunteer Panel (N=10,925)					
Opinion Quest	1011	Satisfied	Half-half	Dissatisfied	Mean [†]	Satisfied	Half-half	Dissatisfied	Mean [†]	
Q2 How satisfied or dissatisfied are	Latest	35% 🔺*	13%	53%▼ *	2.5	25% 🔻*	9% 🔻*	65% ▲ *	2.1 🔻	
you with the government's performance in	Last	28%	14%	58%	2.3	27%	10%	61%	2.2	
handling novel coronavirus pneumonia?	Second Last	33%	13%	54%	2.5	26%	10%	64%	2.1	

^ Answer options included: very much satisfied, somewhat satisfied, half-half, somewhat dissatisfied, very much dissatisfied and don't know / hard to say

† The mean value is calculated by quantifying all individual responses into 1, 2, 3, 4, 5 marks according to their degree of positive level, where 1 is the lowest

and 5 the highest, and then calculate the sample mean.

* Significant change



[^] Answer options included: very much satisfied, somewhat satisfied, half-half, somewhat dissatisfied, very much dissatisfied and don't know / hard to say. * Significant change



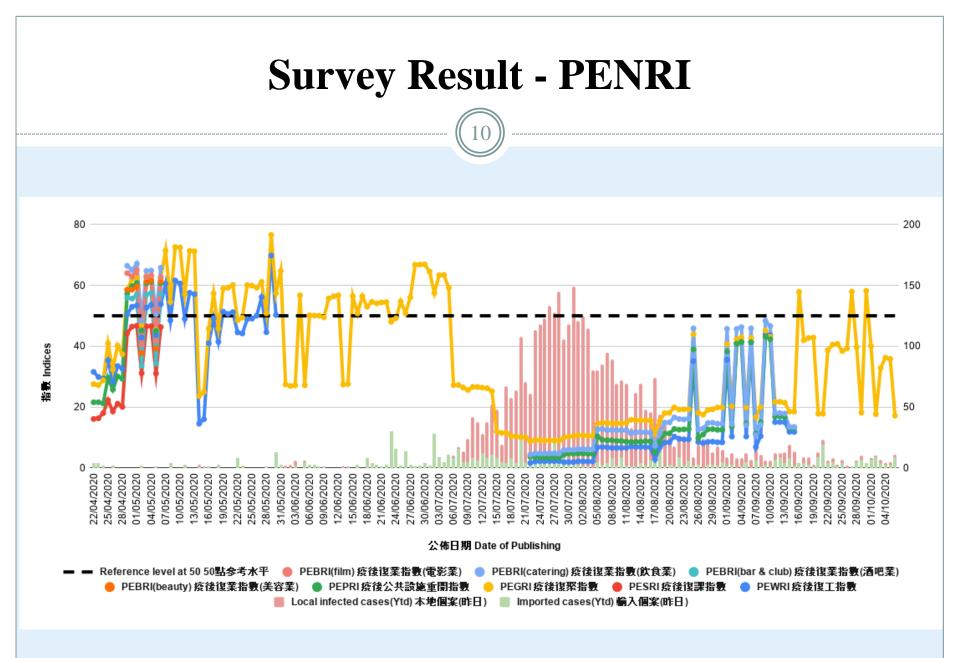
Community Democracy Project - Community Health Module Post-Epidemic Normality Resumption Index (PENRI) Latest Results October 6, 2020

Contact Information - PENRI

	HKPOP Panel
Date of survey	September 21, 3pm – October 5, 3pm
Survey method	Online survey
Target population	Hong Kong residents aged 12+
Total sample size	11,783
Response rate	11.2%
Sampling error	Sampling error of percentages at +/-1% at 95% confidence level
Weighting method	The figures are rim-weighted according to 1) gender-age distribution of Hong Kong population and by District Councils population figures from Census and Statistics Department; 2) Voting results of District Councils Election from Registration and Electoral Office; 3) rating distribution of Chief Executive from regular tracking surveys.

Survey Result - PENRI

Date of Publication	<u>20/9</u>	<u>21/9</u>	<u>22/9</u>	<u>23/9</u>	<u>24/9</u>	<u>25/9</u>	<u>26/9</u>	<u>27/9</u>	<u>28/9</u>	<u>29/9</u>	<u>30/9</u>	<u>1/10</u>	<u>2/10</u>	<u>3/10</u>	<u>4/10</u>	<u>5/10</u>	<u>6/10</u>
Imported Cases(Ytd)	9	19	4	5	1	4	0	1	5	7	4	7	9	4	3	3	9
Local Infection Cases(Ytd)	4	4	2	3	2	3	2	0	1	3	0	1	1	3	1	2	2
Post-Epidemic Gathering Resumption Index (PEGRI)	17.8	17.8	38.7	40.5	40.8	38.4	39.3	57.9	39.7	18.2	58.2	40.1	17.7	32.9	36.2	35.9	17.2





"We Hongkongers" Panel Survey Latest Results October 6, 2020

Contact Information - "We Hongkongers" Panel Survey

	HKPOP Panel
Date of survey	September 30, 5pm – October 5, 3pm
Survey method	Online survey
Target population	Hong Kong residents aged 12+
Total sample size	11,423
Response rate	10.8%
Sampling error	Sampling error of percentages at +/-1% at 95% confidence level
Weighting method	Rim-weighted according to 1) gender-age distribution, educational attainment (highest level attended) distribution, economic activity status distribution of Hong Kong population and by District Councils population figures from Census and Statistics Department; 2) Voting results of District Councils Election from Registration and Electoral Office; 3) rating distribution of Chief Executive from regular tracking surveys.

Survey Result - "We Hongkongers" Panel Survey

- 13
- <u>Latest</u> Date of survey: 30/9-5/10/2020
- Question: The police have recently amended the definition of "media representatives", recognizing only media agencies registered under the Government News and Media Information System (GNMIS), and internationally recognized and reputable non-local media. Membership cards of the Hong Kong Journalists Association and the Hong Kong Press Photographers Association are no longer recognized, as are most student media and recently established online media. How much do you support or oppose this move?

	Pro-democracy camp supporters (n=9,629)	Non-pro-democracy camp supporters* (n=952)	Combined^ (n=10,581)		
Very much support	1%	52%	28%		
Somewhat support	1%	13%	7%		
Half-half	<1%	2%	1%		
Somewhat oppose	3%	6%	4%		
Very much oppose	95%	25%	58%		
Don't know / Hard to say	<1%	3%	1%		
Mean [†]	1.1	3.6	2.4		

* Include: pro-establishment camp supporters, centrist supporters, no political inclination / politically neutral / do not belong to any camp

^ The aggregated figures come from adjusting the by-group weighted figures using ratio of "pan-democratic" vs "non-pan-democratic" collected in regular tracking survey.

† The mean value is calculated by quantifying all individual responses into 1, 2, 3, 4, 5 marks according to their degree of positive level, where 1 is the lowest and 5 the highest, and then calculate the sample mean.

Survey Result - "We Hongkongers" Panel Survey

- <u>Latest</u> Date of survey: 30/9-5/10/2020
- Question: The police have recently amended the definition of "media representatives", recognizing only media agencies registered under the Government News and Media Information System (GNMIS), and internationally recognized and reputable non-local media. Membership cards of the Hong Kong Journalists Association and the Hong Kong Press Photographers Association are no longer recognized, as are most student media and recently established online media. How much do you support or oppose this move?

