## HONG KONG PUBLIC OPINION PROGRAM

HONG KONG PUBLIC OPINION RESEARCH INSTITUTE

香港民意研究所 之 香港民意研究計劃

Community Democracy Project Community Health Module
Latest Results
November 20, 2020

## **Contact Information - Community Health Module**

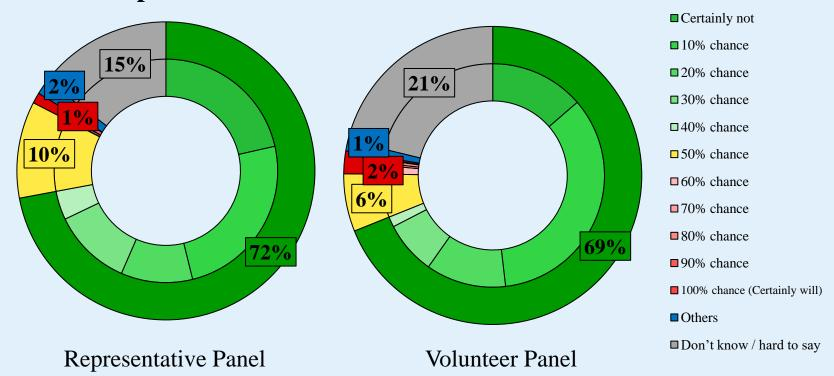
2

	HKPOP Panel							
Date of survey	November 12, 3pm – November 19, 3pm							
Survey method	Online survey							
Torget population	Hong Kong residents aged 12+							
Target population	Representative Panel	Volunteer Panel						
Total sample size	445	4,688						
Response rate	10.5%	10.4%						
Sampling error	Sampling error of percentages at +/-5% at 95% confidence level	Sampling error of percentages at +/-1% at 95% confidence level						
Weighting method	The figures are rim-weighted according to 1) gender-age distribution of Hong Kong population and by District Councils population figures from Census and Statistics Department; 2) Voting results of District Councils Election from Registration and Electoral Office; 3) rating distribution of Chief Executive from regular tracking surveys.							

<sup>#</sup> In order to avoid response fatigue, email invitations are only sent to around half of the panel members under systematic sampling since Nov 2.

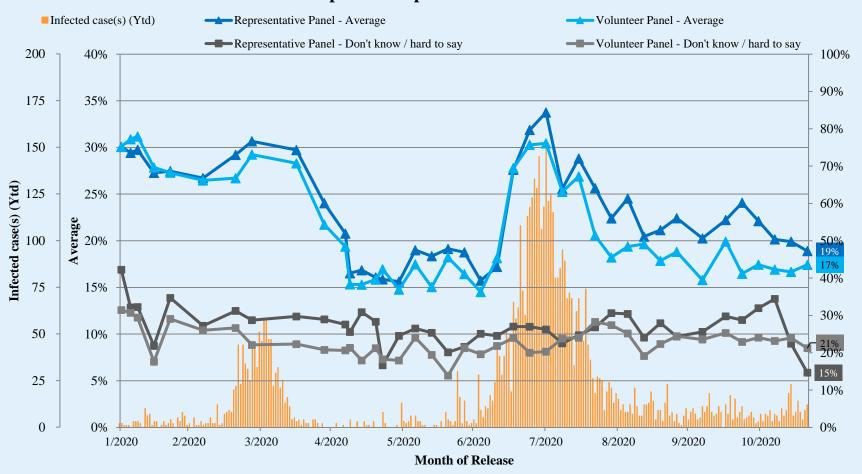
3

- Latest survey period: 12-19/11/2020
- Question: How likely do you think it is that you will contract novel coronavirus pneumonia over the next one month?



<sup>^</sup> Answer options included: 0-10 rating scale, others and don't know / hard to say.





^ Answer options included: 0-10 rating scale, others and don't know / hard to say.

Percentage

- Latest survey period: 12-19/11/2020
- Last survey period: 5-12/11/2020 (Representative Panel N=421 Volunteer Panel N=4,729)
- Second last survey period: 29/10-5/11/2020 (Representative Panel N=482 Volunteer Panel N=5,661)

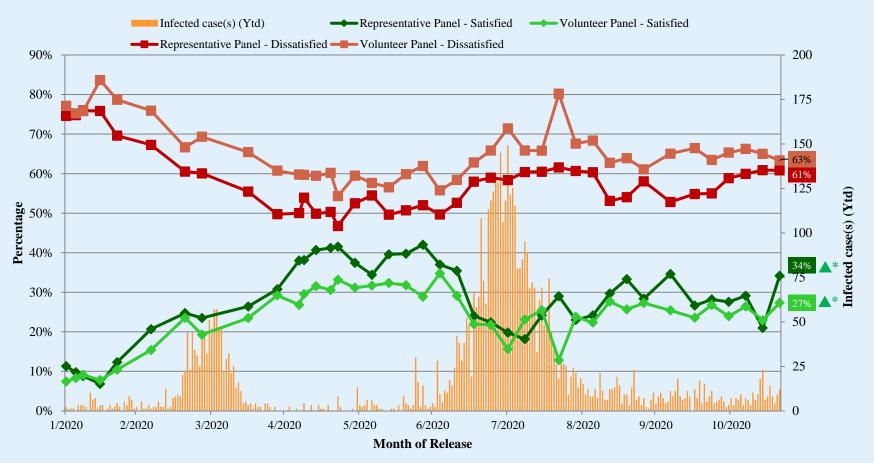
Opinion Question^		Rep	resentative	Panel (N=4	444)	Volunteer Panel (N=4,677)					
		Satisfied	Half-half	Dissatisfied	Mean <sup>†</sup>	Satisfied	Half-half	Dissatisfied	Mean <sup>†</sup>		
Q2 How satisfied or dissatisfied are	Latest	34%*	5%▼*	61%	2.4	27%*	9%▼*	63%	2.2▲*		
you with the government's performance in	21%	17%	61%	2.2	23%	12%	65%	2.1			
handling novel coronavirus pneumonia?	Second Last	29%	10%	60%	2.2	26%	7%	66%	2.1		

<sup>^</sup> Answer options included: very much satisfied, somewhat satisfied, half-half, somewhat dissatisfied, very much dissatisfied and don't know / hard to say † The mean value is calculated by quantifying all individual responses into 1, 2, 3, 4, 5 marks according to their degree of positive level, where 1 is the lowest and 5 the highest, and then calculate the sample mean.

\* Significant change

6

### Appraisal of HK Government's performance in handling novel coronavirus pneumonia



## HONG KONG PUBLIC OPINION PROGRAM

HONG KONG PUBLIC OPINION RESEARCH INSTITUTE

香港民意研究所 之 香港民意研究計劃

Community Democracy Project - Community Health Module
Post-Epidemic Normality Resumption Index (PENRI)

Latest Results
November 20, 2020

## **Contact Information - PENRI**

8

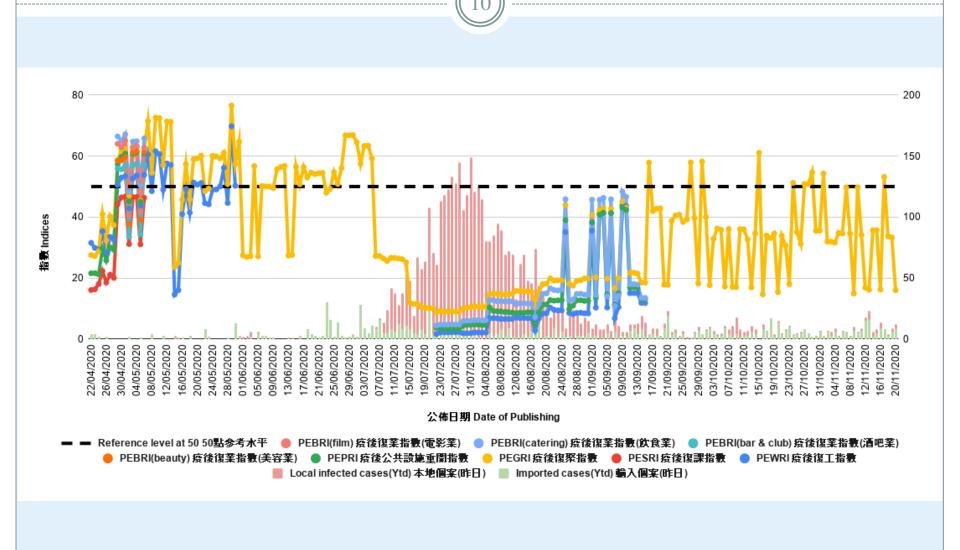
	HKPOP Panel
Date of survey	November 2, 3pm – November 19, 3pm
Survey method	Online survey
Target population	Hong Kong residents aged 12+
Total sample size#	10,130
Response rate	9.6%
Sampling error	Sampling error of percentages at +/-1% at 95% confidence level
Weighting method	The figures are rim-weighted according to 1) gender-age distribution of Hong Kong population and by District Councils population figures from Census and Statistics Department; 2) Voting results of District Councils Election from Registration and Electoral Office; 3) rating distribution of Chief Executive from regular tracking surveys.

# In order to avoid response fatigue, email invitations are only sent to around half of the panel members under systematic sampling since Nov 2.

# **Survey Result - PENRI**

	_	_	_	_	_	_	_	_	_	_	_	_	_		
Date of Publication	<u>6/11</u>	<u>7/11</u>	<u>8/11</u>	<u>9/11</u>	<u>10/11</u>	11/11	12/11	13/11	14/11	<u>15/11</u>	<u>16/11</u>	<u>17/11</u>	<u>18/11</u>	<u>19/11</u>	<u>20/11</u>
Imported Cases(Ytd)	6	6	2	7	6	7	15	16	2	5	9	8	3	6	9
<b>Local Infection Cases(Ytd)</b>	1	0	1	3	0	2	3	7	4	3	5	0	1	3	3
Post-Epidemic Gathering Resumption Index (PEGRI)	34.6	49.7	34.6	14.9	49.8	34.2	16.9	16.2	35.7	35.7	16.3	53.2	33.7	33.3	16.1

## **Survey Result - PENRI**



## HONG KONG PUBLIC OPINION PROGRAM

HONG KONG PUBLIC OPINION RESEARCH INSTITUTE

香港民意研究所 之 香港民意研究計劃

"We Hongkongers" Panel Survey
Latest Results
November 20, 2020

## **Contact Information - "We Hongkongers" Panel Survey**



	HKPOP Panel
Date of survey	November 16, 3pm – November 19, 3pm
Survey method	Online survey
Target population	Hong Kong residents aged 12+
Total sample size#	4,843
Response rate	9.9%
Sampling error	Sampling error of percentages at +/-1% at 95% confidence level
Weighting method	The figures are rim-weighted according to 1) gender-age distribution, educational attainment (highest level attended) distribution, economic activity status distribution of Hong Kong population and by District Councils population figures from Census and Statistics Department; 2) Voting results of District Councils Election from Registration and Electoral Office; 3) rating distribution of Chief Executive from regular tracking surveys.

# In order to avoid response fatigue, email invitations are only sent to around half of the panel members under systematic sampling since Nov 2.

## Survey Result - "We Hongkongers" Panel Survey

- Latest survey period: 16-19/11/2020
- Question: There is a saying the recent arrest of a journalist for conducting vehicle registration searches would suppress press freedom. How much do you support or oppose this saying?

	Pro-democracy camp supporters (n=4,128)		camp sup	lemocracy pporters* 429)	Combined^ (n=4,557)		
Very much support	85%		24%	240/	52%	61%	
Somewhat support	9%	<b>93%</b>	10%	34%	9%	501%	
Half-half	<1%		11	%	6%		
Somewhat oppose	<1%	6%	16%	520/	9%	31%	
Very much oppose	6%	] 0%	36%	52%	22%	31%	
Don't know/Hard to say	<1%		39	%	2%		
Mean <sup>†</sup>	4.7		2	.7	3.6		

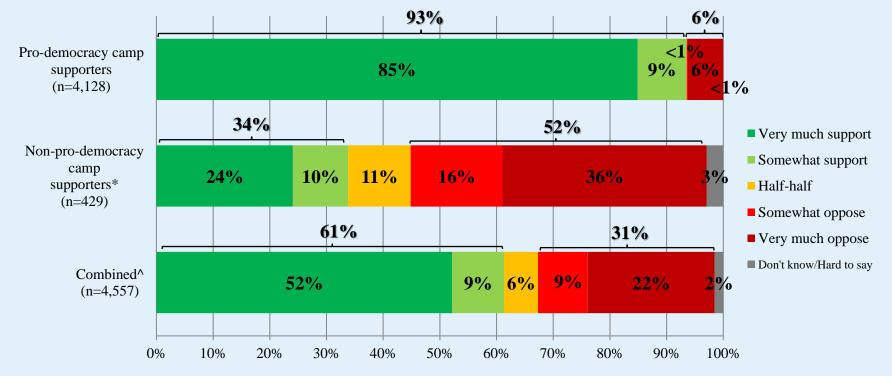
<sup>\*</sup> Include: pro-establishment camp supporters, centrist supporters, no political inclination / politically neutral / do not belong to any camp

<sup>^</sup> The aggregated figures come from adjusting the by-group weighted figures using ratio of "pan-democratic" vs "non-pan-democratic" collected in regular tracking survey.

<sup>†</sup> The mean value is calculated by quantifying all individual responses into 1, 2, 3, 4, 5 marks according to their degree of positive level, where 1 is the lowest and 5 the highest, and then calculate the sample mean.

## Survey Result - "We Hongkongers" Panel Survey

- Latest survey period: 16-19/11/2020
- Question: There is a saying the recent arrest of a journalist for conducting vehicle registration searches would suppress press freedom. How much do you support or oppose this saying?



<sup>\*</sup> Include: pro-establishment camp supporters, centrist supporters, no political inclination / politically neutral / do not belong to any camp

<sup>^</sup> The aggregated figures come from adjusting the by-group weighted figures using ratio of "pan-democratic" vs "non-pan-democratic" collected in regular tracking survey.