

Hong Kong Public Opinion Program of Hong Kong Public Opinion Research Institute

PopPanel Research Report No. 63 cum Community Democracy Project Research Report No. 56 cum Community Health Project Research Report No. 52

Survey Date: 1 March to 8 March 2021

Release Date: 9 March 2021

Copyright of this report was generated by the Hong Kong Public Opinion Program (HKPOP) and opened to the world. HKPOP proactively promotes open data, open technology and the free flow of ideas, knowledge and information. The predecessor of HKPOP was the Public Opinion Programme at The University of Hong Kong (HKUPOP). "POP" in this publication may refer to HKPOP or HKUPOP as the case may be.

Part 1: Community Democracy Project: Community Health Module

Research Background

Initiated by the Hong Kong Public Opinion Research Institute (HKPORI), the "Community Integration through Cooperation and Democracy, CICD" Project (or the "Community Democracy Project") aims to provide a means for Hongkongers to re-integrate ourselves through mutual respect, rational deliberations, civilized discussions, personal empathy, social integration, and when needed, resolution of conflicts through democratic means. It is the rebuilding of our Hong Kong society starting from the community level following the spirit of science and democracy. For details, please visit: https://www.pori.hk/cicd.

The surveys of Community Democracy (CD) Project officially started on 3 January 2020, targeting members of "HKPOP Panel" established by HKPORI in July 2019, including "Hong Kong People Representative Panel" (Probability-based Panel) and "Hong Kong People Volunteer Panel" (Non-probability-based Panel). This report also represents Report No. 63 under HKPOP Panel survey series, as well as Report No. 56 under the CD Project survey series. Since CD Project aims to gauge the opinions of members in different communities, HKPORI needs to continuously recruit new panel members and map their profile with their respective constituency areas to form "HKPOP Community Panel" including "Community Representative Panel" and "Community Volunteer Panel" first, and then conduct the research.

In view of the outbreak of Novel Coronavirus (also known as "Wuhan Pneumonia") in late January 2020, HKPOP kick-started the "Community Democracy Project: Community Health Module" or "Community Health Project" using a PopPanel survey design to study the public's views on the epidemic and the Government's relevant polices using small communities such as housing estates as the unit of analysis. The survey covers people's views on their perceived chance of contracting pneumonia, appraisal on the government's handling of the disease, impacts of the border closure, calls for strike by frontline medical staff, community outbreak, work-from-home arrangement, immigration controls, general use of face masks as well as the government's implementation of relevant policies. This is the Report No. 52 under the Community Health Project survey series. The special feature of the Community Health Project is the lowering of respondents' age bracket to 12 years old, in order to obtain more comprehensive samples.

HKPOP sent out emails to all panel members at the beginning of the survey, inviting them to fill in the questionnaire at the designated online platform. Members were allowed to make repeated submissions, while only the last submission of each individual member would be used for analysis.

Contact Information

Herewith the contact information of the "Community Health survey":

Table 1: Detailed Contact Information

Survey method	Online survey							
Target population	HKPOP Panel samples, namely H	HKPOP Panel samples, namely Hong Kong People Representative						
	Panel (Probability-based Panel) ar	nd Hong Kong People Volunteer						
	Panel (Non-probability-based Pan	el)						
Weighting method	The figures are rim-weighted acco	The figures are rim-weighted according to 1) gender-age distribution of						
	Hong Kong population and by Dis	strict Councils population figures						
	from Census and Statistics Depart	ment; 2) Voting results of District						
	Councils Election from Registration	on and Electoral Office; 3) rating						
	distribution of Chief Executive from	om regular tracking surveys.						
Date of survey	March 1, 3pm – March 8, 3pm							
Total sample size	Probability-based Panel: 673	Non-probability-based Panel: 4,933						
Response rate	Probability-based Panel: 7.7%	Non-probability-based Panel: 5.7%						
Sampling error [1]	Sampling error of percentages at	Sampling error of percentages at						
	+/-4% at 95% confidence level	+/-1% at 95% confidence level						

^[1] All error figures in this release are calculated at 95% confidence level. "95% confidence level" means that if we were to repeat a certain survey 100 times with different random samples, we would expect 95 times having the population parameter within the respective error margins calculated. Because of sampling errors, when quoting percentages, journalists should refrain from reporting decimal places, whereas one decimal place can be used when quoting rating figures.

PopPanel Composition

Regarding data collection, survey data from both the Hong Kong People Representative Panel and Hong Kong People Volunteer Panel were collected in the form of online questionnaire.

Among them, the Hong Kong People Representative Panel comes from members of the "HKPOP Panel" recruited in regular random telephone surveys. HKPOP uses "HKPOP Panel" as a framework for conducting surveys for different research projects, any eligible family member in the household may be invited to participate in a specific research.

Meanwhile, members of the Hong Kong People Volunteer Panel are recruited online. Citizens only need to self-register in HKPORI website to participate in online questionnaires.

All panel data collected will be adjusted using rim-weighting, to minimize the effects of self-selection bias or participation bias. Details are documented in the Weighting Procedure section.

Response Rate

HKPOP adopts a set of contact definition in compliance with most international standards. Historically, the social research community in Hong Kong has developed its own set of contact rates, cooperation rates, response rates, and so on. HKPOP normally reports the "success rate" for online surveys.

The calculation of the success rates in this study refers to the following tables.

<u>Table 2: Calculation of success rate of the Hong Kong People Representative Panel (by HKPOP definition)</u>

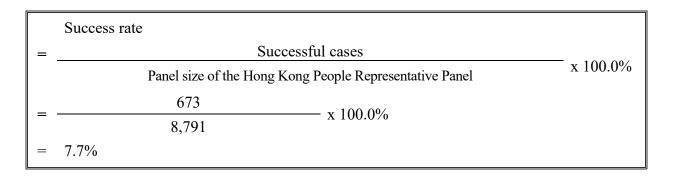
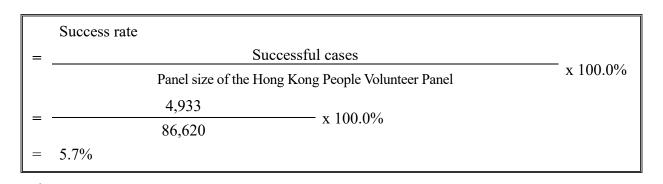


Table 3: Calculation of success rate of the Hong Kong People Volunteer Panel (by HKPOP definition)



3

Weighting Procedure

HKPOP has continuously adopted and enhanced its weighting method over the past few decades. For this survey, HKPOP adopts a "2 by 5 by 18 by 3 by 13" weighting procedure involving five variables, namely, gender, age, district (18 cells), voting record (3 cells) and rating of Chief Executive (13 cells). Basically, the raw data of practically all random telephone surveys conducted by HKPOP are rim-weighted by the figures obtained from the Hong Kong Census and Statistics Department and/or Registration and Electoral Office so that the marginal distribution of the sample in terms of gender and age would match with that of the general population figures from the Hong Kong Census and Statistics Department. The marginal distribution of the sample in terms of district and voting record would match that of the general population figures from the Hong Kong Census and Statistics Department and/or Registration and Electoral Office. The marginal distribution of the sample in terms of "rating of Chief Executive" would match that of the general population in HKPOP's regular tracking surveys. This rim-weighting method (sometimes called raking) is found to be the most practicable method in processing HKPOP's survey data.

Specifically, the gender and age groupings used for weighting are as follows:

- Male 12-29
- Male 30-39
- Male 40-49
- Male 50-59
- Male 60 or above

- Female 12-29
- Female 30-39
- Female 40-49
- Female 50-59
- Female 60 or above

The districts used for weighting are as follows:

- Central and Western
- Wan Chai
- Eastern
- Southern
- Yau Tsim Mong
- Sham Shui Po
- Kowloon City
- Wong Tai Sin
- Kwun Tong

- Tsuen Wan
- Tuen Mun
- Yuen Long
- North
- Tai Po
- Sai Kung
- Sha Tin
- Kwai Tsing
- Islands

The voting records used for weighting are as follows:

- Candidates of pro-democracy camp
- Candidates of non-pro-democracy camp
- Did not vote / blank/void vote

The "rating of Chief Executive" groupings used for weighting are as follows:

- 0 mark
- 1-9 mark(s)
- 10-19 marks
- 20-29 marks
- 30-39 marks
- 40-49 marks
- 50 marks

- 51-60 marks
- 61-70 marks
- 71-80 marks
- 81-90 marks
- 91-99 marks
- 100 marks

Quantitative Analysis Results

Quantitative analysis results of the "Community Health survey", after applying the standard weighting procedures, are as follows:

Table 4: Q1 Survey results, by panel type; Survey period: 1-8/3/2021

[2]	Hong Kong	g People Represent (Base=671)	ative Panel	Hong Kong People Volunteer Panel (Base=4,925)			
Opinion Question ^[2]	Don't know / hard to say	Try to predict	Average	Don't know / hard to say	Try to predict	Average	
Q1 What do you think is your chance of being infected with novel coronavirus pneumonia, also known as Wuhan pneumonia, in the coming one month? [Logarithmic Scale]	28%	72%	12%	18%	82%	12% ^[3]	

^[2] Answer options included: 0-10 rating scale, others and don't know / hard to say. Answer options changed from linear scale to logarithmic scale since Oct 2020. Questions asked remain unchanged while options of lower probability are further broken down and increase gradually in logarithmic scale.

^[3] The difference between the figure and the result from the previous survey has gone beyond the sampling error at 95% confidence level, meaning that the change is statistically significant prima facie. However, whether the difference is statistically significant is not the same as whether they are practically useful or meaningful, and different weighting methods could have been applied in different surveys.

Chart 1: Q1 Combined Chart, by panel type

Assessment of the public's expected chance of COVID-19 infection

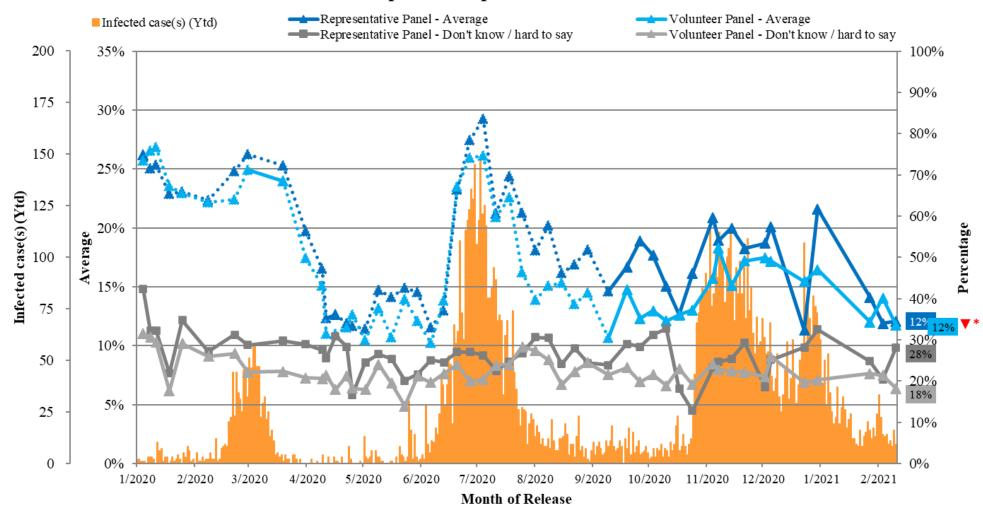


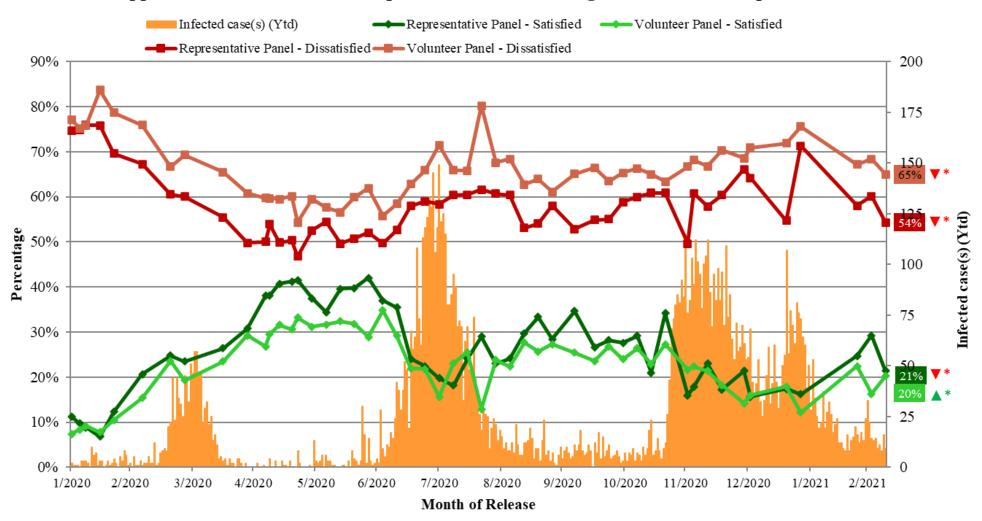
Table 5: Q2 Survey results, by panel type; Survey period: 1-8/3/2021

	Hong Kong	People Repres	sentative Panel	(Base=671)	Hong Kong People Volunteer Panel (Base=4,928)			
Opinion Question ^[4]	Satisfied	Half-half	Dissatisfied	Mean ^[5]	Satisfied	Half-half	Dissatisfied	Mean ^[5]
Q2 How satisfied or dissatisfied are you with the government's performance in handling novel coronavirus pneumonia?	21% ^[6]	24% ^[6]	54% ^[6]	2.3	20% ^[6]	15%	65% ^[6]	2.1 ^[6]

- [4] Answer options included: very much satisfied, somewhat satisfied, half-half, somewhat dissatisfied, very much dissatisfied and don't know / hard to say.
- [5] The mean value is calculated by quantifying all individual responses into 1, 2, 3, 4, 5 marks according to their degree of positive level, where 1 is the lowest and 5 the highest, and then calculate the sample mean.
- [6] The difference between the figure and the result from the previous survey has gone beyond the sampling error at 95% confidence level, meaning that the change is statistically significant prima facie. However, whether the difference is statistically significant is not the same as whether they are practically useful or meaningful, and different weighting methods could have been applied in different surveys.

Chart 2: Q2 Combined Chart, by panel type

Appraisal of HK Government's performance in handling novel coronavirus pneumonia



Appendices

Appendix 1: Demographic profile of respondents

Gender: Hong Kong People Representative Panel

Hong Kong People Volunteer Panel

	Raw sample		Weighted sample		Raw sample		Weighted sample	
	Freq	Freq % F		Freq %		Freq %		%
Male	403	59.9%	317	47.1%	2,608	52.9%	2,327	47.2%
Female	269	40.0%	355	52.7%	2,316	47.0%	2,597	52.7%
Other	1	0.1%	1	0.1%	8	0.2%	5	0.1%
Total	673	100.0%	673	100.0%	4,932	100.0%	4,930	100.0%
Missing case(s)	0		0		1		<1	

Age:

Hong Kong People Representative Panel

Hong Kong People Volunteer Panel

	Raw sample		Weigh	Weighted sample		sample	Weigh	ted sample
	Freq	%	Freq	%	Freq	%	Freq	%
12 - 29	72	10.7%	136	20.2%	728	14.8%	992	20.2%
30 - 39	124	18.4%	105	15.6%	1,220	24.8%	767	15.6%
40 - 49	132	19.6%	111	16.5%	1,291	26.2%	802	16.3%
50 - 59	180	26.7%	125	18.6%	1,099	22.3%	924	18.8%
60 or above	165	24.5%	197	29.2%	585	11.9%	1,433	29.1%
Total	673	100.0%	673	100.0%	4,923	100.0%	4,918	100.0%
Missing case(s)	0		0		10		13	

Education attainment:

Hong Kong People Representative Panel

Hong Kong People Volunteer Panel

	Raw sample We		Weighted sample		Raw sample		Weighted sample	
			Freq	%	Freq	%	Freq	%
Primary or below	3	0.4%	8	1.2%	11	0.2%	21	0.5%
Secondary	160	24.0%	137	20.8%	701	14.5%	607	13.5%
Tertiary or above	505	75.6%	513	78.0%	4,114	85.2%	3,874	86.1%
Total	668	100.0%	658	100.0%	4,826	100.0%	4,502	100.0%
Missing case(s)	5		15		107		428	

Occupation:

Hong Kong People Representative Panel

Hong Kong People Volunteer Panel

	Ra	Raw sample		Weighted sample		Raw sample		ted sample
	Freq	%	Freq	%	Freq	%	Freq	%
Administrators and professionals	213	31.9%	175	26.9%	1,906	39.6%	1,600	35.6%
Clerks and service workers	165	24.7%	188	29.0%	1,316	27.3%	863	19.2%
Workers	15	2.2%	9	1.3%	98	2.0%	21	0.5%
Students	14	2.1%	30	4.6%	196	4.1%	500	11.1%
Home-makers / housewives	36	5.4%	39	5.9%	222	4.6%	84	1.9%
Others	224	33.6%	209	32.2%	1,080	22.4%	1,426	31.7%
Total	667	100.0%	649	100.0%	4,818	100.0%	4,493	100.0%
Missing case(s)	6		24		115		437	

District:

Hong Kong People Representative Panel

Hong Kong People Volunteer Panel

					Trong frong reopie + orunteer runer				
	Rav	w sample	Weigl	nted sample	Raw	sample	Weight	ed sample	
	Freq	%	Freq	%	Freq	%	Freq	%	
Central & Western	25	4.1%	20	3.3%	206	4.2%	160	3.3%	
Wan Chai	7	1.1%	15	2.5%	121	2.5%	120	2.5%	
Eastern	76	12.4%	45	7.4%	483	9.9%	360	7.4%	
Southern	24	3.9%	22	3.6%	193	3.9%	174	3.6%	
Yau Tsim Mong	27	4.4%	27	4.4%	198	4.0%	216	4.4%	
Sham Shui Po	27	4.4%	34	5.5%	272	5.6%	271	5.6%	
Kowloon City	34	5.5%	35	5.7%	264	5.4%	275	5.7%	
Wong Tai Sin	27	4.4%	35	5.7%	242	4.9%	276	5.7%	
Kwun Tong	53	8.6%	57	9.2%	366	7.5%	450	9.2%	
Tsuen Wan	33	5.4%	26	4.2%	254	5.2%	205	4.2%	
Tuen Mun	38	6.2%	41	6.7%	290	5.9%	326	6.7%	
Yuen Long	51	8.3%	53	8.6%	311	6.3%	420	8.6%	
North	12	2.0%	26	4.2%	156	3.2%	204	4.2%	
Tai Po	26	4.2%	25	4.1%	208	4.2%	202	4.1%	
Sai Kung	46	7.5%	39	6.4%	398	8.1%	311	6.4%	
Sha Tin	64	10.4%	57	9.3%	552	11.3%	452	9.3%	
Kwai Tsing	34	5.5%	42	6.8%	277	5.7%	331	6.8%	
Islands	9	1.5%	15	2.5%	109	2.2%	120	2.5%	
Total	613	100.0%	613	100.0%	4,900	100.0%	4,873	100.0%	
Missing case(s)	60		60		33		58		

Political inclination: *

Hong Kong People Representative Panel

Hong Kong People Volunteer Panel

	Rav	w sample	Weigh	nted sample	Raw	sample	Weight	ed sample
	Freq	%	Freq	%	Freq	%	Freq	%
Pro-democracy camp	324	48.3%	158	23.5%	2,418	50.2%	1,338	29.8%
Pro-establishment camp	19	2.8%	80	11.8%	22	0.5%	472	10.5%
Localist	153	22.8%	81	12.1%	1,893	39.3%	623	13.9%
Centrist	52	7.7%	122	18.1%	110	2.3%	632	14.1%
Others	5	0.7%	3	0.4%	52	1.1%	120	2.7%
No political inclination /								
politically neutral / don't belong	101	15.1%	196	29.2%	245	5.1%	1,093	24.3%
to any camp								
Don't know / hard to say	17	2.5%	32	4.8%	81	1.7%	215	4.8%
Total	671	100.0%	672	100.0%	4,821	100.0%	4,493	100.0%
Missing case(s)	2		1		112		437	

Voted political camp: *

Hong Kong People Representative Panel

Hong Kong People Volunteer Panel

voted pointied earlip:		ing from greopie	r	- ,	Trong from 5 reopie + oranteer raner			
	Raw sample		Weigl	Weighted sample		Raw sample		ted sample
	Freq	%	Freq %		Freq	Freq %		%
Democratic	481	71.5%	161	23.9%	4,484	91.4%	1,282	26.0%
Non-democratic	56	8.3%	212	31.4%	61	1.2%	1,471	29.8%
Did not vote / blank vote / void								
vote / don't know / hard to say /	120	17.8%	249	36.9%	275	5.6%	1,527	31.0%
refuse to answer								
Not a registered voter	16	2.4%	52	7.7%	86	1.8%	647	13.1%
Total	673	100.0%	673	100.0%	4,906	100.0%	4,927	100.0%

^{* (}Only for respondents aged 18 or above or refuse to answer age)

Appendix 2: Contact Information

	Hong Kong People Representative Panel	Hong Kong People Volunteer Panel
Total valid samples	673	4,933
Survey period	1-8/3/2021	1-8/3/2021
Success rate	7.7%	5.7%
Questionnaires sent out	8,791	86,620
Questionnaires received	710	5,299
Ineligible samples	2	21
Invalid samples	30	297
Incomplete samples	5	48
Standard error	1.9%	0.7%
Sampling error	3.8%	1.4%

Appendix 3: Quantitative analyses

Q1 What do you think is your chance of being in	fected with the	Hong K	ong People	Representat	ive Panel	Hong	g Kong Peop	le Volunteer	Panel
Coronavirus disease, also known as Wuhan pneu month? [Logarithmic Scale]		Frequ	iencies		entages e=672)	Freq	uencies		ntages =4,929)
0% chance (Certainly not)		42		6.2%		332		6.7%	
0.001% chance (1 in 100,000)		46		6.9%		535		10.8%	
0.01% chance (1 in 10,000)		46		6.8%		452		9.2%	
0.1% chance (1 in 1,000)		52		7.8%		344		7.0%	
1% chance (1 in 100)		55		8.2%		387		7.9%	
5% chance (1 in 20)		47		7.0%		316		6.4%	
10% chance (1 in 10)	10 11	55	1.420	8.2%	165.00	649	12.660	13.2%	174 40/
15% chance	}Small chance	3	}438	0.5%	}65.2%	66	}3,669	1.3%	}74.4%
20% chance		38		5.7%		163		3.3%	
25% chance		17		2.6%		30		0.6%	
30% chance		25		3.7%		307		6.2%	
35% chance		1		0.1%		3		0.1%	
40% chance		4		0.6%		24		0.5%	
45% chance		7		1.1%		60		1.2%	
50% chance		3	34	5.	1%	2	274	5.5	5%
60% chance		4		0.6%		13		0.3%	
70% chance		2		0.3%		17		0.3%	
80% chance	}Large chance	2	}10	0.3%	}1.6%	9	}88	0.2%	}1.8%
90% chance		1		0.2%		48		1.0%	
100% chance (Certainly will)		1		0.1%		2		<0.1%	
Others			0	C)%		1	<0.	.1%
Don't know / hard to sa	ıy	1	89	28	.1%	8	898	18.	.2%
Total		6	72	100	0.0%	4.	,929	100	0.0%
Mean				12	.1%			11.	.7%
Standard error of mean				0.	8%			0.3	3%
Median				5.	0%			1.0	0%
Refuse to answer				į	1				1

	.•	Hong Ko	ong People I	Representati	ive Panel	Hong	Kong Peopl	e Volunteer	Panel
Q2 How satisfied or dissatisfied are you with the government's performance in handling novel coronavirus pneumonia?		Emagyanaias		Percentages		Engguencies		Percentages	
performance in nandring nover coronavirus pileume	ma:	Frequencies		(Base=673)		Frequencies		(Base=4,930)	
Very much satisfied	}Satisfied	21	}144	3.1%	}21.4%	275	}996	5.6%	}20.2%
Somewhat satisfied	Bausileu	123	} 1 44	18.3%	}∠1.4%	721	}990	14.6%	}20.2%
Half-half		16	63	24.	.3%	7:	26	14.	.7%
Somewhat dissatisfied	}Dissatisfied	99	}365	14.6%	}54.3%	543	}3,202	11.0%	}64.9%
Very much dissatisfied	Dissatisfied	267	7303	39.7%	J34.370	2,659	53,202	53.9%	JO 4 .270
Don't know / hard to say		(0	0	%	ı	6	0.	1%
Total		67	73	100	0.0%	4,9	930	100	0.0%
Mean values				2	3			2	.1
Standard error of mean				<0.1				<0.1	
Median				2	0.0			1	.0
Refuse to answer				<1				1	
Net value (Satisfied- Dissatisfied)				-33	.0%			-44	.7%

Appendix 4: Sample count for each constituency (18 in total)

Rank	District Council	Hong Kong People Representative Panel	Hong Kong People Volunteer Panel	Total
1	Sha Tin	64	552	616
2	Eastern	76	483	559
3	Sai Kung	46	398	444
4	Kwun Tong	53	366	419
5	Yuen Long	51	311	362
6	Tuen Mun	38	290	328
7	Kwai Tsing	34	277	311
8	Sham Shui Po	27	272	299
9	Kowloon City	34	264	298
10	Tsuen Wan	33	254	287
11	Wong Tai Sin	27	242	269
12	Tai Po	26	208	234
13	Central & Western	25	206	231
14	Yau Tsim Mong	27	198	225
15	Southern	24	193	217
16	North	12	156	168
17	Wan Chai	7	121	128
18	Islands	9	109	118
	Total	613	4,900	5,513

Appendix 5: Survey questionnaire (1-8/3/2021)

HKPORI: We Hongkongers & Community Health Survey

Hong Kong Public Opinion Research Institute is politically neutral, we welcome different opinions. All personal data will be kept strictly confidential. You can fill in the questionnaire again at any time to express your latest views, and your last submission will be collated. For enquiries, please email us at panel@pori.hk.

Last	updated: xxxx-xx-xx xx:xx
Tent	ative next update: xxxx-xx-xx
*Re	quired
(Reg	gistered member) Panel ID: *
(Plea	se do not alter the pre-filled ID)
(Reg	gistered member) Invitation token: *
(Plea	se do not alter the pre-filled token)
(Nev	w member) Please first register as a HKPOP Panel member at
http	s://www.pori.hk/panel.html?lang=en *
\bigcirc	Already registered as a member earlier (Please go to the survey platform by clicking on the
	designated hyperlink sent to you by email)
\bigcirc	Have just registered as a member
\bigcirc	Not yet registered as a member, and will register after completing the survey (Please note: Your
	response will be removed if you have not yet successfully registered as a member at the time of data
	analysis)
Elig	ibility Confirmation
(Nev	w member)
Ema	ail used / will be used in registration: *

Are you a Hong Kong resident aged 12 or above? *		
\bigcirc	Yes	
\bigcirc	No	
\bigcirc	Don't know / hard to say	
Con	nmunity Health	
Hov	w likely do you think it is that you will contract novel coronavirus pneumonia over the next one	
mor	nth?	
(Plea	se select the closest answer. If you have another answer, please fill in the last item.)	
\bigcirc	0% chance (Certainly not)	
\bigcirc	0.001% chance (1 in 100,000)	
\bigcirc	0.01% chance (1 in 10,000)	
\bigcirc	0.1% chance (1 in 1,000)	
\bigcirc	1% chance (1 in 100)	
\bigcirc	5% chance (1 in 20)	
\bigcirc	10% chance (1 in 10)	
\bigcirc	15% chance	
\bigcirc	20% chance	
\bigcirc	25% chance	
\bigcirc	30% chance	
\bigcirc	35% chance	
\bigcirc	40% chance	
\bigcirc	45% chance	
\bigcirc	50% chance	
\bigcirc	60% chance	
\bigcirc	70% chance	
\bigcirc	80% chance	
\bigcirc	90% chance	
\bigcirc	100% chance (Certainly will)	
\bigcirc	Don't know / hard to say	
\bigcirc	Other:	
Con	nmunity Health	
Wh	at do you think is the appropriate timing to completely lift the regulation prohibiting gatherings	
of n	nore than a specific number of people in public places under the pandemic?	
(Plea	ise select the closest answer; If there is no suitable answer at all, please select "don't know / hard to say".)	

Should completely lift the regulation prohibiting gatherings of more than a specific number of

people in public places unconditionally → Skip questions related to this regulation

\bigcirc	Number of recovered cases exceeds newly confirmed cases each day
\bigcirc	Number of newly confirmed cases each day falls to a single digit
\bigcirc	No more newly confirmed local case
\bigcirc	No more newly confirmed local or imported case
\bigcirc	No more newly confirmed local case in L consecutive days (Please input L in the next page)
\bigcirc	No more newly confirmed local and imported case in N consecutive days (Please input N in the next
	page)
\bigcirc	Don't know / hard to say
Con	nmunity Health
Hov	v many consecutive days (the value of L mentioned before) with no more newly confirmed local
case	do you think there should be before it is appropriate to completely lift the regulation
prol	hibiting gatherings of more than a specific number of people in public places?
Пот	u many agreement of days (the value of N mantismed before) with me many newly confirmed lead
Hov	v many consecutive days (the value of N mentioned before) with no more newly confirmed local
and	imported case do you think there should be before it is appropriate to completely lift the
regi	ılation prohibiting gatherings of more than a specific number of people in public places?
Con	nmunity Health
Hov	v many newly confirmed cases each day should there be before it would be appropriate to
prol	hibit gatherings of more than 2 people? [The pandemic should be at its worst; For reference,
ther	re are 12 newly confirmed cases on February 23, 2021]
(То с	pt for "don't know / hard to say", please input 99999)
Hov	v many newly confirmed cases each day should there be before it would be appropriate to
	hibit gatherings of more than 4 people? [The number of newly confirmed cases should be fewer
_	that in the previous question
	pt for "don't know / hard to say", please input 99999)

than that in the previous question] (To opt for "don't know / hard to say", please input 99999) How many newly confirmed cases each day should there be before it would be appropriate to prohibit gatherings of more than 16 people? [The number of newly confirmed cases should be fethan that in the previous question] (To opt for "don't know / hard to say", please input 99999) Please list combinations of [number of cases & number of people allowed in gatherings] that you think is appropriate in the field below: Other Opinions How satisfied or dissatisfied are you with the government's performance in handling novel coronavirus pneumonia? Very much satisfied Somewhat satisfied Half-half Somewhat dissatisfied Very much dissatisfied Onn't know / hard to say Please rate on a scale of 0 to 100 your extent of support to the Chief Executive Carrie Lam, with indicating absolutely not supportive, 100 indicating absolutely supportive and 50 indicating half half. How would you rate the Chief Executive Carrie Lam?[For weighting purposes only]	•	hibit gatherings of more than 8 people? [The number of newly confirmed cases should be fewer
How many newly confirmed cases each day should there be before it would be appropriate to prohibit gatherings of more than 16 people? [The number of newly confirmed cases should be fethan that in the previous question] (To opt for "don't know / hard to say", please input 99999) Please list combinations of [number of cases & number of people allowed in gatherings] that you think is appropriate in the field below: Other Opinions How satisfied or dissatisfied are you with the government's performance in handling novel coronavirus pneumonia? Very much satisfied Somewhat satisfied Half-half Somewhat dissatisfied Very much dissatisfied Ono't know / hard to say Please rate on a scale of 0 to 100 your extent of support to the Chief Executive Carrie Lam, with indicating absolutely not supportive, 100 indicating absolutely supportive and 50 indicating half		
prohibit gatherings of more than 16 people? [The number of newly confirmed cases should be fethan that in the previous question] (To opt for "don't know / hard to say", please input 99999) Please list combinations of [number of cases & number of people allowed in gatherings] that you think is appropriate in the field below: Other Opinions How satisfied or dissatisfied are you with the government's performance in handling novel coronavirus pneumonia? Very much satisfied Somewhat satisfied Half-half Somewhat dissatisfied Very much dissatisfied Opon't know / hard to say Please rate on a scale of 0 to 100 your extent of support to the Chief Executive Carrie Lam, with indicating absolutely not supportive, 100 indicating absolutely supportive and 50 indicating half	(То с	opt for "don't know / hard to say", please input 99999)
prohibit gatherings of more than 16 people? [The number of newly confirmed cases should be fethan that in the previous question] (To opt for "don't know / hard to say", please input 99999) Please list combinations of [number of cases & number of people allowed in gatherings] that you think is appropriate in the field below: Other Opinions How satisfied or dissatisfied are you with the government's performance in handling novel coronavirus pneumonia? Very much satisfied Somewhat satisfied Half-half Somewhat dissatisfied Very much dissatisfied Opon't know / hard to say Please rate on a scale of 0 to 100 your extent of support to the Chief Executive Carrie Lam, with indicating absolutely not supportive, 100 indicating absolutely supportive and 50 indicating half	Нох	w many navyly canfirmed cases each day should there he before it would be enprepriete to
Please list combinations of [number of cases & number of people allowed in gatherings] that you think is appropriate in the field below: Other Opinions How satisfied or dissatisfied are you with the government's performance in handling novel coronavirus pneumonia? Very much satisfied Somewhat satisfied Half-half Somewhat dissatisfied Very much dissatisfied Our't know / hard to say Please rate on a scale of 0 to 100 your extent of support to the Chief Executive Carrie Lam, with indicating absolutely not supportive, 100 indicating absolutely supportive and 50 indicating half		hibit gatherings of more than 16 people? [The number of newly confirmed cases should be fewer
Please list combinations of [number of cases & number of people allowed in gatherings] that you think is appropriate in the field below: Other Opinions How satisfied or dissatisfied are you with the government's performance in handling novel coronavirus pneumonia? Very much satisfied Somewhat satisfied Half-half Somewhat dissatisfied Very much dissatisfied Don't know / hard to say Please rate on a scale of 0 to 100 your extent of support to the Chief Executive Carrie Lam, with indicating absolutely not supportive, 100 indicating absolutely supportive and 50 indicating half	thai	n that in the previous question]
Other Opinions How satisfied or dissatisfied are you with the government's performance in handling novel coronavirus pneumonia? Very much satisfied Somewhat satisfied Half-half Somewhat dissatisfied Very much dissatisfied On't know / hard to say Please rate on a scale of 0 to 100 your extent of support to the Chief Executive Carrie Lam, with indicating absolutely not supportive, 100 indicating absolutely supportive and 50 indicating half	(To c	opt for "don't know / hard to say", please input 99999)
Other Opinions How satisfied or dissatisfied are you with the government's performance in handling novel coronavirus pneumonia? Very much satisfied Somewhat satisfied Half-half Somewhat dissatisfied Very much dissatisfied Don't know / hard to say Please rate on a scale of 0 to 100 your extent of support to the Chief Executive Carrie Lam, with indicating absolutely not supportive, 100 indicating absolutely supportive and 50 indicating half	Plea	ase list combinations of [number of cases & number of people allowed in gatherings] that you
How satisfied or dissatisfied are you with the government's performance in handling novel coronavirus pneumonia? Very much satisfied Somewhat satisfied Half-half Somewhat dissatisfied Very much dissatisfied Don't know / hard to say Please rate on a scale of 0 to 100 your extent of support to the Chief Executive Carrie Lam, with indicating absolutely not supportive, 100 indicating absolutely supportive and 50 indicating half	thin	nk is appropriate in the field below:
coronavirus pneumonia? Very much satisfied Somewhat satisfied Half-half Somewhat dissatisfied Very much dissatisfied Don't know / hard to say Please rate on a scale of 0 to 100 your extent of support to the Chief Executive Carrie Lam, with indicating absolutely not supportive, 100 indicating absolutely supportive and 50 indicating half	Oth	ner Opinions
 Very much satisfied Somewhat satisfied Half-half Somewhat dissatisfied Very much dissatisfied Don't know / hard to say Please rate on a scale of 0 to 100 your extent of support to the Chief Executive Carrie Lam, with indicating absolutely not supportive, 100 indicating absolutely supportive and 50 indicating half	Hov	w satisfied or dissatisfied are you with the government's performance in handling novel
 Somewhat satisfied Half-half Somewhat dissatisfied Very much dissatisfied Don't know / hard to say Please rate on a scale of 0 to 100 your extent of support to the Chief Executive Carrie Lam, with indicating absolutely not supportive, 100 indicating absolutely supportive and 50 indicating half	core	onavirus pneumonia?
 ○ Half-half ○ Somewhat dissatisfied ○ Very much dissatisfied ○ Don't know / hard to say Please rate on a scale of 0 to 100 your extent of support to the Chief Executive Carrie Lam, with indicating absolutely not supportive, 100 indicating absolutely supportive and 50 indicating half	\bigcirc	Very much satisfied
 Somewhat dissatisfied Very much dissatisfied Don't know / hard to say Please rate on a scale of 0 to 100 your extent of support to the Chief Executive Carrie Lam, with indicating absolutely not supportive, 100 indicating absolutely supportive and 50 indicating half	\bigcirc	Somewhat satisfied
 Very much dissatisfied Don't know / hard to say Please rate on a scale of 0 to 100 your extent of support to the Chief Executive Carrie Lam, with indicating absolutely not supportive, 100 indicating absolutely supportive and 50 indicating half	\bigcirc	Half-half
On't know / hard to say Please rate on a scale of 0 to 100 your extent of support to the Chief Executive Carrie Lam, with indicating absolutely not supportive, 100 indicating absolutely supportive and 50 indicating half	\bigcirc	Somewhat dissatisfied
Please rate on a scale of 0 to 100 your extent of support to the Chief Executive Carrie Lam, with indicating absolutely not supportive, 100 indicating absolutely supportive and 50 indicating half	\bigcirc	Very much dissatisfied
indicating absolutely not supportive, 100 indicating absolutely supportive and 50 indicating half	\bigcirc	Don't know / hard to say
	Plea	ase rate on a scale of 0 to 100 your extent of support to the Chief Executive Carrie Lam, with 0
half. How would you rate the Chief Executive Carrie Lam?[For weighting purposes only]	indi	icating absolutely not supportive, 100 indicating absolutely supportive and 50 indicating half-
	half	f. How would you rate the Chief Executive Carrie Lam?[For weighting purposes only]
(To opt for "don't know / hard to say", please input 8888)	(To c	opt for "don't know / hard to say", please input 8888)

How many newly confirmed cases each day should there be before it would be appropriate to

Gen	nerally speaking, how satisfied or dissatisfied are you with the current political condition in
Hon	ng Kong?
\bigcirc	Very much satisfied
\bigcirc	Somewhat satisfied
\bigcirc	Half-half
\bigcirc	Somewhat dissatisfied
\bigcirc	Very much dissatisfied
\bigcirc	Don't know / hard to say
Gen	nerally speaking, how satisfied or dissatisfied are you with the current economic condition in
Hor	ng Kong?
\bigcirc	Very much satisfied
\bigcirc	Somewhat satisfied
\bigcirc	Half-half
\bigcirc	Somewhat dissatisfied
\bigcirc	Very much dissatisfied
\bigcirc	Don't know / hard to say
Gen	nerally speaking, how satisfied or dissatisfied are you with the current livelihood condition in
Hor	ng Kong?
\bigcirc	Very much satisfied
\bigcirc	Somewhat satisfied
\bigcirc	Half-half
\bigcirc	Somewhat dissatisfied
\bigcirc	Very much dissatisfied
\bigcirc	Don't know / hard to say
Oth	er Opinions
Do y	you have any survey question to suggest for our surveys?
(If yo	ou do not have any suggestion, please leave this space blank.)
	you have any needs which you want us to forward to your District Councillor or other persons
	name here? (Please write down your contacts)
	request you make here is not part of our study, we simply want to bridge people who need help with people who can help.)

O 70 or above

Personal Information (Registered member)

The	following section is about personal information, including, gander, ago, educational attainment.				
	The following section is about personal information, including: gender, age, educational attainment, occupation, political inclination, area of residence, voting behaviour in the 2019 District Council				
	Election. If you have already provided relevant information in the previous PopPanel survey series				
	have nothing to add or update, you may skip these questions. We will use the past data you				
•	ided in this survey series for analysis.				
\circ	I have already provided my personal information, and has nothing to add or update (skip questions				
	on personal information)				
\bigcirc	Provide / update personal information now				
Pers	onal Information				
Gen	der				
\bigcirc	Male				
\bigcirc	Female				
\bigcirc	Other				
Age					
Age	range				
(If pro	efer not to provide exact age)				
\bigcirc	12 - 14				
\bigcirc	15 - 17				
\bigcirc	18 - 19				
\circ	20 - 24				
0	25 - 29				
\bigcirc	30 - 34				
\bigcirc	35 - 39				
0	40 - 44				
0	45 - 49				
	50 - 54				
0					
0	55 - 59				
\bigcirc	60 - 64 65 - 69				

Other: _____

Edu	icational attainment
(The	highest level attended, regardless of whether you have completed the course, including what you are attending)
\bigcirc	Primary or below
\bigcirc	Lower secondary (Secondary 1 to 3)
\bigcirc	Upper secondary (Secondary 4 to 7 / DSE / Yi Jin)
\bigcirc	Tertiary: non-degree course (including diploma / certificate / sub-degree course)
\bigcirc	Tertiary: bachelor degree course
\bigcirc	Tertiary: postgraduate school or above
Occ	eupation
(Owı	ner / self-employed / freelance / part time / civil servant are not valid answers, please answer according to the job nature or
conte	ent)
\bigcirc	Administrator and professional
\bigcirc	Clerical and service worker
\bigcirc	Production worker
\bigcirc	Student
\bigcirc	Home-maker / housewife
\bigcirc	Retired person
\bigcirc	Unemployed / between jobs / other non-employed
\bigcirc	Other:
Wh	ich of the following best describes your political inclination?
\bigcirc	Localist
\bigcirc	Pro-democracy camp
\bigcirc	Centrist
\bigcirc	Pro-establishment camp
\bigcirc	No political inclination / politically neutral / do not belong to any camp
\bigcirc	Don't know / hard to say

Area	a of residence
\bigcirc	Central & Western District
\bigcirc	Wan Chai
\bigcirc	Eastern District
\bigcirc	Southern District
\bigcirc	Yau Tsim Mong
\bigcirc	Sham Shui Po
\bigcirc	Kowloon City
\bigcirc	Wong Tai Sin
\bigcirc	Kwun Tong
\bigcirc	Tsuen Wan
\bigcirc	Tuen Mun
\bigcirc	Yuen Long
\bigcirc	North District
\bigcirc	Tai Po
\bigcirc	Sai Kung
\bigcirc	Sha Tin
\bigcirc	Kwai Tsing
\bigcirc	Islands
Whi	ch candidate did you vote for in the 2019 District Council Election?
\bigcirc	Candidate of pro-democracy camp, including localist
\bigcirc	Candidate of non-pro-democracy camp, including pro-establishment camp and centrist
\bigcirc	Don't know / hard to say
\bigcirc	Blank / void vote
\bigcirc	Did not vote (was a registered voter of the election)
\bigcirc	Did not vote (was not a registered voter of the election)

End of Questionnaire

Thank you for completing the survey. For enquiries, please email us at panel@pori.hk or call us at 3844 3111 during office hours.