

# Hong Kong Public Opinion Program of Hong Kong Public Opinion Research Institute

PopPanel Research Report No. 76 cum Community Democracy Project Research Report No. 61 cum Community Health Project Research Report No. 57

Survey Date: 19 April to 10 May 2021

Release Date: 11 May 2021

Copyright of this report was generated by the Hong Kong Public Opinion Program (HKPOP) and opened to the world. HKPOP proactively promotes open data, open technology and the free flow of ideas, knowledge and information. The predecessor of HKPOP was the Public Opinion Programme at The University of Hong Kong (HKUPOP). "POP" in this publication may refer to HKPOP or HKUPOP as the case may be.

#### Part 1: Community Democracy Project: Community Health Module

#### **Research Background**

Initiated by the Hong Kong Public Opinion Research Institute (HKPORI), the "Community Integration through Cooperation and Democracy, CICD" Project (or the "Community Democracy Project") aims to provide a means for Hongkongers to re-integrate ourselves through mutual respect, rational deliberations, civilized discussions, personal empathy, social integration, and when needed, resolution of conflicts through democratic means. It is the rebuilding of our Hong Kong society starting from the community level following the spirit of science and democracy. For details, please visit: <a href="https://www.pori.hk/cicd">https://www.pori.hk/cicd</a>.

The surveys of Community Democracy (CD) Project officially started on 3 January 2020, targeting members of "HKPOP Panel" established by HKPORI in July 2019, including "Hong Kong People Representative Panel" (Probability-based Panel) and "Hong Kong People Volunteer Panel" (Non-probability-based Panel). This report also represents Report No. 76 under HKPOP Panel survey series, as well as Report No. 61 under the CD Project survey series. Since CD Project aims to gauge the opinions of members in different communities, HKPORI needs to continuously recruit new panel members and map their profile with their respective constituency areas to form "HKPOP Community Panel" including "Community Representative Panel" and "Community Volunteer Panel" first, and then conduct the research.

In view of the outbreak of Novel Coronavirus (also known as "Wuhan Pneumonia") in late January 2020, HKPOP kick-started the "Community Democracy Project: Community Health Module" or "Community Health Project" using a PopPanel survey design to study the public's views on the epidemic and the Government's relevant polices using small communities such as housing estates as the unit of analysis. The survey covers people's views on their perceived chance of contracting pneumonia, appraisal on the government's handling of the disease, impacts of the border closure, calls for strike by frontline medical staff, community outbreak, work-from-home arrangement, immigration controls, general use of face masks as well as the government's implementation of relevant policies. This is the Report No. 57 under the Community Health Project survey series. The special feature of the Community Health Project is the lowering of respondents' age bracket to 12 years old, in order to obtain more comprehensive samples.

HKPOP sent out emails to all panel members at the beginning of the survey, inviting them to fill in the questionnaire at the designated online platform. Members were allowed to make repeated submissions, while only the last submission of each individual member would be used for analysis.

#### **Contact Information**

Herewith the contact information of the "Community Health survey":

**Table 1: Detailed Contact Information** 

Survey method	Online survey							
Target population	HKPOP Panel samples, namely H	HKPOP Panel samples, namely Hong Kong People Representative						
	Panel (Probability-based Panel) ar	nd Hong Kong People Volunteer						
	Panel (Non-probability-based Pan	el)						
Weighting method	The figures are rim-weighted acco	ording to 1) gender-age distribution of						
	Hong Kong population and by Dis	strict Councils population figures						
	from Census and Statistics Depart	ment; 2) Voting results of District						
	Councils Election from Registration	on and Electoral Office; 3) rating						
	distribution of Chief Executive from	om regular tracking surveys.						
Date of survey	April 19, 3pm – May 10, 3pm							
Total sample size	Probability-based Panel: 927	Non-probability-based Panel: 7,522						
Response rate	Probability-based Panel: 10.2%	Non-probability-based Panel: 8.8%						
Sampling error [1]	Sampling error of percentages at	Sampling error of percentages at						
	+/-3% at 95% confidence level	+/-1% at 95% confidence level						

<sup>[1]</sup> All error figures in this release are calculated at 95% confidence level. "95% confidence level" means that if we were to repeat a certain survey 100 times with different random samples, we would expect 95 times having the population parameter within the respective error margins calculated. Because of sampling errors, when quoting percentages, journalists should refrain from reporting decimal places, whereas one decimal place can be used when quoting rating figures.

## **PopPanel Composition**

Regarding data collection, survey data from both the Hong Kong People Representative Panel and Hong Kong People Volunteer Panel were collected in the form of online questionnaire.

Among them, the Hong Kong People Representative Panel comes from members of the "HKPOP Panel" recruited in regular random telephone surveys. HKPOP uses "HKPOP Panel" as a framework for conducting surveys for different research projects, any eligible family member in the household may be invited to participate in a specific research.

Meanwhile, members of the Hong Kong People Volunteer Panel are recruited online. Citizens only need to self-register in HKPORI website to participate in online questionnaires.

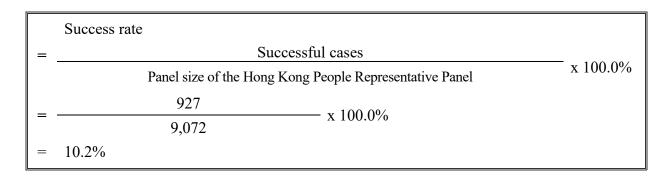
All panel data collected will be adjusted using rim-weighting, to minimize the effects of self-selection bias or participation bias. Details are documented in the Weighting Procedure section.

#### **Response Rate**

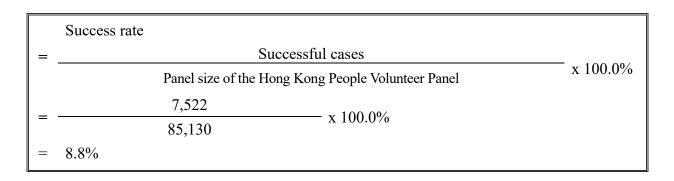
HKPOP adopts a set of contact definition in compliance with most international standards. Historically, the social research community in Hong Kong has developed its own set of contact rates, cooperation rates, response rates, and so on. HKPOP normally reports the "success rate" for online surveys.

The calculation of the success rates in this study refers to the following tables.

<u>Table 2: Calculation of success rate of the Hong Kong People Representative Panel (by HKPOP definition)</u>



<u>Table 3: Calculation of success rate of the Hong Kong People Volunteer Panel (by HKPOP definition)</u>



3

#### **Weighting Procedure**

HKPOP has continuously adopted and enhanced its weighting method over the past few decades. For this survey, HKPOP adopts a "2 by 5 by 18 by 3 by 13" weighting procedure involving five variables, namely, gender, age, district (18 cells), voting record (3 cells) and rating of Chief Executive (13 cells). Basically, the raw data of practically all random telephone surveys conducted by HKPOP are rim-weighted by the figures obtained from the Hong Kong Census and Statistics Department and/or Registration and Electoral Office so that the marginal distribution of the sample in terms of gender and age would match with that of the general population figures from the Hong Kong Census and Statistics Department. The marginal distribution of the sample in terms of district and voting record would match that of the general population figures from the Hong Kong Census and Statistics Department and/or Registration and Electoral Office. The marginal distribution of the sample in terms of "rating of Chief Executive" would match that of the general population in HKPOP's regular tracking surveys. This rim-weighting method (sometimes called raking) is found to be the most practicable method in processing HKPOP's survey data.

Specifically, the gender and age groupings used for weighting are as follows:

- Male 12-29
- Male 30-39
- Male 40-49
- Male 50-59
- Male 60 or above

- Female 12-29
- Female 30-39
- Female 40-49
- Female 50-59
- Female 60 or above

The districts used for weighting are as follows:

- Central and Western
- Wan Chai
- Eastern
- Southern
- Yau Tsim Mong
- Sham Shui Po
- Kowloon City
- Wong Tai Sin
- Kwun Tong

- Tsuen Wan
- Tuen Mun
- Yuen Long
- North
- Tai Po
- Sai Kung
- Sha Tin
- Kwai Tsing
- Islands

The voting records used for weighting are as follows:

- Candidates of pro-democracy camp
- Candidates of non-pro-democracy camp
- Did not vote / blank/void vote

The "rating of Chief Executive" groupings used for weighting are as follows:

- 0 mark
- 1-9 mark(s)
- 10-19 marks
- 20-29 marks
- 30-39 marks
- 40-49 marks
- 50 marks

- 51-60 marks
- 61-70 marks
- 71-80 marks
- 81-90 marks
- 91-99 marks
- 100 marks

## **Quantitative Analysis Results**

Quantitative analysis results of the "Community Health survey", after applying the standard weighting procedures, are as follows:

Table 4: Q1 Survey results, by panel type; Survey period: 19/4-10/5/2021

	Hong Kong	g People Represent (Base=925)	ative Panel	Hong Kong People Volunteer Panel (Base=7,507)			
Opinion Question <sup>[2]</sup>	Don't know / hard to say	Try to predict	Average	Don't know / hard to say	Try to predict	Average	
Q1 What do you think is your chance of being infected with <b>novel coronavirus</b> pneumonia, also known as Wuhan pneumonia, in the coming one month?  [Logarithmic Scale]	23%	77%	10%	15%	85%	9%	

<sup>[2]</sup> Answer options included: 0-10 rating scale, others and don't know / hard to say. Answer options changed from linear scale to logarithmic scale since Oct 2020. Questions asked remain unchanged while options of lower probability are further broken down and increase gradually in logarithmic scale.

#### **Chart 1: Q1 Combined Chart, by panel type**

## Assessment of the public's expected chance of COVID-19 infection

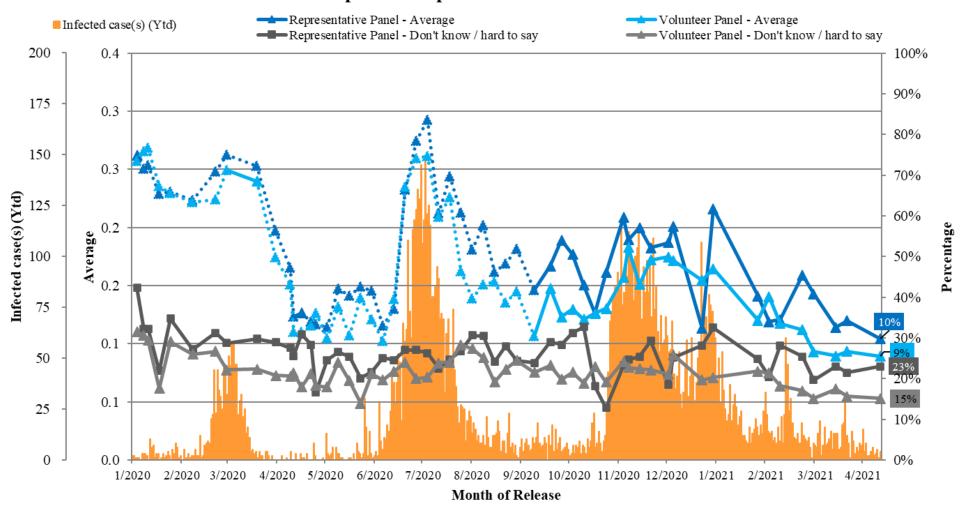


Table 5: Q2 Survey results, by panel type; Survey period: 19/4-10/5/2021

	Hong Kong	People Repres	sentative Panel	(Base=926)	Hong Kong People Volunteer Panel (Base=7,512)			
Opinion Question <sup>[3]</sup>	Satisfied	Half-half	Dissatisfied	Mean <sup>[4]</sup>	Satisfied	Half-half	Dissatisfied	Mean <sup>[4]</sup>
Q2 How satisfied or dissatisfied are								
you with the <b>government's</b>	21% <sup>[5]</sup>	20% <sup>[5]</sup>	58%	2.3	21% <sup>[5]</sup>	17% <sup>[5]</sup>	62% <sup>[5]</sup>	$2.2^{[5]}$
performance in handling novel	21/0-	2070°°				1 / /0		۷.2
coronavirus pneumonia?		 						

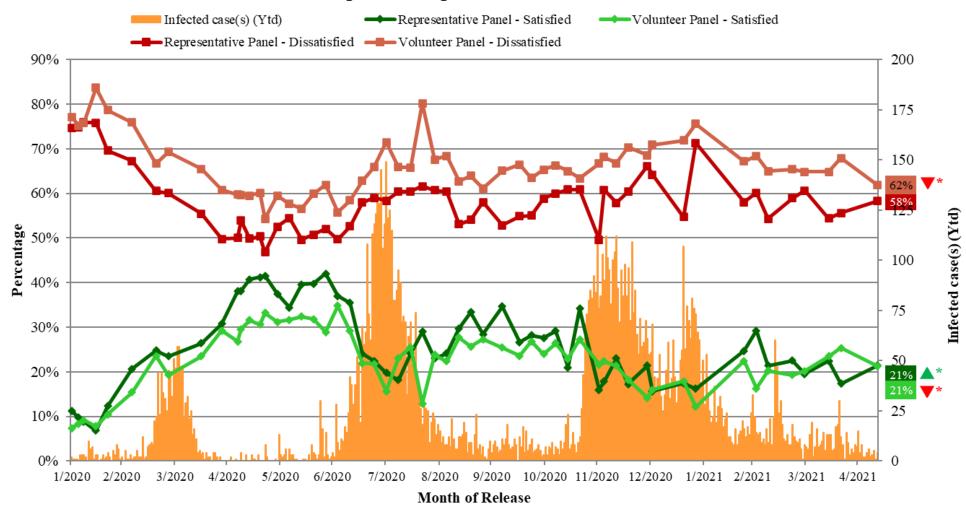
<sup>[3]</sup> Answer options included: very much satisfied, somewhat satisfied, half-half, somewhat dissatisfied, very much dissatisfied and don't know / hard to say.

<sup>[4]</sup> The mean value is calculated by quantifying all individual responses into 1, 2, 3, 4, 5 marks according to their degree of positive level, where 1 is the lowest and 5 the highest, and then calculate the sample mean.

<sup>[5]</sup> The difference between the figure and the result from the previous survey has gone beyond the sampling error at 95% confidence level, meaning that the change is statistically significant prima facie. However, whether the difference is statistically significant is not the same as whether they are practically useful or meaningful, and different weighting methods could have been applied in different surveys.

#### **Chart 2: Q2 Combined Chart, by panel type**

## Assessment of the public's expected chance of COVID-19 infection



## **Appendices**

## **Appendix 1: Demographic profile of respondents**

Gender:

## Hong Kong People Representative Panel

#### Hong Kong People Volunteer Panel

	Ra	Raw sample		Weighted sample		Raw sample		ted sample
	Freq	%	Freq	%	Freq	%	Freq	%
Male	587	63.3%	438	47.3%	3,955	52.6%	3,562	47.4%
Female	340	36.7%	489	52.7%	3,549	47.2%	3,950	52.5%
Other	0	0%	0	0%	15	0.2%	6	0.1%
Total	927	100.0%	927	100.0%	7,519	100.0%	7,519	100.0%
Missing case(s)	0		0		3		3	

Age:

## Hong Kong People Representative Panel

### Hong Kong People Volunteer Panel

	Rav	Raw sample		Weighted sample		Raw sample		ted sample		
	Freq	%	Freq	%	Freq	%	Freq	%		
12 - 29	108	11.7%	183	19.8%	1,179	15.7%	1,484	19.8%		
30 - 39	175	18.9%	144	15.5%	1,781	23.7%	1,162	15.5%		
40 - 49	180	19.4%	151	16.3%	1,923	25.6%	1,220	16.3%		
50 - 59	249	26.9%	168	18.2%	1,695	22.6%	1,360	18.2%		
60 or above	215	23.2%	281	30.3%	923	12.3%	2,266	30.2%		
Total	927	100.0%	927	100.0%	7,501	100.0%	7,493	100.0%		
Missing case(s)	0		0		21		29			

#### Education attainment:

## Hong Kong People Representative Panel

## Hong Kong People Volunteer Panel

	Raw sample		Weig	Weighted sample		Raw sample		ted sample
	Freq	%	Freq	%	Freq	%	Freq	%
Primary or below	3	0.3%	7	0.8%	32	0.4%	141	2.2%
Secondary	219	24.0%	182	20.8%	1,127	15.6%	794	12.6%
Tertiary or above	691	75.7%	687	78.4%	6,063	84.0%	5,362	85.2%
Total	913	100.0%	877	100.0%	7,222	100.0%	6,296	100.0%
Missing case(s)	14		50		300		1,226	

## Occupation:

## Hong Kong People Representative Panel

#### Hong Kong People Volunteer Panel

	Ra	Raw sample		Weighted sample		Raw sample		ted sample
	Freq	%	Freq	%	Freq	%	Freq	%
Administrators and professionals	325	35.6%	279	32.3%	2,814	39.0%	1,996	31.6%
Clerks and service workers	203	22.2%	193	22.4%	1,991	27.6%	1,236	19.6%
Workers	26	2.8%	22	2.5%	155	2.1%	33	0.5%
Students	25	2.7%	41	4.7%	318	4.4%	730	11.6%
Home-makers / housewives	43	4.7%	47	5.5%	320	4.4%	278	4.4%
Others	291	31.9%	282	32.6%	1,615	22.4%	2,043	32.3%
Total	913	100.0%	864	100.0%	7,213	100.0%	6,317	100.0%
Missing case(s)	14		63		309		1,205	

District:

## Hong Kong People Representative Panel

Hong Kong People Volunteer Panel

	Rav	w sample	Weigl	nted sample	Raw	sample	Weight	ted sample
	Freq	%	Freq	%	Freq	%	Freq	%
Central & Western	34	4.0%	28	3.3%	313	4.2%	242	3.3%
Wan Chai	10	1.2%	21	2.5%	174	2.4%	181	2.5%
Eastern	95	11.1%	63	7.4%	696	9.4%	544	7.4%
Southern	37	4.3%	30	3.6%	288	3.9%	263	3.6%
Yau Tsim Mong	29	3.4%	38	4.4%	303	4.1%	327	4.4%
Sham Shui Po	31	3.6%	47	5.5%	399	5.4%	409	5.5%
Kowloon City	57	6.7%	48	5.7%	402	5.4%	417	5.7%
Wong Tai Sin	39	4.6%	49	5.7%	376	5.1%	419	5.7%
Kwun Tong	72	8.4%	79	9.2%	525	7.1%	684	9.3%
Tsuen Wan	41	4.8%	36	4.2%	388	5.2%	310	4.2%
Tuen Mun	65	7.6%	57	6.7%	442	6.0%	493	6.7%
Yuen Long	72	8.4%	74	8.6%	498	6.7%	636	8.6%
North	19	2.2%	36	4.2%	258	3.5%	309	4.2%
Tai Po	35	4.1%	35	4.1%	336	4.5%	305	4.1%
Sai Kung	64	7.5%	55	6.4%	593	8.0%	470	6.4%
Sha Tin	97	11.3%	79	9.3%	840	11.3%	685	9.3%
Kwai Tsing	43	5.0%	58	6.8%	393	5.3%	501	6.8%
Islands	15	1.8%	21	2.5%	178	2.4%	182	2.5%
Total	855	100.0%	855	100.0%	7,402	100.0%	7,377	100.0%
Missing case(s)	72		72		120		145	

Political inclination: \*

#### Hong Kong People Representative Panel

## Hong Kong People Volunteer Panel

	Ra	Raw sample		Weighted sample		Raw sample		ed sample
	Freq	%	Freq	%	Freq	%	Freq	%
Pro-democracy camp	436	47.2%	191	20.9%	3,562	49.3%	1,659	26.2%
Pro-establishment camp	20	2.2%	98	10.7%	47	0.7%	686	10.8%
Localist	221	23.9%	111	12.2%	2,799	38.7%	930	14.7%
Centrist	85	9.2%	200	21.9%	208	2.9%	1,267	20.0%
Others	7	0.8%	2	0.2%	99	1.4%	134	2.1%
No political inclination /								
politically neutral / don't belong	133	14.4%	263	28.8%	362	5.0%	1,369	21.7%
to any camp								
Don't know / hard to say	21	2.3%	49	5.3%	148	2.0%	277	4.4%
Total	923	100.0%	913	100.0%	7,225	100.0%	6,320	100.0%
Missing case(s)	4		14		297		1,202	

Voted political camp: \*

#### Hong Kong People Representative Panel

#### Hong Kong People Volunteer Panel

			r							
	Rav	Raw sample		Weighted sample		Raw sample		ted sample		
	Freq	%	Freq	%	Freq	%	Freq	%		
Democratic	681	73.5%	224	24.2%	6,693	89.4%	1,933	25.7%		
Non-democratic	70	7.6%	291	31.4%	109	1.5%	2,193	29.2%		
Did not vote / blank vote / void										
vote / don't know / hard to say /	157	16.9%	355	38.3%	549	7.3%	2,745	36.5%		
refuse to answer										
Not a registered voter	19	2.0%	57	6.1%	139	1.9%	644	8.6%		
Total	927	100.0%	927	100.0%	7,490	100.0%	7,515	100.0%		

<sup>\* (</sup>Only for respondents aged 18 or above or refuse to answer age)

**Appendix 2: Contact Information** 

	Hong Kong People Representative Panel	Hong Kong People Volunteer Panel
Total valid samples	927	7,522
Survey period	19/4-10/5/2021	19/4-10/5/2021
Success rate	10.2%	8.8%
Questionnaires sent out	9,072	85,130
Questionnaires received	1,090	8,451
Ineligible samples	10	72
Invalid samples	82	601
Incomplete samples	71	256
Standard error	1.6%	0.6%
Sampling error	3.2%	1.1%

**Appendix 3: Quantitative analyses** 

Q1 What do you think is your chance of being infected with the	Hong K	ong People	Representat	ive Panel	Hong	g Kong Peop	le Volunteer	Panel
Coronavirus disease, also known as Wuhan pneumonia, in the coming one month? [Logarithmic Scale]	Frequ	iencies	Perce	entages	Fregi	iencies		ntages
month: [Logartimine Scale]	11040		(Base	=925)	1104		(Base=	7,504)
0% chance (Certainly not)	69		7.5%		626		8.3%	
0.001% chance (1 in 100,000)	141		15.3%		1,135		15.1%	
0.01% chance (1 in 10,000)	57		6.1%		652		8.7%	
0.1% chance (1 in 1,000)	48		5.2%		578		7.7%	
1% chance (1 in 100)	127		13.7%		789		10.5%	
5% chance (1 in 20)	39		4.2%		527		7.0%	
10% chance (1 in 10) } Small chance	59	1626	6.4%	160 00/	771	15.029	10.3%	}79.1%
15% chance	17	}636	1.8%	}68.8%	148	}5,938	2.0%	} /9.1%
20% chance	32		3.4%		228		3.0%	
25% chance	5		0.5%		93		1.2%	
30% chance	27		2.9%		216		2.9%	
35% chance	1		0.2%		123		1.6%	
40% chance	12		1.3%		48		0.6%	
45% chance	2		0.2%		5		0.1%	
50% chance	6	54	6.	9%	3	326	4.3	3%
60% chance	2		0.2%		56		0.7%	
70% chance	3		0.3%		16		0.2%	
80% chance } Large chance	3	}11	0.3%	}1.2%	23	}105	0.3%	}1.4%
90% chance	1		0.1%		7		0.1%	
100% chance (Certainly will)	2		0.2%		3		<0.1%	
Others		1	0.	1%		2	<0.	1%
Don't know / hard to say	2	13	23	.0%	1,	134	15.	1%
Total	9	25	100	0.0%	7,	504	100	.0%
Mean			10	.4%			8.9	9%
Standard error of mean			0.	7%			0.2	2%
Median			1.	0%			1.0	)%
Refuse to answer				2			1	8

		Hong Ko	ong People l	Representati	ive Panel	Hong	Kong Peopl	e Volunteer	Panel
Q2 How satisfied or dissatisfied are you with the government's performance in handling novel coronavirus pneumonia?		Frequencies		Percentages (Base=927)		Frequencies		Percentages	
								(Base=7,512)	
Very much satisfied	) Sociation	43	}198	4.6%	121 40/	549	}1,600	7.3%	121 20/
Somewhat satisfied	} Satisfied	156	}190	16.8%	}21.4%	1,051	}1,000	14.0%	}21.3%
Half-half		18	38	20.	.3%	1,2	250	16.	.6%
Somewhat dissatisfied	} Dissatisfied	190	}540	20.5%	}58.2%	975	}4,649	13.0%	}61.9%
Very much dissatisfied	) Dissaustied	350	}340	37.7%	}30.2%	3,674	}4,049	48.9%	}01.9%
Don't know / hard to say		<	1	<0	.1%	1	13	0.2	2%
Total		92	27	100	0.0%	7,:	512	100	0.0%
Mean values				2	3			2	.2
Standard error of mean				<(	0.1			<(	0.1
Median				2	0			2	.0
Refuse to answer				<	<1			1	0
Net value (Satisfied- Dissatisfied)				-36	.8%			-40	.6%

**Appendix 4: Sample count for each constituency (18 in total)** 

Rank	District Council	Hong Kong People Representative Panel	Hong Kong People Volunteer Panel	Total
1	Sha Tin	97	840	937
2	Eastern	95	696	791
3	Sai Kung	64	593	657
4	Kwun Tong	72	525	597
5	Yuen Long	72	498	570
6	Tuen Mun	65	442	507
7	Kowloon City	57	402	459
8	Kwai Tsing	43	393	436
9	Sham Shui Po	31	399	430
10	Tsuen Wan	41	388	429
11	Wong Tai Sin	39	376	415
12	Tai Po	35	336	371
13	Central & Western	34	313	347
14	Yau Tsim Mong	29	303	332
15	Southern	37	288	325
16	North	19	258	277
17	Islands	15	178	193
18	Wan Chai	10	174	184
	Total	855	7,402	8,257

#### Appendix 5: Survey questionnaire (19/4-10/5/2021)

## **HKPORI:** We Hongkongers & Community Health Survey

Hong Kong Public Opinion Research Institute is politically neutral, we welcome different opinions. All personal data will be kept strictly confidential. You can fill in the questionnaire again at any time to express your latest views, and your last submission will be collated. For enquiries, please email us at panel@pori.hk.

Last	updated: xxxx-xx-xx xx:xx
Ten	tative next update: xxxx-xx
*Re	quired
(Re	gistered member) Panel ID: *
(Plea	se do not alter the pre-filled ID)
(Re	gistered member) Invitation token: *
	se do not alter the pre-filled token)
(Ne	w member) Please first register as a HKPOP Panel member at
http	os://www.pori.hk/panel.html?lang=en *
$\bigcirc$	Already registered as a member earlier (Please go to the survey platform by clicking on the designated hyperlink sent to you by email)
$\bigcirc$	Have just registered as a member
0	Not yet registered as a member, and will register after completing the survey (Please note: Your response will be removed if you have not yet successfully registered as a member at the time of data analysis)
Elig	ibility Confirmation
(Ne	w member)
Em	ail used / will be used in registration: *

Are	you a Hong Kong resident aged 12 or above? *
$\bigcirc$	Yes
$\bigcirc$	No
$\bigcirc$	Don't know / hard to say
Cor	mmunity Health
	w likely do you think it is that you will contract novel coronavirus pneumonia over the next one
	ase select the closest answer. If you have another answer, please fill in the last item.)
	0% chance (Certainly not)
0	0.001% chance (1 in 100,000)
0	0.01% chance (1 in 10,000)
0	0.1% chance (1 in 1,000)
0	1% chance (1 in 100)
$\circ$	5% chance (1 in 20)
$\bigcirc$	10% chance (1 in 10)
$\bigcirc$	15% chance
$\bigcirc$	20% chance
$\bigcirc$	25% chance
$\bigcirc$	30% chance
$\bigcirc$	35% chance
$\bigcirc$	40% chance
$\bigcirc$	45% chance
$\bigcirc$	50% chance
$\bigcirc$	60% chance
$\bigcirc$	70% chance
$\bigcirc$	80% chance
$\bigcirc$	90% chance
0	100% chance (Certainly will)
0	Don't know / hard to say
$\bigcirc$	Other:

## **Community Health**

of n	at do you think is the appropriate timing to completely lift the regulation prohibiting gatherings		
	of more than a specific number of people in public places under the pandemic?		
(Plea	se select the closest answer; If there is no suitable answer at all, please select "don't know / hard to say".)		
$\bigcirc$	Should completely lift the regulation prohibiting gatherings of more than a specific number of		
	people in public places unconditionally → Skip questions related to this regulation		
$\bigcirc$	Number of recovered cases exceeds newly confirmed cases each day		
$\bigcirc$	Number of newly confirmed cases each day falls to a single digit		
$\bigcirc$	No more newly confirmed local case		
$\bigcirc$	No more newly confirmed local or imported case		
$\bigcirc$	No more newly confirmed local case in L consecutive days (Please input L in the next page)		
$\bigcirc$	No more newly confirmed local and imported case in N consecutive days (Please input N in the next		
	page)		
$\bigcirc$	Don't know / hard to say		
case	w many consecutive days (the value of L mentioned before) with no more newly confirmed local e do you think there should be before it is appropriate to completely lift the regulation		
Cor	hibiting gatherings of more than a specific number of people in public places?		
Hov			
Hov and reg	nmunity Health  v many consecutive days (the value of N mentioned before) with no more newly confirmed local imported case do you think there should be before it is appropriate to completely lift the		
Hovand regu	hibiting gatherings of more than a specific number of people in public places?  nmunity Health  w many consecutive days (the value of N mentioned before) with no more newly confirmed local imported case do you think there should be before it is appropriate to completely lift the plation prohibiting gatherings of more than a specific number of people in public places?		
Howard Cor	hibiting gatherings of more than a specific number of people in public places?  nmunity Health  w many consecutive days (the value of N mentioned before) with no more newly confirmed local imported case do you think there should be before it is appropriate to completely lift the plation prohibiting gatherings of more than a specific number of people in public places?  nmunity Health		
Hovand regularity Hovanda pro	hibiting gatherings of more than a specific number of people in public places?  nmunity Health  v many consecutive days (the value of N mentioned before) with no more newly confirmed local imported case do you think there should be before it is appropriate to completely lift the ulation prohibiting gatherings of more than a specific number of people in public places?  nmunity Health  v many newly confirmed cases each day should there be before it would be appropriate to		
Hove and regular their t	hibiting gatherings of more than a specific number of people in public places?  nmunity Health  w many consecutive days (the value of N mentioned before) with no more newly confirmed local imported case do you think there should be before it is appropriate to completely lift the plation prohibiting gatherings of more than a specific number of people in public places?  nmunity Health  w many newly confirmed cases each day should there be before it would be appropriate to hibit gatherings of more than 2 people?\n[The pandemic should be at its worst; For reference,		

Ho	w many newly confirmed cases each day should there be before it would be appropriate to
pro	hibit gatherings of more than 4 people?\n[The number of newly confirmed cases should be
few	er than that in the previous question]
(To	opt for "don't know / hard to say", please input 99999)
Ho	w many newly confirmed cases each day should there be before it would be appropriate to
pro	hibit gatherings of more than 8 people?\n[The number of newly confirmed cases should be
few	er than that in the previous question]
(To	opt for "don't know / hard to say", please input 99999)
Ho	w many newly confirmed cases each day should there be before it would be appropriate to
pro	hibit gatherings of more than 16 people?\n[The number of newly confirmed cases should be
few	er than that in the previous question]
(То	opt for "don't know / hard to say", please input 99999)
Otl	ner Opinions
Ho	w satisfied or dissatisfied are you with the government's performance in handling novel
cor	onavirus pneumonia?
$\bigcirc$	Very much satisfied
$\bigcirc$	Somewhat satisfied
$\bigcirc$	Half-half
$\bigcirc$	Somewhat dissatisfied
$\bigcirc$	Very much dissatisfied
$\bigcirc$	Don't know / hard to say
	•
hal	icating absolutely not supportive, 100 indicating absolutely supportive and 50 indicating half-
	ase rate on a scale of 0 to 100 your extent of support to the Chief Executive Carrie Lam, with 0 icating absolutely not supportive, 100 indicating absolutely supportive and 50 indicating half-f. How would you rate the Chief Executive Carrie Lam?[For weighting purposes only] opt for "don't know / hard to say", please input 8888)

Gen	nerally speaking, how satisfied or dissatisfied are you with the current political condition in
Hon	ng Kong?
$\bigcirc$	Very much satisfied
$\bigcirc$	Somewhat satisfied
$\bigcirc$	Half-half
$\bigcirc$	Somewhat dissatisfied
$\bigcirc$	Very much dissatisfied
$\bigcirc$	Don't know / hard to say
Gen	nerally speaking, how satisfied or dissatisfied are you with the current economic condition in
Hon	ng Kong?
$\bigcirc$	Very much satisfied
$\bigcirc$	Somewhat satisfied
$\bigcirc$	Half-half
$\bigcirc$	Somewhat dissatisfied
$\bigcirc$	Very much dissatisfied
$\bigcirc$	Don't know / hard to say
Gen	nerally speaking, how satisfied or dissatisfied are you with the current livelihood condition in
Hon	ng Kong?
$\bigcirc$	Very much satisfied
$\bigcirc$	Somewhat satisfied
$\bigcirc$	Half-half
$\bigcirc$	Somewhat dissatisfied
$\bigcirc$	Very much dissatisfied
$\bigcirc$	Don't know / hard to say
Oth	er Opinions
Do	you have any survey question to suggest for our surveys?
	ou do not have any suggestion, please leave this space blank.)
Do	you have any needs which you want us to forward to your District Councillor or other persons
you	name here? (Please write down your contacts)
(The	request you make here is not part of our study, we simply want to bridge people who need help with people who can help.)

60 - 6465 - 69

70 or above

## Personal Information (Registered member)

The	following section is about personal information, including: gender, age, educational attainment,			
occi	occupation, political inclination, area of residence, voting behaviour in the 2019 District Council			
Ele	Election. If you have already provided relevant information in the previous PopPanel survey series and have nothing to add or update, you may skip these questions. We will use the past data you			
and				
pro	vided in this survey series for analysis.			
$\bigcirc$	I have already provided my personal information, and has nothing to add or update (skip questions			
	on personal information)			
$\bigcirc$	Provide / update personal information now			
Per	sonal Information			
Ger	nder			
$\bigcirc$	Male			
$\bigcirc$	Female			
$\bigcirc$	Other			
Age				
_	range			
(If p	refer not to provide exact age)			
$\bigcirc$	12 - 14			
$\bigcirc$	15 - 17			
$\bigcirc$	18 - 19			
$\bigcirc$	20 - 24			
$\bigcirc$	25 - 29			
$\bigcirc$	30 - 34			
$\bigcirc$	35 - 39			
$\bigcirc$	40 - 44			
$\bigcirc$	45 - 49			
$\bigcirc$	50 - 54			
$\bigcirc$	55 - 59			

#### **Educational attainment**

(The	highest level attended, regardless of whether you have completed the course, including what you are attending)
$\bigcirc$	Primary or below
$\bigcirc$	Lower secondary (Secondary 1 to 3)
$\bigcirc$	Upper secondary (Secondary 4 to 7 / DSE / Yi Jin)
$\bigcirc$	Tertiary: non-degree course (including diploma / certificate / sub-degree course)
$\bigcirc$	Tertiary: bachelor degree course
$\bigcirc$	Tertiary: postgraduate school or above
Occ	eupation
(Ow	ner / self-employed / freelance / part time / civil servant are not valid answers, please answer according to the job nature or
conte	ent)
$\bigcirc$	Administrator and professional
$\bigcirc$	Clerical and service worker
$\bigcirc$	Production worker
$\bigcirc$	Student
$\bigcirc$	Home-maker / housewife
$\bigcirc$	Retired person
$\bigcirc$	Unemployed / between jobs / other non-employed
$\bigcirc$	Other:
Wh	ich of the following best describes your political inclination?
$\bigcirc$	Localist
$\bigcirc$	Pro-democracy camp
$\bigcirc$	Centrist
$\bigcirc$	Pro-establishment camp
$\bigcirc$	No political inclination / politically neutral / do not belong to any camp
$\bigcirc$	Don't know / hard to say
$\bigcirc$	Other:

Area	a of residence
$\bigcirc$	Central & Western District
$\bigcirc$	Wan Chai
$\bigcirc$	Eastern District
$\bigcirc$	Southern District
$\bigcirc$	Yau Tsim Mong
$\bigcirc$	Sham Shui Po
$\bigcirc$	Kowloon City
$\bigcirc$	Wong Tai Sin
$\bigcirc$	Kwun Tong
$\bigcirc$	Tsuen Wan
$\bigcirc$	Tuen Mun
$\bigcirc$	Yuen Long
$\bigcirc$	North District
$\bigcirc$	Tai Po
$\bigcirc$	Sai Kung
$\bigcirc$	Sha Tin
$\bigcirc$	Kwai Tsing
$\bigcirc$	Islands
Whi	ich candidate did you vote for in the 2019 District Council Election?
$\bigcirc$	Candidate of pro-democracy camp, including localist
$\bigcirc$	Candidate of non-pro-democracy camp, including pro-establishment camp and centrist
$\bigcirc$	Don't know / hard to say
$\bigcirc$	Blank / void vote
$\bigcirc$	Did not vote (was a registered voter of the election)
$\bigcirc$	Did not vote (was not a registered voter of the election)
IDI	

#### End of Questionnaire

Thank you for completing the survey. For enquiries, please email us at panel@pori.hk or call us at 3844 3111 during office hours.