#### HONG KONG PUBLIC OPINION PROGRAM

HONG KONG PUBLIC OPINION RESEARCH INSTITUTE

香港民意研究所 之 香港民意研究計劃

Community Democracy Project Community Health Module
Press Release
June 5, 2020

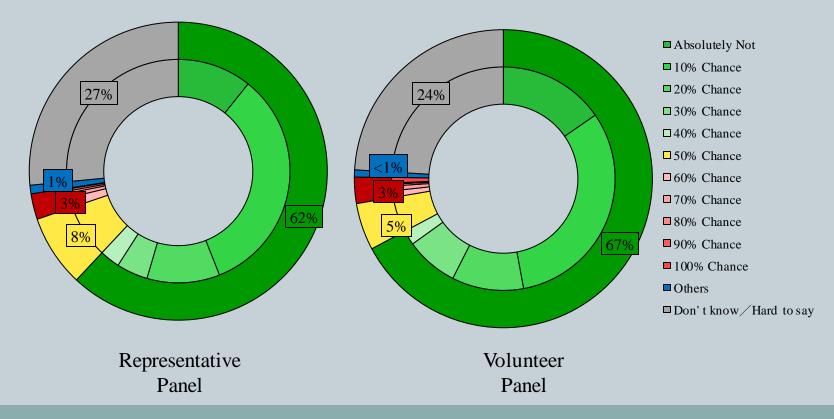
### **Contact Information**

2

	HKPOP Panel									
Date of survey	May 28, 3pm – June 4, 3pm									
Survey method	Online survey									
Target population	Hong Kong residents aged 12+									
	Representative Panel	Volunteer Panel								
Total sample size	916	9,427								
Response rate	11.7%	14.1%								
Sampling error	Sampling error of percentages at +/-3% at 95% confidence level	Sampling error of percentages at +/-1% at 95% confidence level								
Weighting method	Weighting method  The figures are rim-weighted according to 1) gender-age distribution of Hong Kong population and by District Councils population figures from Census and Statistics Department; 2) Voting results of District Councils Election from Registration and Electoral Office; 3) rating distribution of Chief Executive from regular tracking surveys.									



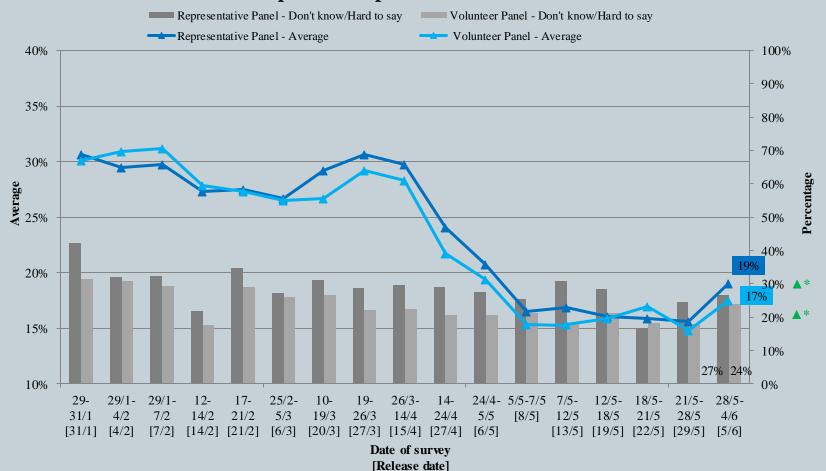
- Latest Date of survey: 28/5-4/6/2020
- Question: How likely do you think you will be infected with the Novel Coronavirus (COVID-19) in the next month, also known as "Wuhan pneumonia"?



<sup>^</sup> The answer options are 0-10 scale and "others/don't know/hard to say".



#### Assessment of the public's expected chance of COVID-19 infection

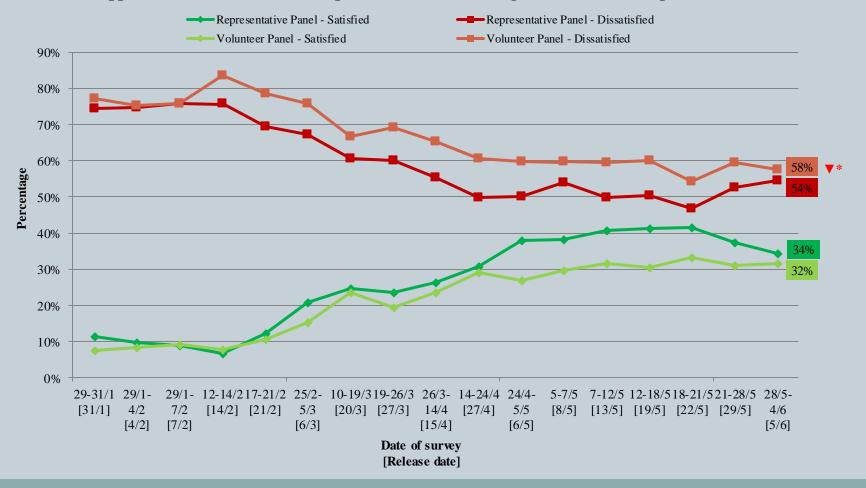


- <u>Latest</u> Date of survey: 28/5-4/6/2020
- Last Date of survey: 21-28/5/2020 (Representative Panel N=1,000 Volunteer Panel N=10,191)

		Hong Kon	g People Repr	esentative Pan	el ( <b>N</b> =916)	Hong Kong People Volunteer Panel (N=9,426)						
Opinion Quest	Satisfied	Half-half	Dissatisfied	Mean <sup>†</sup>	Satisfied	Half-half	Dissatisfied	Mean <sup>†</sup>				
you with the government's performance in handling novel	Latest	37%	10%	52%	2.5	31%	9%	60%	2.4			
	Last	34%	11%	54%	2.5	32%	10% 🔺 *	58%▼*	2.4			



#### Appraisal of HK Government's performance in handling novel coronavirus pneumonia



# **Survey Result - PENRI**

Date of Publishing	20/5	21/5	22/5	23/5	24/5	25/5	26/5	27/5	28/5	29/5	30/5	31/5	1/6	2/6	3/6	4/6	5/6
Imported cases(Ytd)	0	0	8	2	0	0	0	0	1	0	13	3	0	0	2	0	5
Local infected cases(Ytd)	0	0	0	0	0	0	0	0	0	0	0	0	2	3	4	0	1
Post-Epidemic Work Resumption Index (PEWRI)	50.6	51.2	44.6	44.2	48.9	49.1	50.1	56.2	44.6	69.8	50.3	-	-	-	-	-	-
Post-Epidemic Gathering Resumption Index (PEGRI)	59.3	60.2	48.6	49.4	60.1	59.9	59.3	61.1	50.8	76.6	57.4	64.7	27.3	27.0	27.2	56.7	27.2

## **Survey Result - PENRI**



