HONG KONG PUBLIC OPINION PROGRAM

HONG KONG PUBLIC OPINION RESEARCH INSTITUTE

香港民意研究所 之 香港民意研究計劃

Community Democracy Project Community Health Module
Press Release
June 12, 2020

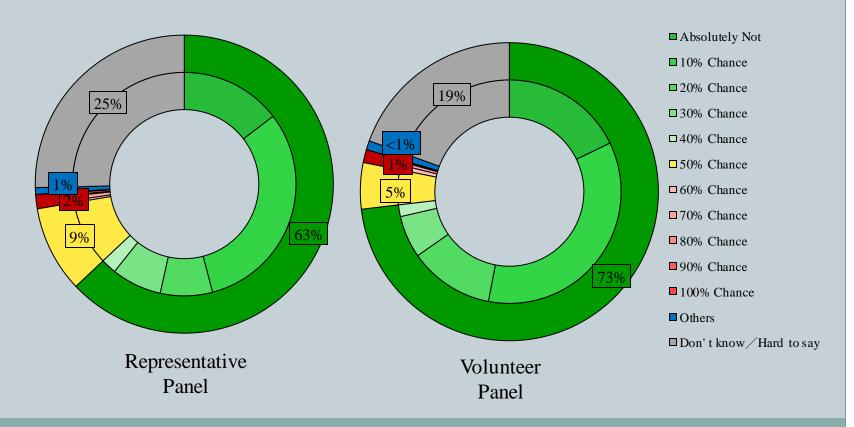
Contact Information

2

	HKPOP Panel									
Date of survey	June 4, 3pm – June 11, 3pm									
Survey method	Online survey									
Target population	Hong Kong residents aged 12+									
	Representative Panel	Volunteer Panel								
Total sample size	852	8,329								
Response rate	10.9%	12.5%								
Sampling error	Sampling error of percentages at +/-3% at 95% confidence level	Sampling error of percentages at +/-1% at 95% confidence level								
Weighting method	The figures are rim-weighted according to 1) gender-age distribution of Hong Kong population and by District Councils population figures from Census and Statistics Department; 2) Voting results of District Councils Election from Registration and Electoral Office; 3) rating distribution of Chief Executive from regular tracking surveys.									

3

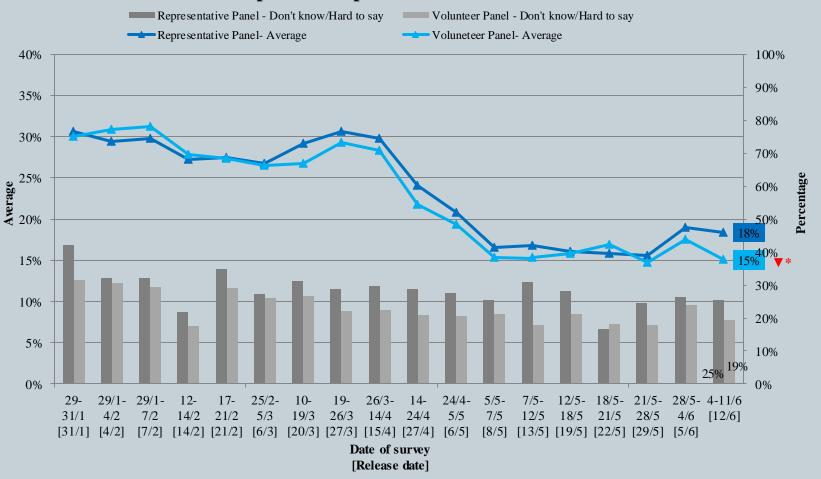
- Latest Date of survey: 4-11/6/2020
- Question: How likely do you think you will be infected with the Novel Coronavirus (COVID-19) in the next month, also known as "Wuhan pneumonia"?



[^] The answer options are 0-10 scale and "others/don't know/hard to say".



Assessment of the public's expected chance of COVID-19 infection



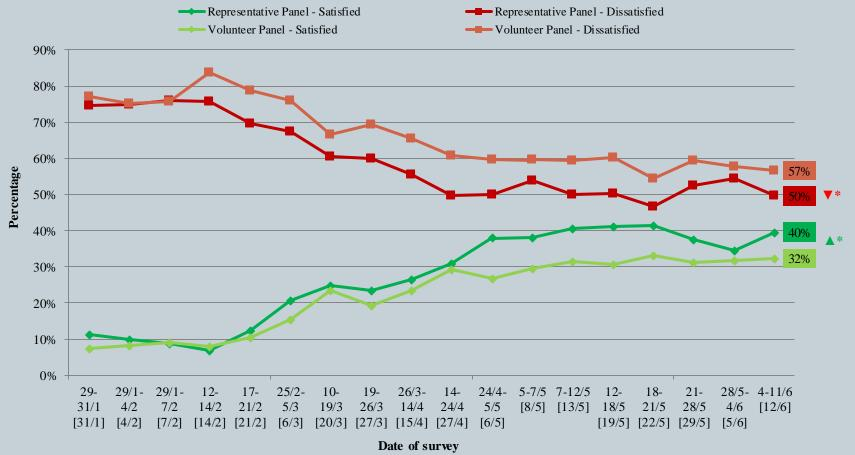
- <u>Latest</u> Date of survey: 4-11/6/2020
- Last Date of survey: 28/5-4/6/2020 (Representative Panel N=916 Volunteer Panel N=9,426)

Opinion Question^		Hong Kor	_	Representa 852)	tive Panel	Hong Kong People Volunteer Panel (N=8,323)						
		Satisfied	Satisfied Half-half		Mean [†]	Satisfied	Half-half	Dissatisfied	Mean [†]			
Q2 How satisfied or dissatisfied are you with the government's performance in handling novel coronavirus pneumonia? Latest Latest	40% 🛦 *	10%	50%▼*	2.6	32%	11%	57%	2.4				
	Last	34%	11%	54%	2.5	32%	10%	58%	2.4			

^{*} Significant change



Appraisal of HK Government's performance in handling novel coronavirus pneumonia



Survey Result - PENRI

Date of Publishing	27/5	28/5	29/5	30/5	31/5	1/6	2/6	3/6	4/6	5/6	6/6	7/6	8/6	9/6	10/6	11/6	12/6
Imported cases(Ytd)	0	1	0	13	3	0	0	2	0	5	3	3	1	1	0	0	0
Local infected cases(Ytd)	0	0	0	0	0	2	3	4	0	1	0	0	0	0	0	0	0
Post-Epidemic Work Resumption Index (PEWRI)	56.2	44.6	69.8	50.3	-	-	-	-	-	-	-	-	-	-			
Post-Epidemic Gathering Resumption Index (PEGRI)	61.1	50.8	76.6	57.4	64.7	27.3	27.0	27.2	56.7	27.2	50.2	50.1	50.0	49.5	55.7	56.4	56.8

Survey Result - PENRI

