

Hong Kong Public Opinion Program of Hong Kong Public Opinion Research Institute

PopPanel Research Report No. 89 cum "We Hongkongers" Research Report No. 62

Survey Date: 9 July to 14 July 2021

Release Date: 16 July 2021

Copyright of this report was generated by the Hong Kong Public Opinion Program (HKPOP) and opened to the world. HKPOP proactively promotes open data, open technology and the free flow of ideas, knowledge and information. The predecessor of HKPOP was the Public Opinion Programme at The University of Hong Kong (HKUPOP). "POP" in this publication may refer to HKPOP or HKUPOP as the case may be.

Research Background

"We Hongkongers" is an initiative advocated by Hong Kong Public Opinion Program (HKPOP) of Hong Kong Public Opinion Research Institute (HKPORI), with the support of many members of the civic society. With reference to the petition website "We the People" hosted by the White House of the United States, "We Hongkongers" aims to reflect public sentiment by conducting scientific research on any issues raised by Hong Kong citizens: https://www.pori.hk/wehongkongers_factsheet_20191017_chi.

"We Hongkongers" Project officially started on 17 October 2019, in the form of intensive rolling surveys. A total of 12 reports were published as of 23 December 2019. In mid-May 2020, in response to the rapid changes in Hong Kong's political and public sentiment, HKPOP redeveloped the "We Hongkongers" Project. Coupled with the rapid development of the "HKPOP Panel" established by PORI in July 2019, PORI decided to launch the "We Hongkongers Panel Survey" to further strengthen interaction with the public and as well as collect and analyze public opinion and there are 29 reports in total. In January 2021, PORI redeveloped the "We Hongkongers" Project again to strengthen the cooperation with non-governmental organizations, civil society organizations, concern groups and professional organizations, and the results will be released in the form of mini-forums to initiate policy discussions.

This report also represents Report No. 89 under HKPOP Panel survey series, as well as Report No. 62 under the "We Hongkongers" Project Series. The theme of this report is "Police Community Relations".

HKPOP sent out emails to all panel members at the beginning of the survey, inviting them to fill in the questionnaire at the designated online platform. Members were allowed to make repeated submissions, while only the last submission of each individual member would be used for analysis.

Contact Information

Herewith the contact information of the "We Hongkongers" Panel Survey:

Table 1: Detailed Contact Information

Survey method	Online survey
Target population	HKPOP Panel samples, namely Hong Kong People Representative Panel (Probability-based Panel) and Hong Kong People Volunteer Panel (Non-probability-based Panel)
Weighting method	The figures are rim-weighted according to 1) gender-age distribution, educational attainment (highest level attended) distribution, economic activity status distribution of Hong Kong population and by District Councils population figures from Census and Statistics Department; 2) Voting results of District Councils Election from Registration and Electoral Office; 3) rating distribution of Chief Executive from regular tracking surveys.
Date of survey	9 July, 3pm – 14 July, 3pm
Total sample size	7,690
Response rate	8.4%
Sampling error ^[1]	Sampling error of percentages at +/-1% at 95% confidence level

^[1] All error figures in this release are calculated at 95% confidence level. "95% confidence level" means that if we were to repeat a certain survey 100 times with different random samples, we would expect 95 times having the population parameter within the respective error margins calculated. Because of sampling errors, when quoting percentages, journalists should refrain from reporting decimal places, whereas one decimal place can be used when quoting rating figures.

PopPanel Composition

Regarding data collection, survey data from both the Hong Kong People Representative Panel and Hong Kong People Volunteer Panel were collected in the form of online questionnaire.

Among them, the Hong Kong People Representative Panel comes from members of the "HKPOP Panel" recruited in regular random telephone surveys. HKPOP uses "HKPOP Panel" as a framework for conducting surveys for different research projects, any eligible family member in the household may be invited to participate in a specific research.

Meanwhile, members of the Hong Kong People Volunteer Panel are recruited online. Citizens only need to self-register in HKPORI website to participate in online questionnaires.

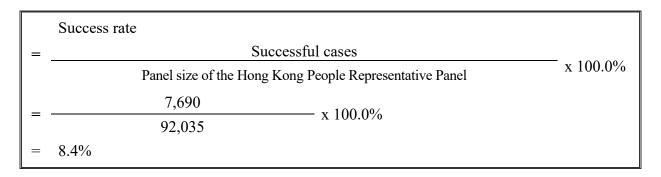
All panel data collected will be adjusted using rim-weighting, to minimize the effects of self-selection bias or participation bias. Details are documented in the Weighting Procedure section.

Response Rate

HKPOP adopts a set of contact definition in compliance with most international standards. Historically, the social research community in Hong Kong has developed its own set of contact rates, cooperation rates, response rates, and so on. HKPOP normally reports the "success rate" for online surveys.

The calculation of the success rates in this study refers to the following tables.

Table 2: Calculation of success rate of the HKPOP Panel (by HKPOP definition)



.

Weighting Procedure

HKPOP has continuously adopted and enhanced its weighting method over the past few decades. For this survey, HKPOP adopts a "2 by 5 by 2 by 4 by 18 by 3 by 13" weighting procedure involving seven variables, namely, gender, age, educational attainment, economic activity status, district (18 cells), voting record (3 cells) and rating of Chief Executive (13 cells). Basically, the raw data of practically all random telephone surveys conducted by HKPOP are rim-weighted by the figures obtained from the Hong Kong Census and Statistics Department and/or Registration and Electoral Office so that the marginal distribution of the sample in terms of gender, age, educational attainment and economic activity status would match with that of the general population figures from the Hong Kong Census and Statistics Department. The marginal distribution of the sample in terms of district and voting record would match that of the general population figures from the Hong Kong Census and Statistics Department and/or Registration and Electoral Office. The marginal distribution of the sample in terms of "rating of Chief Executive" would match that of the general population in HKPOP's regular tracking surveys. This rim-weighting method (sometimes called raking) is found to be the most practicable method in processing HKPOP's survey data.

Specifically, the gender and age groupings used for weighting are as follows:

- Male 12-29
- Male 30-39
- Male 40-49
- Male 50-59
- Male 60 or above

- Female 12-29
- Female 30-39
- Female 40-49
- Female 50-59
- Female 60 or above

The educational attainments used for weighting are as follows:

- Secondary or below
- Tertiary or above

The economic activity statuses used for weighting are as follows:

- Working population / Others
- Home-makers / Housewives
- Students
- Retired person

The districts used for weighting are as follows:

- Central and Western
- Wan Chai
- Eastern
- Southern
- Yau Tsim Mong
- Sham Shui Po
- Kowloon City
- Wong Tai Sin
- Kwun Tong

- Tsuen Wan
- Tuen Mun
- Yuen Long
- North
- Tai Po
- Sai Kung
- Sha Tin
- Kwai Tsing
- Islands

The voting records used for weighting are as follows:

- Candidates of pro-democracy camp
- Candidates of non-pro-democracy camp
- Did not vote / blank/void vote

The "rating of Chief Executive" groupings used for weighting are as follows:

- 0 mark
- 1-9 mark(s)
- 10-19 marks
- 20-29 marks
- 30-39 marks
- 40-49 marks
- 50 marks
- 51-60 marks
- 61-70 marks
- 71-80 marks
- 81-90 marks
- 91-99 marks
- 100 marks

Quantitative Analysis Results

Quantitative analysis results of the "We Hongkongers" Panel Survey, after applying the standard weighting procedures, are as follows, all questions listed hereby are opinion questions:

Table 3: Q1 Survey results, by camp type; Survey period: 9-14/7/2021

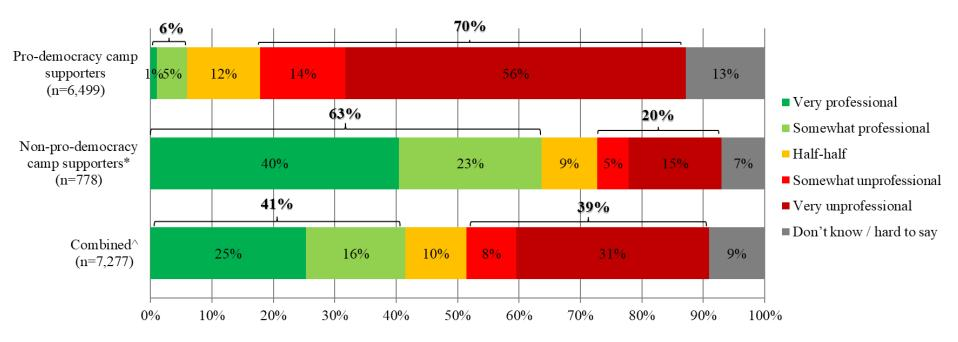
Q1 In the evening on July 1, a man killed himself after attacking a policeman. How professional do you think the Police Force is handling this case?			ocracy camp s (Base=6,499)	_	mocracy camp [2] (Base=778)	Combined ^[3] (Base=7,277)		
Strongly support	Support	1%	}6%	40%	} 63%	25%	}41%	
Somewhat support	} Support	5%) 070	23%	j 03 76	16%	J 4170	
Half-half			12%	Ģ	9%	10%		
Somewhat oppose	1	14%	•	5%)	8%	,	
Strongly oppose	} Oppose	56%	} 70%	15%	} 20%	31%	} 39%	
Don't know / hard to say		13%		7%		9%		
Mean ^[4]			1.6		3.7	3.0		

^[2] Include: pro-establishment camp supporters, centrist supporters, no political inclination / politically neutral / do not belong to any camp

^[3] The aggregated figures come from adjusting the by-group weighted figures using ratio of "pan-democratic" vs "non-pan-democratic" collected in regular tracking survey.

^[4] The mean value is calculated by quantifying all individual responses into 1, 2, 3, 4, 5 marks according to their degree of positive level, where 1 is the lowest and 5 the highest, and then calculate the sample mean.

Chart 1: Q1 Combined chart, by camp type



^{*} Include: pro-establishment camp supporters, centrist supporters, no political inclination / politically neutral / do not belong to any camp

[^] The aggregated figures come from adjusting the by-group weighted figures using ratio of "pan-democratic" vs "non-pan-democratic" collected in regular tracking survey

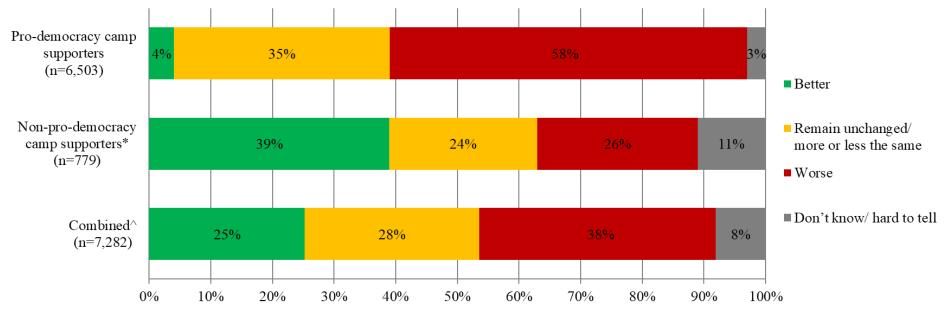
Table 4: Q2 Survey results, by camp type; Survey period: 9-14/7/2021

Q2 Do you think the relationship between the police and the community will become better, worse, or remain unchanged in a year from now?	Pro-democracy camp supporters (Base=6,503)	Non-pro-democracy camp supporters ^[5] (Base=779)	Combined ^[6] (Base=7,282)
Better	4%	39%	25%
Remains unchanged/ more or less the same	35%	24%	28%
Worse	58%	26%	38%
Don't know / hard to say	3%	11%	21%

^[5] Include: pro-establishment camp supporters, centrist supporters, no political inclination / politically neutral / do not belong to any camp

^[6] The aggregated figures come from adjusting the by-group weighted figures using ratio of "pan-democratic" vs "non-pan-democratic" collected in regular tracking survey.

Chart 2: Q2 Combined chart, by camp type



^{*} Include: pro-establishment camp supporters, centrist supporters, no political inclination / politically neutral / do not belong to any camp

[^] The aggregated figures come from adjusting the by-group weighted figures using ratio of "pan-democratic" vs "non-pan-democratic" collected in regular tracking survey

Appendices

Appendix 1: Demographic profile of respondents

Gender: Pro-democracy cam	o supporters Non-pro-democracy ca	mp supporters # Total
---------------------------	-----------------------------------	-----------------------

		Raw sample		Weighted sample		Raw sample		Weighted sample		Raw sample		Weight	ed sample
		Freq	%	Freq	%	Freq	%	Freq	%	Freq	%	Freq	%
Male		3,512	54.0%	1,276	46.6%	444	57.0%	2,197	50.6%	3,956	54.3%	3,473	49.1%
Female		2,981	45.8%	1,452	53.0%	334	42.9%	2,141	49.4%	3,315	45.5%	3,593	50.8%
Other		11	0.2%	10	0.4%	1	0.1%	<1	<0.1%	12	0.2%	10	0.1%
	Total	6,504	100.0%	2,739	100.0%	779	100.0%	4,338	100.0%	7,283	100.0%	7,076	100.0%
	Missing case(s)	0		0		0		0		0		0	

Age: Pro-democracy camp supporters	Non-pro-democracy camp supporters #	Total
------------------------------------	-------------------------------------	-------

	Raw sample		Weighted sample		Raw sample		Weighted sample		Raw sample		Weighted sample	
	Freq	%	Freq	%	Freq	%	Freq	%	Freq	%	Freq	%
12 - 29	944	14.5%	801	29.3%	59	7.6%	504	11.6%	1,003	13.8%	1,305	18.4%
30 - 39	1,569	24.1%	367	13.4%	138	17.7%	499	11.5%	1,707	23.4%	866	12.2%
40 - 49	1,677	25.8%	520	19.0%	187	24.0%	837	19.3%	1,864	25.6%	1,357	19.2%
50 - 59	1,456	22.4%	594	21.7%	222	28.5%	1,493	34.4%	1,678	23.0%	2,087	29.5%
60 or above	855	13.2%	456	16.7%	173	22.2%	1,005	23.2%	1,028	14.1%	1,461	20.7%
Total	6,501	100.0%	2,739	100.0%	779	100.0%	4,338	100.0%	7,280	100.0%	7,076	100.0%
Missing case(s)	3		<1		0		0		3		<1	

Education attainment: Pro-democracy camp supporters						ro-democrac	ey camp s	upporters #	Total			
	Raw sample		Weighted sample		Raw sample		Weighted sample		Raw sample		Weighted samp	
	Freq	%	Freq	%	Freq	%	Freq	%	Freq	%	Freq	%
Primary or below	12	0.2%	37	1.4%	3	0.4%	23	0.5%	15	0.2%	60	0.8%
Secondary	1,057	16.3%	1,261	46.1%	180	23.3%	1,406	32.5%	1,237	17.0%	2,667	37.7%
Tertiary or above	5,428	83.5%	1,440	52.6%	591	76.4%	2,901	67.0%	6,019	82.8%	4,341	61.4%
Total	6,497	100.0%	2,738	100.0%	774	100.0%	4,330	100.0%	7,271	100.0%	7,068	100.0%
Missing case(s)	7		<1		5		8		12		8	

Occupation:	Pro-	democracy	camp sup	porters	Non-pr	o-democrac	cy camp si	upporters #	Total				
	Raw	sample	Weighted sample		Raw sample		Weighted sample		Raw sample		Weighted samp		
	Freq	%	Freq	%	Freq	%	Freq	%	Freq	%	Freq	%	
Administrators and	2,577	39.7%	387	14.1%	275	35.5%	1,167	27.0%	2,852	39.3%	1,554	22.0%	
professionals	2,377	37.170	307	11.170	273	33.370	1,107	27.070	2,032	37.370	1,551	22.070	
Clerks and service workers	1,719	26.5%	852	31.1%	190	24.5%	834	19.3%	1,909	26.3%	1,687	23.9%	
Workers	147	2.3%	185	6.7%	23	3.0%	235	5.5%	170	2.3%	420	6.0%	
Students	264	4.1%	212	7.7%	13	1.7%	263	6.1%	277	3.8%	474	6.7%	
Home-makers /	309	4.8%	298	10.9%	36	4.6%	371	8.6%	345	4.8%	670	9.5%	
housewives	307	T.070	270	10.770	30	7.070	3/1	0.070	343	T. 070	070	7.570	
Others	1,472	22.7%	804	29.4%	238	30.7%	1,445	33.5%	1,710	23.5%	2,249	31.9%	
Total	6,488	100.0%	2,738	100.0%	775	100.0%	4,316	100.0%	7,263	100.0%	7,054	100.0%	
Missing case(s)	16		1		4		22		20		22		

Kwai Tsing

Islands

District:	Pro-democracy camp suppo					o-democrac	cy camp su	ipporters #	Total				
	Raw	sample	Weight	ed sample	Raw	sample	Weight	ed sample	Raw	sample	Weight	ed sample	
	Freq	%	Freq	%	Freq	%	Freq	%	Freq	%	Freq	%	
Central & Western	252	3.9%	73	2.7%	29	3.8%	131	3.0%	281	3.9%	204	2.9%	
Wan Chai	165	2.6%	30	1.1%	26	3.4%	231	5.4%	191	2.7%	261	3.7%	
Eastern	623	9.7%	111	4.2%	83	10.9%	344	8.0%	706	9.8%	455	6.5%	
Southern	253	3.9%	137	5.1%	27	3.5%	174	4.0%	280	3.9%	311	4.5%	
Yau Tsim Mong	260	4.0%	106	4.0%	34	4.5%	240	5.6%	294	4.1%	347	5.0%	
Sham Shui Po	347	5.4%	70	2.6%	42	5.5%	330	7.7%	389	5.4%	401	5.8%	
Kowloon City	333	5.2%	95	3.5%	46	6.0%	290	6.8%	379	5.3%	385	5.5%	
Wong Tai Sin	328	5.1%	243	9.1%	36	4.7%	160	3.7%	364	5.1%	403	5.8%	
Kwun Tong	471	7.3%	350	13.1%	52	6.8%	265	6.2%	523	7.3%	614	8.8%	
Tsuen Wan	317	4.9%	189	7.1%	43	5.6%	217	5.1%	360	5.0%	406	5.8%	
Tuen Mun	361	5.6%	262	9.8%	44	5.8%	174	4.1%	405	5.6%	437	6.3%	
Yuen Long	424	6.6%	152	5.7%	60	7.9%	331	7.7%	484	6.7%	484	6.9%	
North	233	3.6%	63	2.4%	21	2.8%	183	4.3%	254	3.5%	246	3.5%	
Tai Po	293	4.6%	117	4.4%	33	4.3%	167	3.9%	326	4.5%	284	4.1%	
Sai Kung	535	8.3%	74	2.8%	50	6.6%	347	8.1%	585	8.1%	421	6.0%	
Sha Tin	730	11.4%	316	11.8%	69	9.1%	324	7.5%	799	11.1%	640	9.2%	

51

16

762

17

6.7%

2.1%

100.0%

345

43

4,296

42

8.0%

1.0%

100.0%

409

159

7,188

95

5.7%

2.2%

100.0%

588

80

6,965

111

8.4%

1.1%

100.0%

5.6%

2.2%

100.0%

243

37

2,669

69

9.1%

1.4%

100.0%

358

143

6,426

78

Total

Missing case(s)

Political inclination:	Pro-	democracy	camp sup	porters	Non-pr	o-democrac	cy camp si	upporters #	Total				
	Raw	sample	Weighted sample		Raw	Raw sample		Weighted sample		Raw sample		ed sample	
	Freq	%	Freq	%	Freq	%	Freq	%	Freq	%	Freq	%	
Pro-democracy camp	3,779	58.1%	1,735	63.4%	0	0.0%	0	0.0%	3,779	51.9%	1,735	24.5%	
Pro-establishment camp	0	0.0%	0	0.0%	52	6.7%	597	13.8%	52	0.7%	597	8.4%	
Localist	2,725	41.9%	1,003	36.6%	0	0.0%	0	0.0%	2,725	37.4%	1,003	14.2%	
Centrist	0	0.0%	0	0.0%	272	34.9%	1,426	32.9%	272	3.7%	1,426	20.1%	
Others	0	0.0%	0	0.0%	0	0.0%	0	0.0%	0	0.0%	0	0.0%	
No political inclination /													
politically neutral / don't	0	0.0%	0	0.0%	455	58.4%	2,315	53.4%	455	6.2%	2,315	32.7%	
belong to any camp													
Don't know / hard to say	0	0.0%	0	0.0%	0	0.0%	0	0.0%	0	0.0%	0	0.0%	
Total	6,504	100.0%	2,739	100.0%	779	100.0%	4,338	100.0%	7,283	100.0%	7,076	100.0%	
Missing case(s)	0		0		0		0		0		0		

Voted political camp:	Pro-democracy camp supporters					o-democrac	cy camp s	upporters #	Total				
	Raw sample		Weighted sample		Raw sample		Weighted sample		Raw sample		Weight	ed sample	
	Freq	%	Freq	%	Freq	%	Freq	%	Freq	%	Freq	%	
Democratic	6,156	95.1%	1,404	51.4%	473	60.8%	485	11.2%	6,629	91.4%	1,889	26.7%	
Non-democratic	20	0.3%	129	4.7%	135	17.4%	2,001	46.1%	155	2.1%	2,130	30.1%	
Did not vote / blank vote /													
void vote / don't know /	198	3.1%	752	27.5%	139	17.9%	1,538	35.5%	337	4.6%	2,290	32.4%	
hard to say / refuse to	170	3.170	732	27.370	137	17.770	1,550	33.370	337	7.070	2,270	32.770	
answer													
Not a registered voter	102	1.6%	447	16.4%	31	4.0%	313	7.2%	133	1.8%	760	10.7%	
Total	6,476	100.0%	2,731	100.0%	778	100.0%	4,337	100.0%	7,254	100.0%	7,068	100.0%	

^{*(}Only for respondents aged 18 or above or refuse to answer age)

[#] Including pro-establishment camp supporters, centrist supporters, no political inclination / politically neutral / do not belong to any camp

Appendix 2: Contact Information

Total valid samples	7,690
Survey period	9-14/7/2021
Success rate	8.4%
Questionnaires sent out	92,035
Questionnaires received	8,205
Ineligible samples	58
Invalid samples	59
Incomplete samples	398
Standard error	0.6%
Sampling error	3.7%

Appendix 3: Quantitative analyses

Q1 Survey results; Survey period: 9-14/7/2021

Q1 In the evening on July 1, a man killed Pro-democracy camp supporters		Non-pro-democracy camp supporters #	Total	
himself after attacking a policeman. How Percentages		Percentages	Percentages	
professional do you think the Police Force is	(D 2.729)	(Day 4.229)	(D. 7.040)	
handling this case?	(Base=2,738)	(Base=4,328)	(Base=7,066)	
Very professional }Professional	1.3%	40.1%	25.1%	
Somewhat professional	4.5%	23.3%	16.0%	
Half-half	12.0%	9.1%	10.2%	
Somewhat	13.8%	5.1%	8.4%	
unprofessional }Unprofessional	}69.7%	}20.2%	}39.3%	
Very unprofessional	55.9%	15.1%	30.9%	
Don't know / hard to say	12.5%	7.4%	9.4%	
Total	100.0%	100.0%	100.0%	
Mean values 1.6		3.7	2.9	
Standard error of mean	<0.1	<0.1	<0.1	
Median	1.0	4.0	3.0	
Refuse to answer	<1	10	10	
Net value (Professional - Unprofessional)	-63.8%	+43.3%	+1.8%	

[#] Including pro-establishment camp supporters, centrist supporters, no political inclination / politically neutral / do not belong to any camp

Q2 Survey results; Survey period: 9-14/7/2021

Q2 Do you think the relationship between the	Pro-democracy camp supporters	Non-pro-democracy camp supporters #	Total
police and the community will become better,	Percentages	Percentages	Percentages
worse, or remain unchanged in a year from	(Page 2.720)	(Page 4 229)	(Dans 7.076)
now?	(Base=2,739)	(Base=4,338)	(Base=7,076)
Better	3.9%	38.8%	25.3%
Worse	57.9%	26.0%	38.3%
Remains unchanged / more or less the same	34.8%	24.2%	28.3%
Don't know / hard to say	3.5%	10.9%	8.1%
Total	100.0%	100.0%	100.0%
Refuse to answer	<1	0	<1
Net value (Better - Worse)	-54.0%	+12.8%	-13.0%

[#] Including pro-establishment camp supporters, centrist supporters, no political inclination / politically neutral / do not belong to any camp

Appendix 4: Survey questionnaire (9-14/7/2021)

We Hongkongers & Community Health Survey

Hong Kong Public Opinion Research Institute is politically neutral. We welcome different opinions. All personal data will be kept strictly confidential. You can fill in the questionnaire again to express your latest views. When we need to work on the data, your last submission will be used. For enquiries, please email us at panel@pori.hk.

Las	t updated: xxxx-xx-xx
Ten	tative next update: xxxx-xx-xx
*Re	quired
Elig	gibility Confirmation
Are	you a Hong Kong resident aged 12 or above? *
\bigcirc	Yes
\bigcirc	No
(Ne	w member) Please first register as a HKPOP Panel member at
http	os://www.pori.hk/panel.html?lang=en *
\bigcirc	Already registered as a member earlier (Please go to the survey platform by clicking on the
	designated hyperlink sent to you by email)
\bigcirc	Have just registered as a member
\bigcirc	Not yet registered as a member, and will register after completing the survey (Please note: Your
	response will be removed if you have not yet successfully registered as a member at the time of data analysis)
(Ne	w member) Email used / will be used in registration: *
We	Hongkongers Series
In t	he evening on July 1, a man killed himself after attacking a policeman. How professional do you
thin	k the Police Force is handling this case?
\bigcirc	Very professional
\bigcirc	Somewhat professional

\bigcirc	Half-half
0	
0	Somewhat unprofessional
0	Very unprofessional Don't know / hard to say
\bigcirc	Don't know / nard to say
	you think the relationship between the police and the community will become better, worse, or ain unchanged in a year from now?
\bigcirc	Better
\bigcirc	Worse
\bigcirc	Remains unchanged / more or less the same
0	Don't know / hard to say
0	Don't know / hard to say
Con	nmunity Health
	v likely do you think it is that you will contract novel coronavirus pneumonia over the next one
mon	
	se select the closest answer)
0	0% chance (Certainly not)
0	0.001% chance (1 in 100,000)
0	0.01% chance (1 in 10,000)
0	0.1% chance (1 in 1,000)
0	1% chance (1 in 100)
\circ	5% chance (1 in 20)
\bigcirc	10% chance (1 in 10)
\bigcirc	15% chance
\bigcirc	20% chance
\bigcirc	25% chance
\bigcirc	30% chance
\bigcirc	35% chance
\bigcirc	40% chance
\bigcirc	45% chance
\bigcirc	50% chance
\bigcirc	60% chance
\bigcirc	70% chance
\bigcirc	80% chance
\bigcirc	90% chance
\bigcirc	100% chance (Certainly will)
\bigcirc	Don't know / hard to say
\bigcirc	Other:

Hov	v satisfied or dissa	tisfied are yo	u with the go	vernment's p	erformance ir	n handling no	vel
coro	onavirus pneumon	nia?					
\bigcirc	Very much satisfied						
\bigcirc	Somewhat satisfic	ed					
\bigcirc	Half-half						
\bigcirc	Somewhat dissati	sfied					
\bigcirc	Very much dissat	isfied					
\bigcirc	Don't know / hard	d to say					
Oth	er Opinions						
indi	se rate on a scale cating absolutely . How would you	not supportiv	e, 100 indicat	ing absolutely			•
	Don't know / hard	d to say					
O	Don't know / nare	u to say					
	erally speaking, h		or dissatisfied	are you with	the current	in Hong	Kong?
(Very much	Somewhat		Somewhat	Very much	Don't know
		satisfied	satisfied	Half-half	dissatisfied	dissatisfied	hard to say
P	olitical condition	544151154	500151100		<u> </u>		
	onomic condition						
	elihood condition						
Do y	er Opinions You have any surv ou do not have any sugg			•			
person	you have any mess sons you name her request you make here er District Councillor, r ave any suggestion, ple	re? (Please pr is not part of our new or senior con	ovide their id study. We simply nmunity leaders, p	entities and y want to assist pe	our contacts)	send a message	to current or

Personal Information

(Reg	gistered member) This section is about personal information. If you have already provided
rele	vant information in this survey series and have nothing to add or update, you may skip these
que	stions. We will use the past data you provided in this survey series for analysis.
\bigcirc	I have already provided my personal information, and has nothing to add or update (skip questions
	on personal information)
\bigcirc	Provide / update personal information now
Gen	ıder
\bigcirc	Male
\circ	Female
\bigcirc	Other
Age	
	years old
0	12 - 14
0	15 - 17
0	18 - 19
0	20 - 24
\bigcirc	25 - 29
\bigcirc	30 - 34
\bigcirc	35 - 39
\bigcirc	40 - 44
\bigcirc	45 - 49
\bigcirc	50 - 54
\bigcirc	55 - 59
\bigcirc	60 - 64
\bigcirc	65 - 69
\bigcirc	70 or above
Edu	acational attainment
(The	highest level attended, regardless of whether you have completed the course, including what you are attending)
\bigcirc	Primary or below
\bigcirc	Lower secondary (Secondary 1 to 3)
\bigcirc	Upper secondary 4 to 7 / DSE / Yi Jin)
\bigcirc	Tertiary: non-degree course (including diploma / certificate / sub-degree course)
\bigcirc	Tertiary: bachelor degree course
\bigcirc	Tertiary: postgraduate school or above

Occupation

(Owr	ner / self-employed / freelance / part time / civil servant are not valid answers, please answer according to the job nature or
conte	ent)
\bigcirc	Administrator and professional
\bigcirc	Clerical and service worker
\bigcirc	Production worker
\bigcirc	Student
\bigcirc	Home-maker / housewife
\bigcirc	Retired person
\bigcirc	Unemployed / between jobs / other non-employed
\bigcirc	Other:
	ich of the following best describes your political inclination?
	domise the four camps)
0	Localist
0	Pro-democracy camp
0	Centrist
0	Pro-establishment camp
0	Other:
0	No political inclination / politically neutral / do not belong to any camp
\bigcirc	Don't know / hard to say
Are	a of residence
\bigcirc	Central & Western District
\bigcirc	Wan Chai
\bigcirc	Eastern District
\bigcirc	Southern District
\bigcirc	Yau Tsim Mong
\bigcirc	Sham Shui Po
\bigcirc	Kowloon City
\bigcirc	Wong Tai Sin
\bigcirc	Kwun Tong
\bigcirc	Tsuen Wan
\bigcirc	Tuen Mun
\bigcirc	Yuen Long
\bigcirc	North District
\bigcirc	Tai Po
\bigcirc	Sai Kung
\bigcirc	Sha Tin
\bigcirc	Kwai Tsing

\bigcirc	Islands
Whi	ich candidate did you vote for in the 2019 District Council Election?
\bigcirc	Candidate of pro-democracy camp, including localist
\bigcirc	Candidate of non-pro-democracy camp, including pro-establishment camp and centrist
\bigcirc	Don't know / hard to say
\bigcirc	Blank / void vote
\bigcirc	Did not vote (was a registered voter of the election)
\bigcirc	Did not vote (was not a registered voter of the election)

End of Questionnaire

Thank you for completing the survey. For enquiries, please email us at panel@pori.hk.