#### HONG KONG PUBLIC OPINION PROGRAM

HONG KONG PUBLIC OPINION RESEARCH INSTITUTE

香港民意研究所 之 香港民意研究計劃

"We Hongkongers" Panel Survey
Latest Results
August 20, 2021

#### HONG KONG PUBLIC OPINION PROGRAM

HONG KONG PUBLIC OPINION RESEARCH INSTITUTE

香港民意研究所 之 香港民意研究計劃

限聚指數 Group Gathering Prohibition Index 20/8/2021

### 樣本資料 - 限聚指數基準調查

#### **Contact Information - Group Gathering Prohibition Index Benchmark Survey**

		- //
	3	))
	J	
_		// /
_		

	香港民研意見群組成員 HKPOP Panel
調查日期 Survey date	16/7 15:00 – 21/7 15:00
調查方法 Survey method	以電郵接觸群組成員,並於網上完成調查 Online survey
訪問對象 Target population	十二歲或以上的香港市民 Hong Kong residents aged 12+
總成功樣本 Total sample size	5,636
回應比率 Response rate	6.1%
抽樣誤差 Sampling error	95%置信水平,百分比誤差+/-1% Sampling error of percentages at +/-1% at 95% confidence level
加權方法 Weighting method	按照1) 政府統計處提供的全港人口年齡及性別分佈統計數字、各區議會人口數字; 2) 選舉事務處提供的區議會選舉結果;3) 常規調查中的特首評分分佈數字,以 「反覆多重加權法」作出調整。 The figures are rim-weighted according to 1) gender-age distribution of Hong Kong population and by District Councils population figures from Census and Statistics Department; 2) Voting results of District Councils Election from Registration and Electoral Office; 3) rating distribution of Chief Executive from regular tracking surveys.

#### 限聚指數

#### **Group Gathering Prohibition Index**

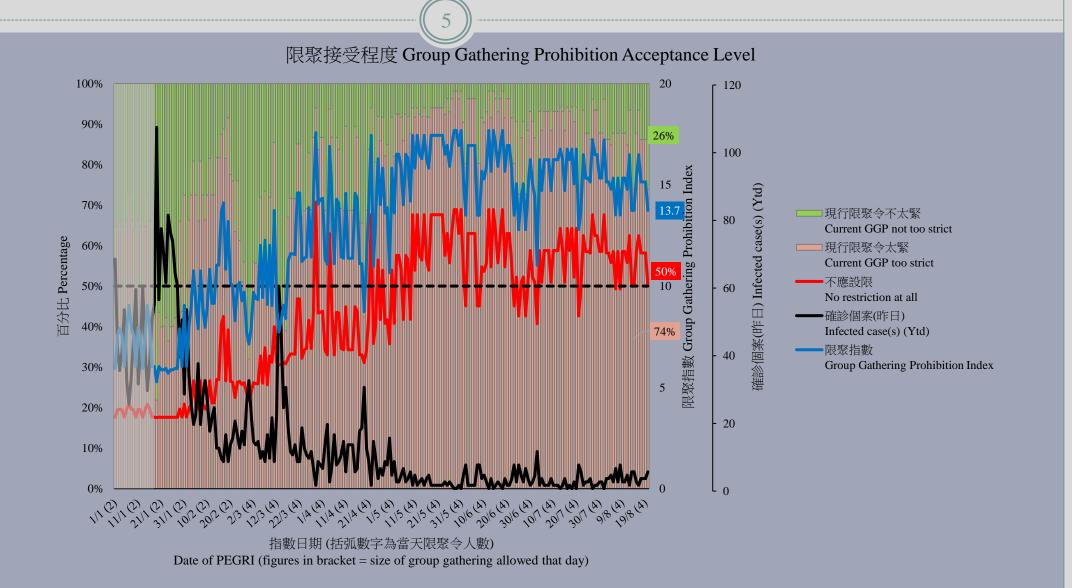
4

- 最新調查日期 Latest survey date: 16-21/7/2021 (N=5,636)
- 上次調查日期 Last survey date: 18-23/6/2021 (N=6,158)
- 上上次調査日期 Second last survey date: 17-24/5/2021 (N=6,583)

#### 意見題目 **Opinion Questions** 你認為香港應否無條件全面撤銷「限聚令」? Do you think the regulation prohibiting gatherings of more than a specific number of people in public places should be completely lifted unconditionally in Hong Kong? 應該無條件撤銷「限聚令」 Yes, the ban should be lifted unconditionally 不應該,應視乎疫情而定 No, it should depend on the epidemic situation 不知道/很難說 Don't know / hard to say [追問沒有選擇應該"無條件撤銷「限聚令」"者] [For respondents NOT answering "Yes, the ban should be lifted unconditionally"] 你認為每天新增確診個案數應是多少,才適合將「限聚令」訂於2人? How many newly confirmed cases each day should there be before it would be appropriate 你認為每天新增確診個案數應是多少,才適合將「限聚令」訂於4人? to prohibit gatherings of more than 2 people? 你認為每天新增確診個案數應是多少,才適合將「限聚令」訂於8人? How many newly confirmed cases each day should there be before it would be appropriate 你認為每天新增確診個案數應是多少,才適合將「限聚令」訂於16人? to prohibit gatherings of more than 4 people? 你認為感染個案清零多少天後, 限聚令應該全面撤銷? How many newly confirmed cases each day should there be before it would be appropriate to prohibit gatherings of more than 8 people? How many newly confirmed cases each day should there be before it would be appropriate 請於以下欄位列舉你認為合適的[個案數及限聚人數]組合..... to prohibit gatherings of more than 16 people? After how many days of zero infection do you think the group gathering ban should be lifted altogether? Please list combinations of [number of cases & number of people allowed in gatherings] that you think is appropriate in the field below:

#### 調查結果 - 限聚接受程度

#### **Survey Result – Group Gathering Prohibition Acceptance Level**



#### 限聚指數 - 分析評論

#### **Group Gathering Prohibition Index – Commentary**

香港教育中心商會副主席任偉豪指出:「根據上星期五香港民研公佈有關復課安排的調查結果顯示,小學和中學家長分別有71%和58%認為維持半日上課會導致不便。另一方面,小學和中學家長分別有44%和71%贊成九月時恢復全日上課。雖然較多小學家長比中學家長感到不便,但有趣的是,小學家長比中學家長較少贊成恢復全日上課。可能小學家長認為雖然半日上課會導致較多不便,但因小學生未能接種疫苗,所以全日課較為危險。也有可能小學家長認為半日課所換來的是較多時間親子相處、參加課外活動、溫習和休息,所以就算是較多不便,也覺值得。」

Vice Chairman of The Hong Kong Chamber of Education Centres Yam Wai Ho observed, "According to the results of the class resumption survey released by PORI last Friday, 71% and 58% of parents in primary and secondary schools considered it inconvenient to maintain half-day classes. On the other hand, 44% and 71% of parents in primary and secondary schools respectively agreed to resuming full-day classes in September. Although primary school parents felt more inconvenient than secondary school parents, it is interesting to note that they were less in favour of having full-day classes. Perhaps they thought that although half-day schooling would be more inconvenient, full-day schooling would be more dangerous for primary students who could not be vaccinated. Another possible reason is that primary school parents thought that half-day schooling would provide more time to cultivate parent-child relationship, for children to participate in extracurricular activities, revisions and rests, so they still felt it worth practising."

#### HONG KONG PUBLIC OPINION PROGRAM

HONG KONG PUBLIC OPINION RESEARCH INSTITUTE

香港民意研究所 之 香港民意研究計劃

"We Hongkongers" Panel Survey
Latest Results
August 20, 2021

## Contact Information - "We Hongkongers" Panel Survey

7		- //
(	X	)
		//

	HKPOP Panel
Date of survey	August 16, 3pm – August 19, 3pm
Survey method	Online survey
Target population	Hong Kong residents aged 12+
Total sample size	6,981
Response rate	7.6%
Sampling error	Sampling error of percentages at +/-1% at 95% confidence level
Weighting method	The figures are rim-weighted according to 1) gender-age distribution, educational attainment (highest level attended) distribution, economic activity status distribution of Hong Kong population and by District Councils population figures from Census and Statistics Department; 2) Voting results of District Councils Election from Registration and Electoral Office; 3) rating distribution of Chief Executive from regular tracking surveys.

# Overall Sample Results

- 10
- <u>Latest</u> survey period: 16-19/8/2021; <u>Last</u> survey date: 15-18/3/2021
- Question: Q1 How confident are you in Hong Kong's political environment in future?

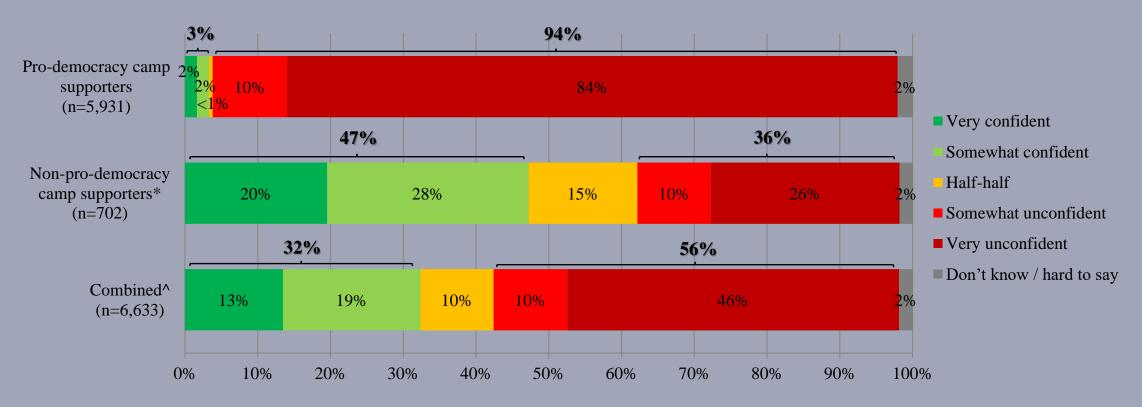
	Pro-democracy camp supporters (n=5,931)	Non-pro-democracy camp supporters* (n=702)	Combined^ (n=6,633)
Very confident	2% ()	20% (▲5%)	13% ( <b>△</b> 5%)
Somewhat confident	2% (▼1%)	28% (▲2%)	19% (▲3%)
Half-half	<1% ()	15% (▲2%)	10% (▲3%)
Somewhat unconfident	10% ( <b>1</b> %) <b>94%</b>	10% (▼1%) 26% (▼6%) 36% (▼7%)	10% () <b>56%</b>
Very unconfident	<b>84%</b> (▼1%)	26% ( <b>▼</b> 6%)	46% ( <b>▼</b> 9%)
Don't know / hard to say	2% (▲2%)	2% ( <b>V</b> 2%)	2% ()
Mean <sup>†</sup>	1.2 ()	3.0 (▲0.3)	2.4 (▲0.3)

<sup>\*</sup> Include: pro-establishment camp supporters, centrist supporters, no political inclination / politically neutral / do not belong to any camp

<sup>^</sup> The aggregated figures come from adjusting the by-group weighted figures using ratio of "pan-democratic" vs "non-pan-democratic" collected in regular tracking survey.

<sup>†</sup> The mean value is calculated by quantifying all individual responses into 1, 2, 3, 4, 5 marks according to their degree of positive level, where 1 is the lowest and 5 the highest, and then calculate the sample mean.

- Latest survey period: 16-19/8/2021; Last survey date: 15-18/3/2021
- Question: Q1 How confident are you in Hong Kong's political environment in future?



<sup>\*</sup> Include: pro-establishment camp supporters, centrist supporters, no political inclination / politically neutral / do not belong to any camp

<sup>^</sup> The aggregated figures come from adjusting the by-group weighted figures using ratio of "pan-democratic" vs "non-pan-democratic" collected in regular tracking survey.

- 12)
- Latest survey period: 16-19/8/2021; Last survey date: 15-18/3/2021
- Question: Q2 How confident are you in the level of personal freedom enjoyed by Hong Kong people in future?

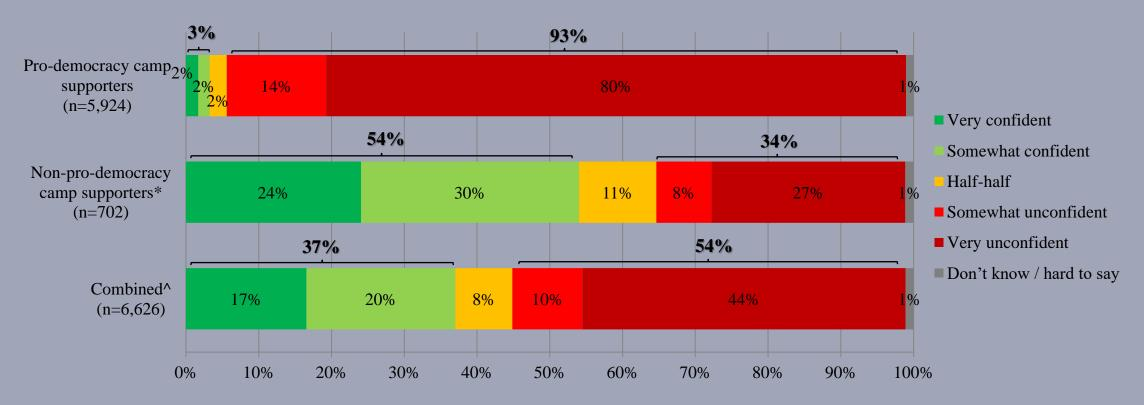
	Pro-democracy camp supporters (n=5,924)	Non-pro-democracy camp supporters* (n=702)	Combined^ (n=6,626)
Very confident	2% () 3%	24% (▲5%) 54%	17% (▲5%) 37%
Somewhat confident	2% (▼1%)	30% (\$\lambda 2\%) \ \ \ \ (\$\lambda 7\%)	20% (▲3%)
Half-half	2% ()	11% (▲4%)	8% (▲3%)
Somewhat unconfident	14% ( <b>1</b> %) <b>93%</b>	8% (▼7%) 27% (▼2%) 34% (▼9%)	10% (\(\nstartv4\)\) 44% (\(\nstartv6\)\)  (\(\nstartv10\)\)
Very unconfident	80% ()	27% ( <b>V</b> 2%)	44% ( <b>▼</b> 6%)
Don't know / hard to say	1% ()	1% ( <b>▼</b> 2%)	1% (▼1%)
Mean <sup>†</sup>	1.3 ()	3.2 (▲0.2)	2.5 (▲0.3)

<sup>\*</sup> Include: pro-establishment camp supporters, centrist supporters, no political inclination / politically neutral / do not belong to any camp

<sup>^</sup> The aggregated figures come from adjusting the by-group weighted figures using ratio of "pan-democratic" vs "non-pan-democratic" collected in regular tracking survey.

<sup>†</sup> The mean value is calculated by quantifying all individual responses into 1, 2, 3, 4, 5 marks according to their degree of positive level, where 1 is the lowest and 5 the highest, and then calculate the sample mean.

- <u>Latest</u> survey period: 16-19/8/2021; <u>Last</u> survey date: 15-18/3/2021
- Question: Q2 How confident are you in the level of personal freedom enjoyed by Hong Kong people in future?



<sup>\*</sup> Include: pro-establishment camp supporters, centrist supporters, no political inclination / politically neutral / do not belong to any camp

<sup>^</sup> The aggregated figures come from adjusting the by-group weighted figures using ratio of "pan-democratic" vs "non-pan-democratic" collected in regular tracking survey.

- 14
- Latest survey period: 16-19/8/2021; Last survey date: 15-18/3/2021
- Question: Q3 How confident are you in Hong Kong's economic prospects?

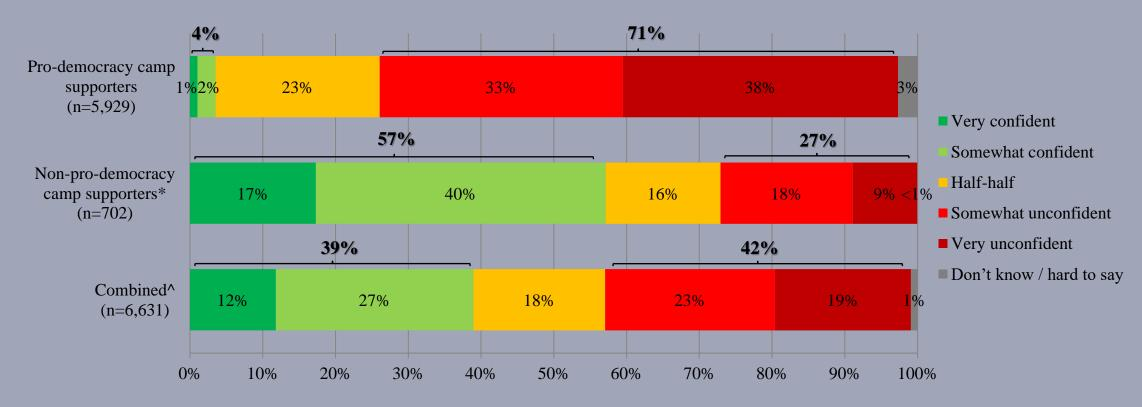
	Pro-democracy camp supporters (n=5,929)	Non-pro-democracy camp supporters* (n=702)	Combined^ (n=6,631)
Very confident	1% (▲1%) 4%	17% ( <b>A</b> 8%) <b>57%</b>	12% ( <b>△</b> 6%)
Somewhat confident	2% (▲1%)	17% (▲8%) 40% (▲9%) 57% (▲17%)	12% (▲6%) 27% (▲9%) 39% (▲15%)
Half-half	23% (▼1%)	16% ( <del>V</del> 6%)	18% (▼4%)
Somewhat unconfident	33% (▲6%) <b>71%</b>	18% (▼1%) 9% (▼8%)  27% (▼10%)	23% (▲1%) 19% (▼10%) 42% (▼10%)
Very unconfident	38% ( <b>▼</b> 7%) ∫ ()	9% ( <b>V</b> 8%) ( <b>V</b> 10%)	19% ( <b>▼</b> 10%)
Don't know / hard to say	3% (▼1%)	<1% (▼2%)	1% ( <b>▼</b> 2%)
Mean <sup>†</sup>	1.9 (▲0.1)	3.4 (▲0.4)	2.9 (▲0.4)

<sup>\*</sup> Include: pro-establishment camp supporters, centrist supporters, no political inclination / politically neutral / do not belong to any camp

<sup>^</sup> The aggregated figures come from adjusting the by-group weighted figures using ratio of "pan-democratic" vs "non-pan-democratic" collected in regular tracking survey.

<sup>†</sup> The mean value is calculated by quantifying all individual responses into 1, 2, 3, 4, 5 marks according to their degree of positive level, where 1 is the lowest and 5 the highest, and then calculate the sample mean.

- Latest survey period: 16-19/8/2021; Last survey date: 15-18/3/2021
- Question: Q3 How confident are you in Hong Kong's economic prospects?



<sup>\*</sup> Include: pro-establishment camp supporters, centrist supporters, no political inclination / politically neutral / do not belong to any camp

<sup>^</sup> The aggregated figures come from adjusting the by-group weighted figures using ratio of "pan-democratic" vs "non-pan-democratic" collected in regular tracking survey.

- 16
- <u>Latest</u> survey period: 16-19/8/2021; <u>Last</u> survey date: 15-18/3/2021
- Question: Q4 How confident are you in Mainland China's political environment in future?

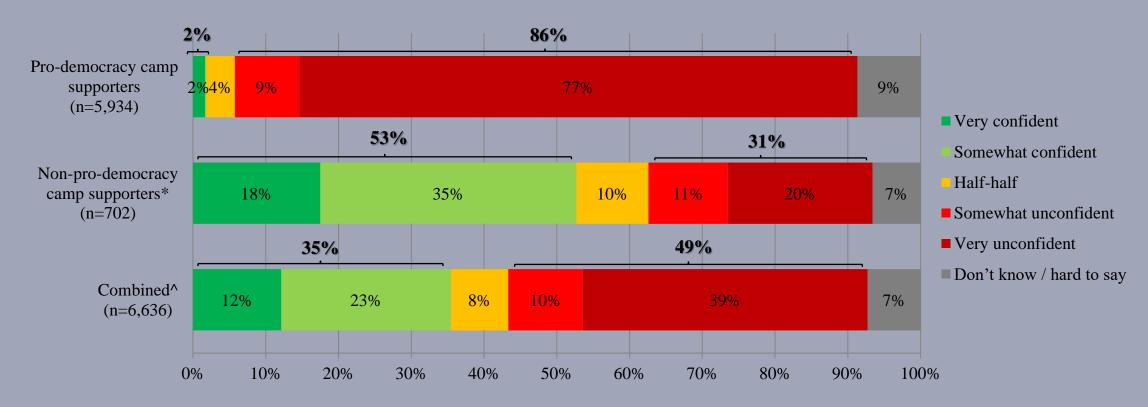
	Pro-democracy camp supporters (n=5,934)	Non-pro-democracy camp supporters* (n=702)	Combined^ (n=6,636)
Very confident	2% (▼1%) 2%	18% (▲4%) <b>33%</b>	12% ( <b>△</b> 3%) ] 35%
Somewhat confident	<1% (▼3%)	35% (\$\lambda 5\%) \ \ \ (\$\lambda 9\%)	23% (▲5%)
Half-half	4% (▲1%)	10% ( <b>V</b> 2%)	8% ()
Somewhat unconfident	9% ( <b>▼</b> 1%)	11% (▲3%) ] 31%	10% (▲2%)  49%
Very unconfident	<b>77% (▼1%)</b>	11% ( <b>3</b> %) 20% ( <b>7</b> 9%) 31% ( <b>7</b> 5%)	39% ( <b>V</b> 10%) ( <b>V</b> 8%)
Don't know / hard to say	9% (\$\lambda 5\%)	7% ( <b>▼</b> 2%)	7% (▲1%)
Mean <sup>†</sup>	1.3 ( 0.1)	3.2 (▲0.3)	2.6 (▲0.3)

<sup>\*</sup> Include: pro-establishment camp supporters, centrist supporters, no political inclination / politically neutral / do not belong to any camp

<sup>^</sup> The aggregated figures come from adjusting the by-group weighted figures using ratio of "pan-democratic" vs "non-pan-democratic" collected in regular tracking survey.

<sup>†</sup> The mean value is calculated by quantifying all individual responses into 1, 2, 3, 4, 5 marks according to their degree of positive level, where 1 is the lowest and 5 the highest, and then calculate the sample mean.

- Latest survey period: 16-19/8/2021; <u>Last</u> survey date: 15-18/3/2021
- Question: Q4 How confident are you in Mainland China's political environment in future?



<sup>\*</sup> Include: pro-establishment camp supporters, centrist supporters, no political inclination / politically neutral / do not belong to any camp

<sup>^</sup> The aggregated figures come from adjusting the by-group weighted figures using ratio of "pan-democratic" vs "non-pan-democratic" collected in regular tracking survey.

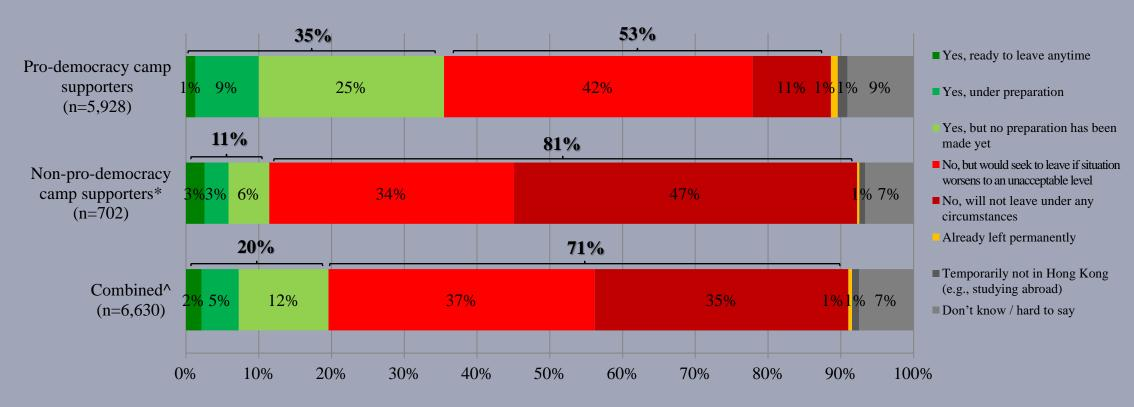
- 18
- Latest survey period: 16-19/8/2021; Last survey date: 15-18/3/2021
- Question: Q5 Do you currently have any plan to leave Hong Kong permanently?

		Pro-democracy camp supporters (n=5,928)	Non-pro-democracy camp supporters* (n=702)	Combined^ (n=6,630)
	Ready to leave anytime	1% ( <b>▼</b> 2%)	3% (▲2%)	2% (▲1%)
Yes	Under preparation	9% (▲1%) 35%	3% (\$\alpha\$2%) 11%	5% (1%) 20%
	But no preparation has been made yet	25% (▲6%)	6% ( <b>▼</b> 7%)	12% (▼3%)
No	But would seek to leave if situation worsens to an unacceptable level	42% ( <b>1</b> %) 53%	34% ( <b>▼</b> 10%) <b>81%</b>	37% ( <b>▼</b> 6%) <b>71%</b>
	Will not leave under any circumstances	11% ( <b>V</b> 3%)	47% (▲11%)	35% (▲8%)
Already left permanently		1% (\(\nstart{4}\%\))	<1% ()	1% ( <b>▼</b> 2%)
Temporarily not in Hong Kong (e.g., studying abroad)		1% ()	1% (▼1%)	1% (▼1%)
Г	Oon't know / hard to say	9% (▲1%)	<b>7</b> % (▲ <b>2</b> %)	7% (▲1%)

<sup>\*</sup> Include: pro-establishment camp supporters, centrist supporters, no political inclination / politically neutral / do not belong to any camp

<sup>^</sup> The aggregated figures come from adjusting the by-group weighted figures using ratio of "pan-democratic" vs "non-pan-democratic" collected in regular tracking survey.

- <u>Latest</u> survey period: 16-19/8/2021; <u>Last</u> survey date: 15-18/3/2021
- Question: Q5 Do you currently have any plan to leave Hong Kong permanently?



<sup>\*</sup> Include: pro-establishment camp supporters, centrist supporters, no political inclination / politically neutral / do not belong to any camp

<sup>^</sup> The aggregated figures come from adjusting the by-group weighted figures using ratio of "pan-democratic" vs "non-pan-democratic" collected in regular tracking survey.

#### 20)

# Subsample Results

\* Excluding those answered "no, will not leave under any circumstances" or "already left permanently" in Q5 (n=6,029)

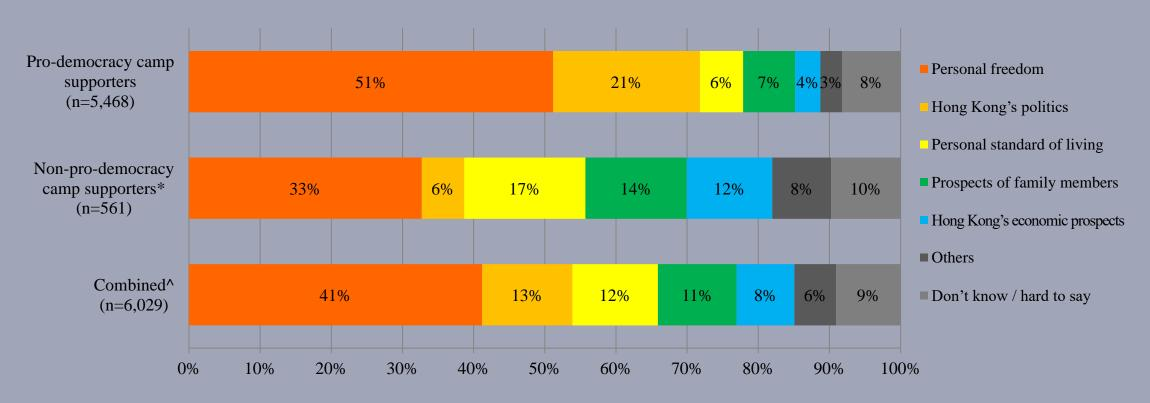
- <u>Latest</u> survey period: 16-19/8/2021; <u>Last</u> survey date: 15-18/3/2021
- Question: Q6 Worsening of condition in which of the following aspects would have the strongest effect of causing you to seek to leave Hong Kong permanently?

	Pro-democracy camp supporters (n=5,468)	Non-pro-democracy camp supporters* (n=561)	Combined^ (n=6,029)
Personal freedom	<b>51%</b> ( <b>V</b> 1%)	33% (▲8%)	41% (▲3%)
Hong Kong's politics	21% (▼6%)	6% ( <b>V</b> 3%)	13% ( <b>V</b> 5%)
Personal standard of living	6% ()	17% (▲1%)	12% (▲1%)
Prospects of family members	<b>7</b> % (▲ <b>3</b> %)	14% ( <b>V</b> 3%)	11% ()
Hong Kong's economic prospects	4% (▲3%)	12% (▲1%)	8% (▲2%)
Others	3% (▲2%)	8% (▲5%)	6% ( <b>△</b> 3%)
Don't know / hard to say	8% ( 1%)	10% (▼10%)	9% (▼5%)

<sup>\*</sup> Include: pro-establishment camp supporters, centrist supporters, no political inclination / politically neutral / do not belong to any camp

<sup>^</sup> The aggregated figures come from adjusting the by-group weighted figures using ratio of "pan-democratic" vs "non-pan-democratic" collected in regular tracking survey.

- <u>Latest survey period: 16-19/8/2021; Last survey date: 15-18/3/2021</u>
- Question: Q6 Worsening of condition in which of the following aspects would have the strongest effect of causing you to seek to leave Hong Kong permanently?



<sup>\*</sup> Include: pro-establishment camp supporters, centrist supporters, no political inclination / politically neutral / do not belong to any camp

<sup>^</sup> The aggregated figures come from adjusting the by-group weighted figures using ratio of "pan-democratic" vs "non-pan-democratic" collected in regular tracking survey.