#### HONG KONG PUBLIC OPINION PROGRAM

HONG KONG PUBLIC OPINION RESEARCH INSTITUTE

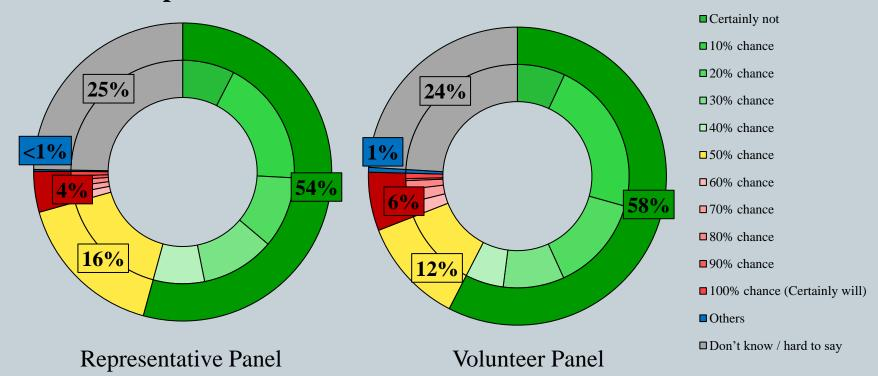
香港民意研究所 之 香港民意研究計劃

Community Democracy Project Community Health Module
Latest Results
August 14, 2020

# **Contact Information - Community Health Module**

|                   | HKPOP Panel  |  |  |  |  |  |  |  |  |
|-------------------|--|--|--|--|--|--|--|--|--|
| Date of survey    | August 6, 3pm – August 13, 3pm   |  |  |  |  |  |  |  |  |
| Survey method     | Online survey  |  |  |  |  |  |  |  |  |
| Target population | Hong Kong residents aged 12+   |  |  |  |  |  |  |  |  |
|                   | Representative Panel   | Volunteer Panel  |  |  |  |  |  |  |  |
| Total sample size | 768  | 7,860  |  |  |  |  |  |  |  |
| Response rate     | 9.8%   | 11.7%  |  |  |  |  |  |  |  |
| Sampling error    | Sampling error of percentages at +/-4% at 95% confidence level   | Sampling error of percentages at +/-1% at 95% confidence level |  |  |  |  |  |  |  |
| Weighting method  | The figures are rim-weighted according to 1) gender-age distribution of Hong Kong population and by District Councils population figures from Census and Statistics Department; 2) Voting results of District Councils Election from Registration and Electoral Office; 3) rating distribution of Chief Executive from regular tracking surveys. |  |  |  |  |  |  |  |  |

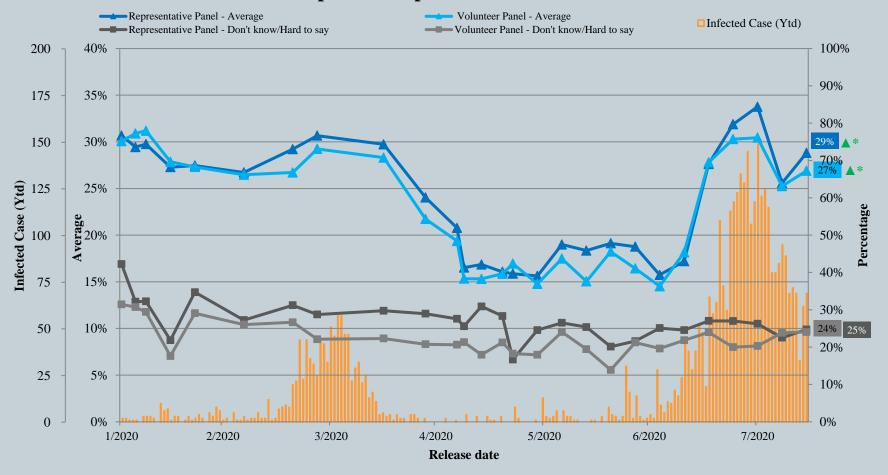
- 3
- Latest survey period: 6-13/8/2020
- Question: How likely do you think it is that you will contract novel coronavirus pneumonia over the next one month?



<sup>^</sup> Answer options included: 0-10 rating scale, others and don't know / hard to say.

4

#### Assessment of the public's expected chance of COVID-19 infection



- Latest survey period: 6-13/8/2020
- Last survey period: 30/7-6/8/2020 (Representative Panel N=861 Volunteer Panel N=8,474)

|  |           | Rep       | resentative   | Panel (N=         | 768)      | Volunteer Panel (N=7,856) |              |                   |       |  |  |  |
|--|-----------|-----------|---------------|-------------------|-----------|---------------------------|--------------|-------------------|-------|--|--|--|
| <b>Opinion Quest</b>   | Satisfied | Half-half | Dissatisfied  | Mean <sup>†</sup> | Satisfied | Half-half                 | Dissatisfied | Mean <sup>†</sup> |       |  |  |  |
| Q2 How satisfied or dissatisfied are   | Latest    | 24% 🔺*    | 15% <b>\*</b> | 60%               | 2.2       | 25%▲*                     | 9%▼*         | 66%               | 2.1 * |  |  |  |
| you with the government's performance in handling novel coronavirus pneumonia? | Last      | 18%       | 21%           | 60%               | 2.2       | 23%                       | 11%          | 66%               | 2.1   |  |  |  |

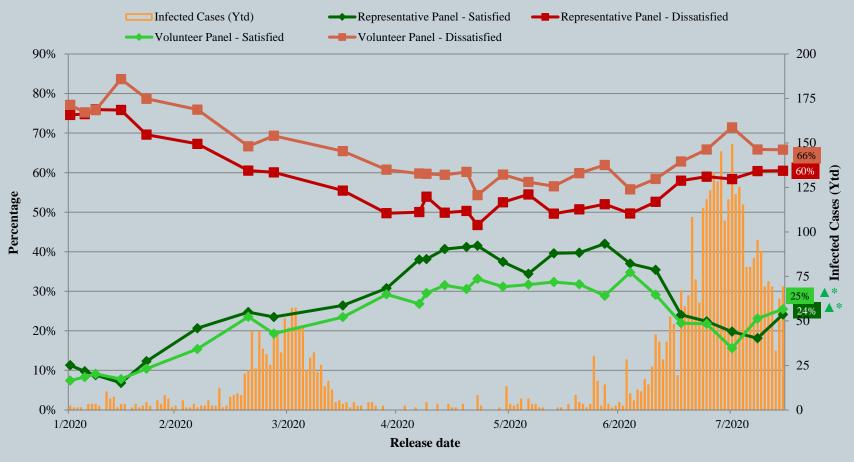
<sup>^</sup> Answer options included: very much satisfied, somewhat satisfied, half-half, somewhat dissatisfied, very much dissatisfied and don't know / hard to say Answer options included: very much satisfied, somewhat satisfied, harman, somewhat endanged;

† The mean value is calculated by quantifying all individual responses into 1, 2, 3, 4, 5 marks according to their degree of positive level, where 1 is the lowest

\* Significant change and 5 the highest, and then calculate the sample mean.



#### Appraisal of HK Government's performance in handling novel coronavirus pneumonia



#### HONG KONG PUBLIC OPINION PROGRAM

HONG KONG PUBLIC OPINION RESEARCH INSTITUTE

香港民意研究所 之 香港民意研究計劃

Community Democracy Project - Community Health Module
Post-Epidemic Normality Resumption Index (PENRI)

Latest Results
August 14, 2020

## **Contact Information - PENRI**

8

|                   | HKPOP Panel  |  |  |  |  |  |  |  |
|-------------------|--|--|--|--|--|--|--|--|
| Date of survey    | August 3, 3pm – August 13, 3pm   |  |  |  |  |  |  |  |
| Survey method     | Online survey  |  |  |  |  |  |  |  |
| Target population | Hong Kong residents aged 12+   |  |  |  |  |  |  |  |
| Total sample size | 8,760  |  |  |  |  |  |  |  |
| Response rate     | 11.6%  |  |  |  |  |  |  |  |
| Sampling error    | Sampling error of percentages at +/-1% at 95% confidence level   |  |  |  |  |  |  |  |
| Weighting method  | The figures are rim-weighted according to 1) gender-age distribution of Hong Kong population and by District Councils population figures from Census and Statistics Department; 2) Voting results of District Councils Election from Registration and Electoral Office; 3) rating distribution of Chief Executive from regular tracking surveys. |  |  |  |  |  |  |  |

# **Survey Result - PENRI**

| Date of Publication  | 29/7 | 30/7 | 31/7 | 1/8  | 2/8  | 3/8  | 4/8  | 5/8  | 6/8  | 7/8  | 8/8  | 9/8  | 10/8 | 11/8 | 12/8 | 13/8 | 14/8 |
|--|------|------|------|------|------|------|------|------|------|------|------|------|------|------|------|------|------|
| Imported Cases(Ytd)  | 8    | 5    | 4    | 3    | 1    | 1    | 0    | 5    | 3    | 4    | 8    | 2    | 9    | 2    | 1    | 1    | 4    |
| Local Infection Cases(Ytd)                                 | 98   | 113  | 145  | 118  | 124  | 114  | 80   | 75   | 82   | 91   | 81   | 67   | 63   | 67   | 32   | 61   | 65   |
| Post-Epidemic Work<br>Resumption Index (PEWRI)             | 1.9  | 1.9  | 2.0  | 2.2  | 2.2  | 2.1  | 2.1  | 6.8  | 6.9  | 6.8  | 6.6  | 6.6  | 6.6  | 6.6  | 7.1  | 6.9  | 7.0  |
| Post-Epidemic Public-Facilities<br>Re-open Index (PEPRI)   | 4.4  | 4.7  | 4.7  | 4.8  | 4.7  | 4.6  | 4.6  | 10.4 | 9.3  | 9.1  | 9.1  | 8.9  | 8.9  | 8.7  | 8.5  | 8.6  | 8.6  |
| Post-Epidemic Gathering<br>Resumption Index (PEGRI)        | 10.0 | 10.3 | 10.5 | 10.7 | 10.7 | 10.6 | 10.6 | 14.5 | 15.0 | 14.8 | 14.8 | 14.6 | 14.7 | 14.9 | 15.8 | 15.7 | 15.7 |
| Post-Epidemic Business Resumption Index (PEBRI) (catering) | 5.9  | 6.0  | 6.0  | 6.2  | 6.3  | 6.2  | 6.2  | 12.7 | 12.8 | 12.4 | 12.4 | 12.4 | 12.4 | 12.4 | 11.4 | 11.8 | 11.8 |

# **Survey Result - PENRI**

